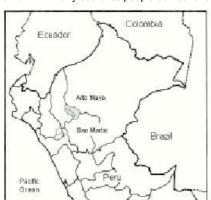
pg\_0001 Page 1 of 3

home.cd3wd.ar.cn.de.en.es.fr.id.it.ph.po.ru.sw

# EARTHQUAKE RESISTANT HOUSING

### Introduction

The fundamental need for shelter can be easily recognised: people must have protection from the elements, somewhere to grow as a family, a place to work from and a home to call their own. In many countries people do not have the resources to buy houses built by



professionals but rely on their own labour, using local materials to build their homes gradually. People make improvements and extend their houses as family requirements change and resources permit.

#### Disaster strikes

On the evening of 29 May 1990 Alto Mayo (see Figure 1) was struck by an earthquake measuring 6 on the Richter scale. The effects were felt in an area covering more than 8000 square kilometres, damage was sustained by 8000 houses with nearly 3000 irreparably damaged.





pg\_0001 Page 2 of 3

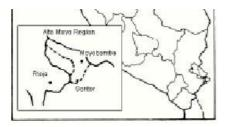


Figure 1: Map of Peru

efforts; staff who worked in the area were well known by local people. In partnership with local organisations ITDG had established working relationships and friendships that enabled them to quickly become involved in preparing a reconstruction plan.

Relief intervention was the remit of Critas Peru, a church organisation supported by an international network of organisations Stoggest the magnitude of loss felt by local temperatures. In the district capitals of Palbana and Soritor, eight out of ten houses were destroyed.

### Rebuilding communities

ITDG is an organisation focused on achieving long-term, sustainable development and does not undertake disaster relief. However, ITDG was well placed to assist in the reconstruction



Figure 2: The impact of the earthquake on a tapial house in Soritor ITDG/Megan Lloyed-Laney

concerned with humanitarian work. Given the disruption to daily lives caused by the earthquake, ITDG recognised the opportunity to create long-term benefit and was careful to



pg\_0001 Page 3 of 3

Knewledge and Information Services. The Schumacher Centre for Technology & Development
Bourton Hell, Bourton-on-Denamors, Rugby, Warwickshire 6V23 6QZ, UK
Tele44 (0)1026 634400 Fax+44 (0)1026 634400 E-mail inforery@idg.org.uk Webhtto://www.idg.org
Informadiate Technology Davidonent Group Ltd Patron HRM - The Prince of Wales, KG, KT, GCB
Company Reg. No 871664, England Reg. Charity No 247257 VAT No 2415164 22



pg\_0002 Page 1 of 3

home.cd3wd.ar.cn.de.en.es.fr.id.it.ph.po.ru.sw

Earthquake resistant housing

Intermediate Technology Development Group

consider how people could participate in rebuilding homes. Reconstruction had to continue at a pace that people could afford and at the same time meet peoples need for economic survival alongside their need for shelter. ITDG had to be certain that activities proceeded in accordance with local peoples priorities and would not be dominated by external pressures and agendas.

ITDGs intervention in the reconstruction began in the town of Soritor (see map). This settlement was chosen as the starting point for two reasons: the extent of damage sustained in the town was relatively high as was the level of community organisation. Social structures existed that enabled ITDG to consult with the local community despite the disruptive impact of the earthquake. After community meetings ITDG engineers and social scientists developed a reconstruction plan for the Alto Mayo region which was then presented to the local authorities.

# **Getting started**

The community based organisation FEDIP (el Frente de Defensa de los Intereses del Pueblo de Soritor) had evolved in the preceding years, during times of economic hardship, to negotiate prices and represent the interests of local producers: their organisational skills and knowledge proved to be critical in achieving project success. Soritor is divided into six neighbourhoods; each of these had an existing neighbourhood committee that organised collective meetings to discuss reconstruction efforts. FEDIPs experience of fighting for the interests of small-scale agricultural producers meant they were well aware of the realities of local life with a strong committee structure, they were able to seek the views of, and represent, people at district, provincial and departmental levels.

With financial support from the British Embassy and the Overseas



**Devidusmenton** of the United Kingdom (now the Department for International Development) backed up with technical documentation from university researchers and photographic evidence of houses built in Huacucho, Duval Zambrano and Hermelando Aliaga, of ITDG, set about consultation exercises with the 5000 inhabitants of Soritor.

#### Planning in partnership

During the initial six months after the earthquake, efforts focused on recording peoples

### Mara Asencia Salva Sedamano

Mara seen with her daughters Kary, Rosa and Zoryisabel, rebuilt her house on the outskirts of Moyobamba in a neighbourhood called Huacucho.



Figure 3: Maria rebuilt the family home using improved quincha ITDG/Lucky Lowe

The process of reconstruction was not an easy one for Maria but she feels she learnt a great deal from her involvement in her communitys affairs. Despite considerable pressure from her husband to rebuild their house in bricks and concrete, Maria saw the improved quincha project as a realistic opportunity to rebuild a roof over her familys heads. She sold her sewing machine to obtain the necessary capital to purchase building materials. Mara was chosen by her community to represent their views in project discussions and negotiations. Alongside a male representative she was to become involved in a series of activities which, she says, developed her skills in dealing with people and built her self-confidence

The Huacucho Neighbourhood Reconstruction Committee that Mara represented became an agricultural cooperative. Mara worked with other men and women to generate income by raising small livestock, selling agricultural produce and homemade food in the local market place. For a period she was also president of the Mothers Club. Once Mara felt she had played those particular roles in community leadership for long



pg\_0002 Page 3 of 3

	enough she	
	ঋ <b>ধাাঙ আ</b> ভ also put to use as governor at the local school	
	atteinges by her three daughters.	
	considerable	
2	CONSIDERABLE	

pg\_0003 Page 1 of 3

home.cd3wd.ar.cn.de.en.es.fr.id.it.ph.po.ru.sw

Earthquake resistant housing

Intermediate Technology Development Group

ideas, aspirations and concerns in order that these could be included in the Alto Mayo Reconstruction and Development Plan. Of equal, or perhaps greater significance was the process of drawing people together to share their opinions. This process enabled ITDG and their project partners to develop practical working relationships and organisational structures to forge links with the wider local population. The reconstruction plan was not seen as a quick-fix solution to the very apparent housing problems but as an opportunity to link post-disaster efforts directly into long-term development activities.

#### **Beneficiaries**

With such a large and immediate need for rebuilding it was crucial for ITDG to be confident that the people who would benefit from the project were those who needed it most. ITDG relied heavily on FEDIP and Critas to ensure that selection of project beneficiaries was undertaken in an objective manner and was seen to be fair. Initially the feeling locally was that everyone was a victim of the earthquake and that everyone should therefore benefit equally from incoming aid. However, it soon became apparent that some people had more resources at their disposal than others.

ITDG staff did not decide who the project beneficiaries would be, though staff were often intermediaries in complex negotiations with various parties. Neighbourhood committee members were consulted first, and were asked to write down a list of. 30 - 35 heads of households. The people on that list were subsequently classified by ITDGs Community Liaison Officer into four categories:

rich farmer e.g. 5 or more hectares of rice-growing land. employee e.g. teacher. poor farmer e.g. less than 2 hectares.

noorest e a



pg\_0003 Page 2 of 3

poor oor o.g.

This lascut \$90 ople was then passed to the local order of nuns who made final adjustments and wide who the beneficiaries should be.

One immediate problem ITDG had to tackle was the widely held belief that external interveners like ITDG and Critas would provide all the materials required; 1990 was an election year and politicians seeking election might have encouraged people to believe that new houses would be freely available. A high level of expectation existed in some peoples minds that ITDGs role was as a housing provider: they should build the houses for people and hand over keys upon completion. ITDG strongly believes that it is more useful to help people to help themselves and to assist in building technological capacity in order that people benefit in the long term, after ITDGs project is over.

#### **Building choices**

During early discussions it was not clear which building technologies would be chosen. It could be argued that earthquake resistance was the only criterion governing the technical choices to be made. However, ITDG believes that sustainable development depends upon a good deal more than predetermined technical solutions.

Using drawings, manuals, photographs and videos from pilot housing projects in other regions of Peru, project staff were able to demonstrate building technologies. A series of meetings resulted in an increasing level of understanding between project partners of their respective roles and the nature of support that was being offered; as well as linking needs and priorities to design and technology.

The technologies used to build houses cannot be viewed in isolation from their social or economic context. Although ITDG staff could see benefits in working with improved, local technologies, they were also aware that people tend to prefer materiales nobles (noble materials), such as fired brick and reinforced concrete. These modern technologies are of higher status, greater durability and longer-term financial value. However, affordable, earthquake-resistant building technologies were required for rebuilding; many of the rammed earth tapial houses failed in the earthquake but quincha (a type of wattle and daub) had shown its inherent earthquake resistance. The need for affordable, locally available, safe



pg\_0003 Page 3 of 3



pg\_0004 Page 1 of 3

home.cd3wd.ar.cn.de.en.es.fr.id.it.ph.po.ru.sw

Earthquake resistant housing

Intermediate Technology Development Group

shelter won the argument: ITDG project engineers and local men and women decided that improved quincha was a preferable and practicable technology choice.

### Olympia Guerra

Olympia Guerra became known in her neighbourhood as La Maestra The Craftswoman. She lived as a single woman in the village of Jepelacio and worked in a neighbourhood building team with four other women and four men. She felt that operating in a small group was beneficial as everyone had to do their share of the work. Olympia was taught by a skilled craftsman who was employed by ITDG to assist in the reconstruction project. With newly developed skills Olympia learnt how to build a concrete base for her own house and then went on to help others do the same.

ITDG were keen to employ Olympia as an extension agent but the strongly held belief that building is a mans job, coupled with peer pressure, is said to have made this impossible. Instead she participated in the teams own workload and played an active role in the reconstruction of her own and other neighbours houses during a programme of



Figure 4: Olympia Guerra working at



pg\_0004 Page 2 of 3

	and in the standard manner of the standard ma	ITDG/ Lucky Lowe	
--	--	------------------------	--

#### Origins of quincha and technology development

Quincha technology has been used in parts of Peru for many centuries. Traditionally, a quincha house would have a round pole frame which was set directly into the ground, infilled with smaller wooden poles and interwoven to form a matrix which is then plastered with one or more layers of earth. Since 1535, the Spanish colonisers employed quincha for building domes on top of massive earthen church walls. The 1746 earthquake, which had a devastating impact upon the city of Lima, triggered much wider use of quincha. After that earthquake, the governors of Peru decreed that any construction above ground floor level should be built of quincha. One can still find older houses in Lima with earth walls at ground floor level and a quincha structure above.

In the Alto Mayo region, a large proportion of the population have immigrated from the mountainous region of Cajamarca where massive earthen architecture predominates. The collective memory of these people did not include experience of earthquakes and their technology choices reflected their earthquake-free homelands.

An earthquake in 1970 produced renewed interest in earthquake-resistant building technologies. During the 1980s researchers at the Catholic University, the National Engineering University and the National Institute of Housing of Peru, supported by the United States Agency for International Development, investigated ways of improving upon traditional building materials and housing systems: they focused in particular on quincha technology.

The results of investigating quincha technology in a university environment were new designs with increased earthquake resistance. Research highlighted methods of improving durability and creating standardised construction units. Housing units were designed to include uniform measurements of 1.2m between structural columns which were made of square timber sections (200mm x 200mm).





pg\_0005 Page 1 of 3

home.cd3wd.ar.cn.de.en.es.fr.id.it.ph.po.ru.sw

Earthquake resistant housing

Intermediate Technology Development Group

ITDG engineers drew on this academic research when presenting the improved technology to the men and women of Soritor. Technical details were soon adapted once ITDG project engineers and technicians started work in Alto Mayo. For example, timber poles replaced the square columns as they are more readily available and do not require machinery or labour to process them from their raw state.

Improved quincha has the following characteristics over and above traditional quincha:

concrete foundations to give greater stability. wooden columns treated with tar or pitch to protect against humidity, concreted into the ground with nails embedded in the wood at the base to give extra anchorage.

bases to prevent humidity affecting the wood and the canes in the

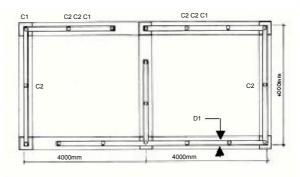


Figure 5: Plan view TDG/Duval Zambrano/J. Cuizano



pg\_0005 Page 2 of 3

Waterul jointing between columns and beams to improve structural integrity. canes woven in a vertical fashion to provide greater stability. lightweight metal sheet roofing to reduce potential danger to occupants from falling tiles. nailing of roofing material to roof-beams; tying of beams and columns with roof wires to guard against strong winds and earth movements. roof eaves of sufficient

Column

TitCoat

Figure 6: Wall construction TDG/Duval Zambrano/J. Cuizano

roof eaves of sufficient width to ensure protection of walls against heavy rains.

Improved quincha has many advantages in addition to earthquake resistance. Easy access to materials and low cost were of primary concern to ITDG and to local men and women. The local availability of timber poles, bamboo and earth means that improved quincha is more suited to a self-help building programme than many alternatives.

# Peoples participation

After the initial project phase ITDG planned to demonstrate improved quincha in a real project (seeing is sometimes believing). A community building was erected in central Soritor. It took six months to build this structure, which resulted in this technology being nicknamed delayed quincha rather than



pg\_0005 Page 3 of 3

improved quincha.



pg\_0006 Page 1 of 3

home.cd3wd.ar.cn.de.en.es.fr.id.it.ph.po.ru.sw

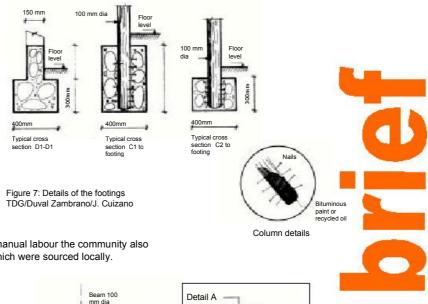
Earthquake resistant housing

Intermediate Technology Development Group

However, the slow approach was deliberate. It takes time to fully involve a diverse and numerous group of people in a construction project. A team of ten to fifteen men and women from different neighbourhoods were involved in the construction process every week. This led to greater awareness and an increased understanding of how the technology was used: many people learnt the details of construction and the skills required to successfully complete an improved

quincha building. In addition to manual labour the community also provided the bulk of materials which were sourced locally.

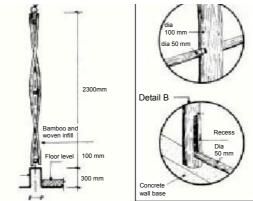
Practical experience of working with this technology during the demonstration meant



pg\_0006 Page 2 of 3

thatflan@Gmembers of the community were able to learn by doing. This resulted in new thinking and some changes: for example, the first coat of plaster put onto the woven infill panels was found to crack, so rather than allow cracks to develop naturally, the first layer of plaster was deeply scored to allow for the shrinkage upon drying and to provide a better grip for the second coat of plaster.

In the Alto Mayo region self-help construction remains the predominant method of building houses. Individual household members help each other to construct their homes and also help other households in the same community. If structures are for communal use then every household in the community assists in the building process. This has recently become less common as more people have formal jobs and are unable to devote their own time. Often craftsmen will be employed on a casual basis to complete specialist tasks and oversee the building process. ITDGs ways of



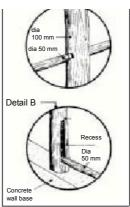


Figure 8: Cross section TDG/Duval Zambrano/J. Cuizano

## **Specifications**

Concrete pad and strip foundations:

Mix 1:10 (cement: aggregate)

+30 % large stones Concrete wall base

Mix 1: 8 (Cement: aggregate) Wood is structural quality poles

#### Render

1st coat mud: straw

Mix 100kg: 50kg

2<sup>nd</sup>coat cement: lime: sand: or sieved soil

Mix 1:1:5

or cement: gypsum: sand

Mix 1:1:5



pg\_0006 Page 3 of 3

\*ratios
are
by
volume

pg\_0007 Page 1 of 3

home.cd3wd.ar.cn.de.en.es.fr.id.it.ph.po.ru.sw

Earthquake resistant housing

Intermediate Technology Development Group

working had to reflect traditional approaches whilst taking into account the constraints of modern life.

Building the community centre introduced the improved quincha technology to those directly involved in the construction process as well as to the many observers who stopped by to watch the work progress. The opportunity to collaborate in a practical task also created understanding between project staff, local people, organisations and authorities.

## Designing a new home

Following the demonstration phase a series of activities concentrated on designing houses with people. By working with men and women in small groups, architectural and building professionals used colour coded wooden blocks to model design options and produced plans for a core housing unit. It was essential that the design remained sufficiently flexible so as to be adaptable to specific family requirements, to incomes, to materials available, to land



Figure 9: Careful jointing between columns and beams improves structural integrity ITDG/Chris Martin

features and to any unexpected factors which



pg\_0007 Page 2 of 3

may arise.

By modelling their ideas people could create their preferred house in miniature. Their design was drawn up by an architect and then adjusted once more with input from household members. These activities were undertaken within specific neighbourhoods and served to plan the subsequent work, identify materials required and engage people in the whole reconstruction process.

Building work started once materials had been gathered and transported to all the group members plots. Groups of 2025 people formed construction teams; they worked in turns on each others plots until all the houses were completed. This work usually proceeded at weekends thus allowing for family responsibilities, agricultural work and peoples jobs during the week. When people were available, work would also proceed during week days. At the beginning of the project it was assumed that people could provide materials such as



Figure 10: The Community building in Soritor during construction ITDG/Rumi Velaclliaga

aggregate, sand, timber and bamboo in addition to any salvaged materials from their damaged dwelling. If an individual member of the group had insufficient resources to contribute others would often assist. When individuals had no agricultural land from which to harvest bamboo or timber they would have to transport materials from distant forests. Transport was often a problem for people; in some cases the local authorities or other donor projects would lend their vehicles for transportation of sand from the local river bed. ITDG and Critas provided sufficient additional materials to the people in most need (galvanised iron sheeting, nails and cement) to build a 30m <sup>2</sup>housing unit.



pg\_0007 Page 3 of 3

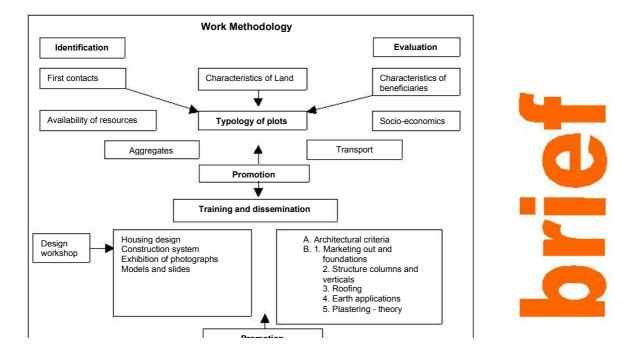


pg\_0008 Page 1 of 3

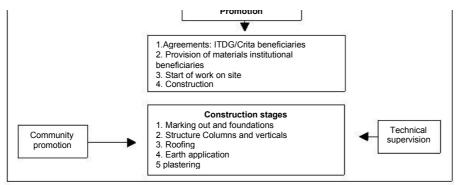
home.cd3wd.ar.cn.de.en.es.fr.id.it.ph.po.ru.sw

Earthquake resistant housing

Intermediate Technology Development Group



pg\_0008 Page 2 of 3



Despite these efforts to explain and promote this technology scepticism towards improved quincha remained it was after all an unknown technology that had little social standing (seeing is not always sufficient to be convinced of the value of new technologies, especially

when resources are very limited). A significant factor in improving the popularity and acceptance of improved quincha technology was another earthquake, in April 1991. The total toll on local housing amounted to 17,000 damaged units. The first locally built examples of improved quincha demonstrated their improved resistance to the impact of earthquakes and served to convince many





pg\_0008 Page 3 of 3

Figure 11: Improved quincha building in Jepelacio ITDG/Lucky Lowe



pg\_0009 Page 1 of 3

home.cd3wd.ar.cn.de.en.es.fr.id.it.ph.po.ru.sw

Earthquake resistant housing

Intermediate Technology Development Group

more people of the appropriate nature of this technology.

# **Project impact**

The direct intervention in reconstruction activities by ITDG and Critas ceased in March 1994 and had, by that time, resulted in 558 improved quincha houses being built in the Alto Mayo province. There are also many thousands of improved quincha houses which have been built by men and women, independently of the project. The 1993 national census estimated that quincha formed just 7% of the national housing stock but within the project area this figure rose to nearly 30%.

# Jos Louis Mego

As the projects focus moved from one neighbourhood to another and then to new towns and villages, ITDG had to develop new relations and adapt their ways of working to the changing political climate and different social organisations. ITDGs Social Promoter, Jos Louis Mego, was a critical success factor in ensuring a continuous, effective working relationship with people wherever the reconstruction work was undertaken.

Jos Louis took time to live in the communities where he worked, learning their customs and dialect, as well as their skills and knowledge. He came to appreciate the exact nature of the constraints people faced in meeting the challenge of rebuilding their homes and lives. When the evidence of ongoing friendships is clear to see, it is not surprising that Jos Louis believes the most significant factor in engaging people in project activities is to learn their way of life and get to know, respect and be welcomed into the homes of people.

Jos Louiss academic training and experience as a sanitation



pg\_0009 Page 2 of 3

**testingicial** fied canadisise people on health issues. His efforts to enhance peoples understanding of the projects aims and broader health matters, by regularly hosting a local radio programme, not only served to keep people informed but also, by ensuring his programmes were entertaining, engaged people in the project.

Working in a community liaison role is not always easy. Jos Louis often felt as though he were everyones handkerchief (shoulder to cry on!). He needed to be both creative and flexible to respond to and cope with the diversity of needs and circumstances of the numerous individuals concerned.

The accurate costing of self-build houses can be a little misleading unless people are able to put a monetary value on their own involvement; this is not often the case. However, a comparison cost of an improved quincha house and a brick house gives an indication of the relative prices of these two technologies. The estimated cost of a finished building (30m improved quincha including doors, windows, floor, ceiling, external plaster and painting (at 1996 prices) is 3,313 soles or US\$1,299. The equivalent structure made of brick would cost 13,772 soles or US\$5,400 the need to contract skilled labour is a significant proportion of this cost.

# In conclusion

ITDG was directly involved in the reconstruction of several hundred houses but there are several thousand more in the area which are made of improved quincha or a variation of it. Technology development continues. ITDGs intervention is not the only force driving technology change. Peoples needs, knowledge and technical capacity, local resources, political and personal agendas are all factors promoting change and technological development.

Innovations in quincha technology are no exception; the improved quincha housing promoted by ITDG and partners, can be seen widely in Alto Mayo but it differs in design and detailing, reflecting the materials, skills and individual priorities of the owners and builders. In practical development projects it would be easy to imagine that the end product is the main goal: the end result needs to be a comfortable, affordable and safe house. However,



2) of

pg\_0009 Page 3 of 3



pg\_0010 Page 1 of 3

home.cd3wd.ar.cn.de.en.es.fr.id.it.ph.po.ru.sw

Earthquake resistant housing

Intermediate Technology Development Group

the way in which you work towards that practical goal can have an important impact on peoples lives. ITDGs staff and partners showed the need and ability for patience, flexibility and perseverance: people and processes are complex. ITDG seeks to ensure control of the agenda remains with the community and to work in partnership, ensuring people understand the choices they are making and developing their long-term technological capacity.

# Reference and further reading

Mud Plasters and Renders Technical Brief, ITDG

Building with Bamboo: A Handbook by Jules J. A. Janssen, ITDG Publishing, 1995,

ISBN 1 85339 203 0

Los Planes de Preparacin de Emergencia, Technical Biref, ITDG Latin America

http://www.itdg.org.pe/archivos/desastres/ficha1.pdf

Terremotos en el Trpico hmedo. La gestin de los desastres del Alto Mayo,

Latin America

#### **ITDG Latin America**

Casilla Postal 18-0620

Lima 18 Peru

Tel: (+51) 1 4467324/4447055

Fax: (+51) 1 4466621

E-mail: postmaster@itdg.org.pe Website: http://www.itdg.pe

De terremotos, derrumbes e inundados . LA RED



pg\_0010 Page 2 of 3

# Red de Estudios Sociales en Prevencin de Desastres en Amrica Latina (LA RED)

http://www.desinventar.org/

Affordable, Quake-Proof Adobe Housing in Peru , IDRC International Development Research Centre http://www.idrc.org.sg/en/ev-2689-201-1-DO\_TOPIC.html

Volcanoes and earthquakes Disaster Prevention in Latin America , IDRC International

Development Research Centre http://www.idrc.org.sg/en/ev-2686-201-1-DO TOPIC.html

Estructuras Resistentes a Desastres ITDG Latin America

http://www.itdg.org.pe/archivos/desastres/estructurasresistentesadesastres001.pdf

### **IDRC** - International Development Research Centre

Lucky Lowe and produced by ITDG in 1997

P.O. Box 8500 Ottawa,

Ontario

Canada K1G 3H9 Tel: +1 613 236 6163 Fax: +1 613 567 7748

The Canadian organisation IDRC (International Development Research Centre) CRDI (Centre de recherches pour le dveloppement)

This technical brief is based on the booklet Earthquake Resistant Housing in Peru

written by



pg\_0010 Page 3 of 3

