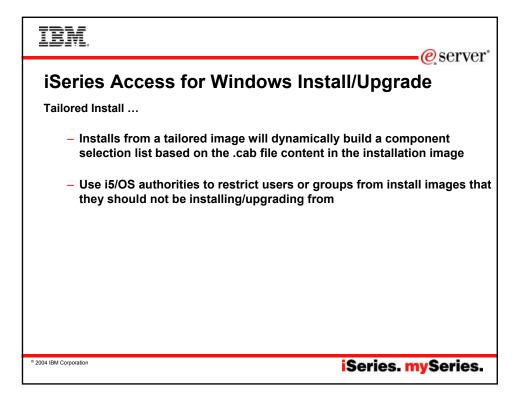


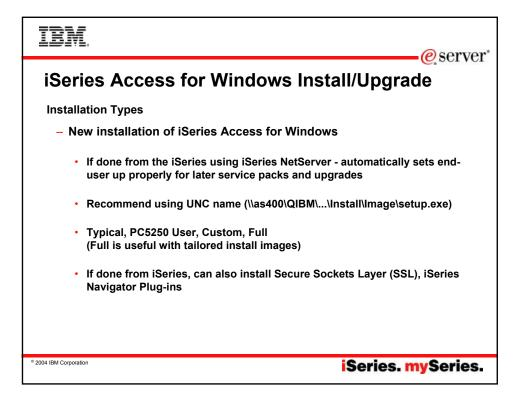


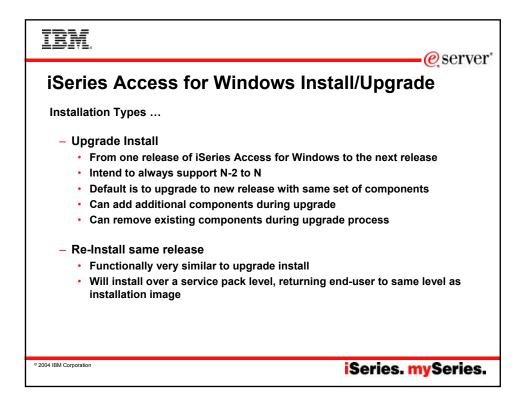
IBM. @server
iSeries Access for Windows Install/Upgrade Media Types
 iSeries licensed program 5722XE1 V5R1M0, V5R2M0, V5R3M0
 Install image placed in \QIBM\ProdData\CA400\Express\Install\Image (or \QIBM\ProdData\Access\Windows\Install\Image in V5R2 via symbolic link)
 Installable via IBM iSeries Support for Windows Network Neighborhood (iSeries NetServer)
Useful for automatic upgrade and maintenance of a network of clients
[•] 2004 IBM Corporation iSeries. mySeries.


IBM. @server*
iSeries Access for Windows Install/Upgrade Tailored Install – Limit components available for end-users to install
- Tailored Install GUI - looks like Custom Install
 cwbinimg.bat from original installation image Creates a tailored image based on a subset of the original image into the specified target directory
Omit components that you do not want in your tailored image
 Component prerequisites and dependencies are enforced to ensure that a valid installable image is created
• 2004 IBM Corporation iSeries. mySeries.

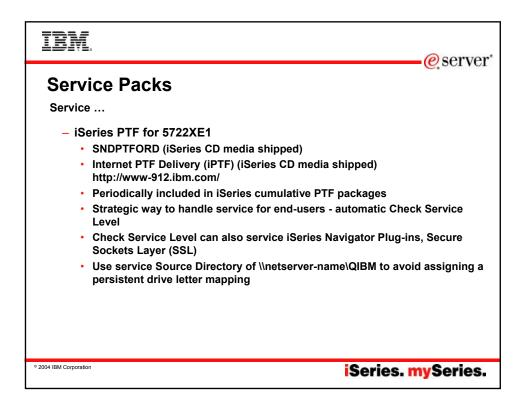




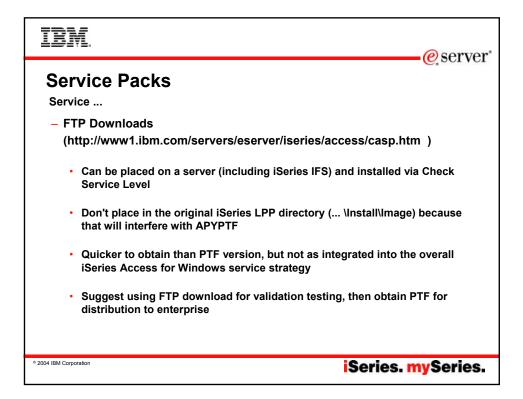








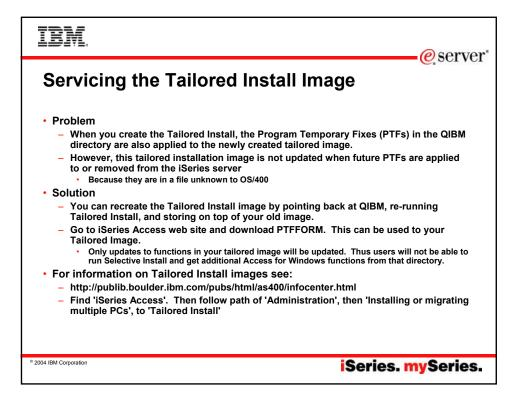


	o corvor
Service	<mark>@</mark> server⁺
© 2004 IBM Corporation Series. my	Series.

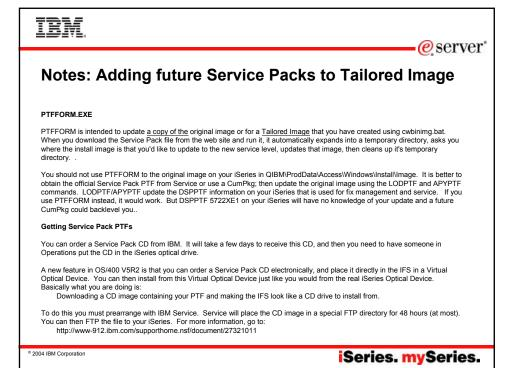





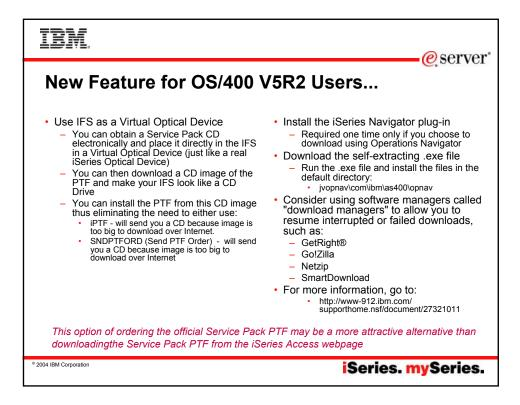





IBM.	erver"			
Use PTFFORM to add new Service Pack to Tailored				
	//tp.software.abm.com/as400/products/clientaccess/win32/v5r2m0/servicepack/si08894/tailore = Microsoft Internet Explor fdt Vew Favorites Tools Help			
	ເ··→·Gu @ Stearch B_Folders @ Bit Bit X ພາ III-			
PTFFORM only	Customin 3 daters f ftp://ftp.software.km.com/as400/products/clentaccess/wir02/v5r2m0/servicepack/s00094/talored/			
puts in fixes				
for code that is	software.ibm.com/as400/products/clientaccess/win32/v5r2m0/servicepack/si08894/ - Microsoft Internet			
contained in	View Favorites Tools Help			
image	⇔ • أت ا @ Search كَ Folders الله الله الله الله الله الله الله الل			
 	subornps Bloret Downloads.txt READMESP, SID8894.EXE • To see service packs for every release, refer to <u>Cancher Pack History for All Releases</u> . • For problems downloading a service pack (click here: Operations Concile users: Known problems with Operations Concile and Windows Spoel Service Pack do Concel users: Known problems with Operations Concele and Windows Spoel Service Pack do Concele users: Known problems with Operations Concele and Windows Spoel Service Pack do Concele users: Known problems with Operations Concele and Windows Spoel Service Pack do Concele users: Known problems with Operations Concele and Windows Spoel Service Pack do Concele users: Known problems with Operations Concele and Windows Spoel Service Pack do Conceles users: Known problems with Operations Concele and Windows Spoel Service Pack do Conceles users: Known problems with Operations Concele and Windows Spoel Service Pack do Conceles users: Known problems with Operations Conceles and Windows Spoel Service Pack do Service Pack VSR2MO Slobesdd Refer to Benore: Notes VSR2MO Slobesdd Refer to Benore: Notes			
	www.iom.com/eserver/isenes/access			
© 2004 IBM Corporation	iSeries. mySeries.			

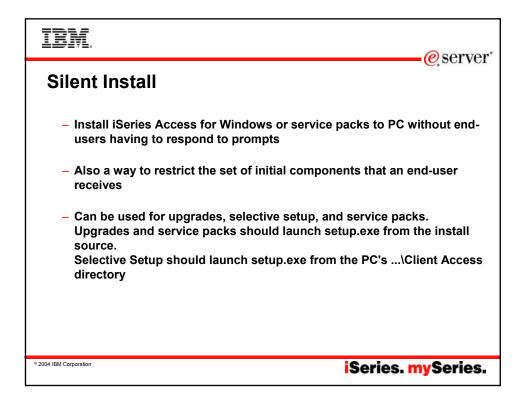


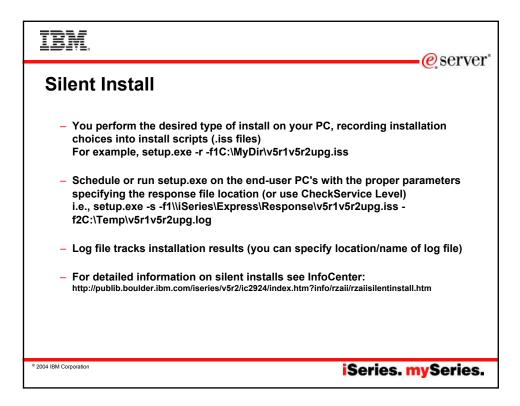




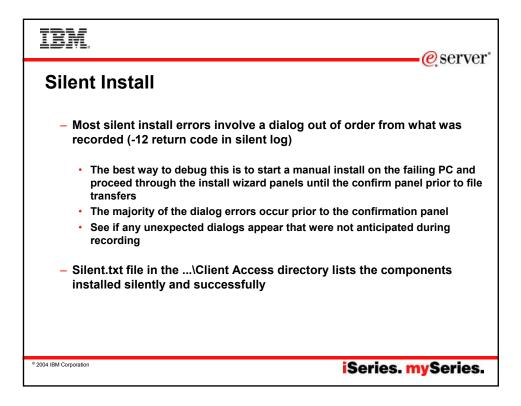


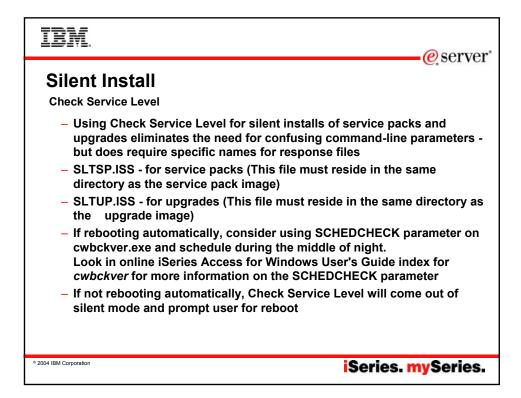
IBM.	e server
Silent Insta	ll
© 2004 IBM Corporation	iSeries. mySeries.



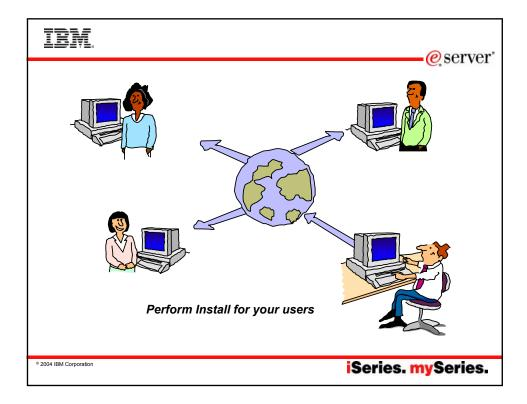


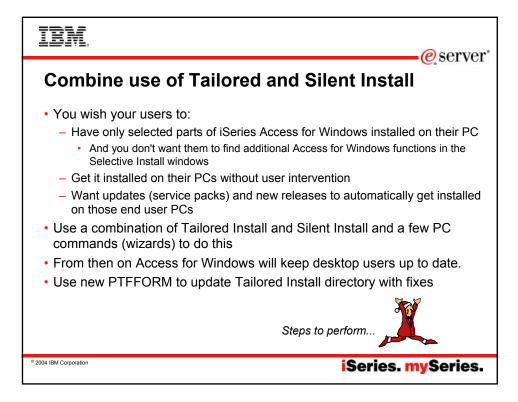
IBM. @server*
Silent Install
 Silent Install indicator Appears in task tray on end-user's PC during silent install Silent install failure leaves indicator active, double-clicking indicator shows failure point
Geries Access for Windows Silent Install S105853 □ ▼
iSeries Navigator Base Support: Copying files
Silent Install 46% Complete
• 2004 IBM Corporation iSeries. mySeries.






IBM.	eserver*
Silent Install	
Client Access Properties	
° 2004 IBM Corporation	. mySeries.

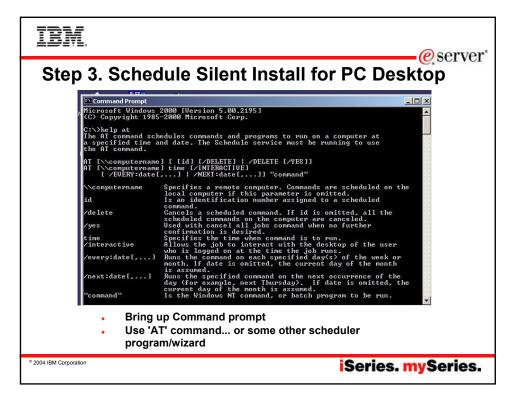







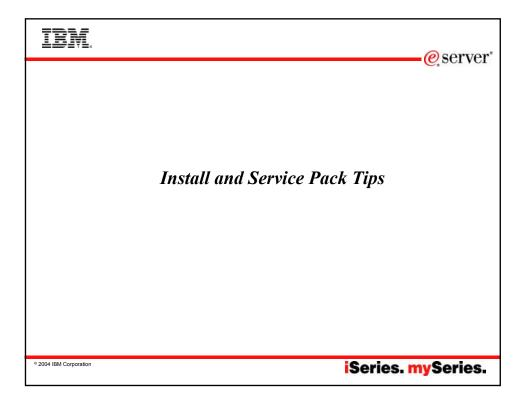


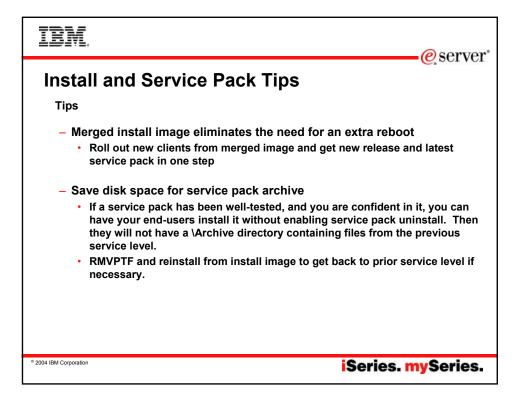


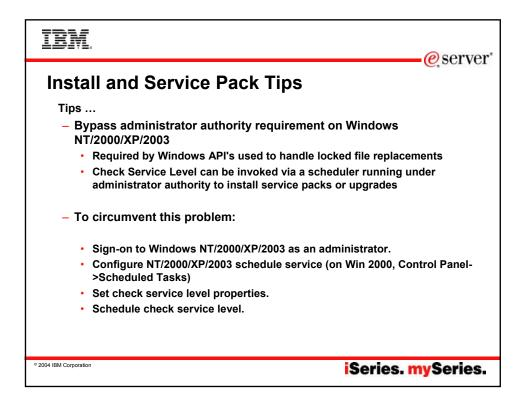


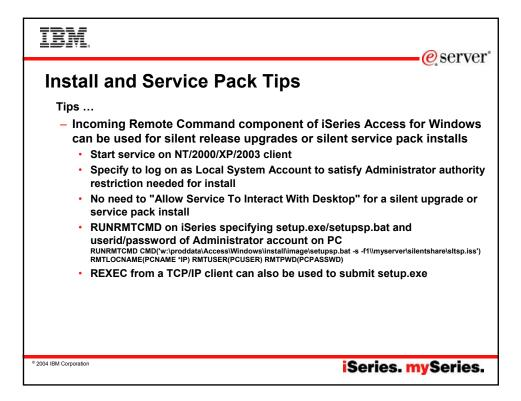
IBM.	@server*
STEP Command Prompt Microsoft Windows 20 (C) Copyright 1985-2	O Server* nued) Add this to 'AT' under the Command
Schedule the Silent Install for end user's desktop	<pre>Microsoft Windows 2000 [Uersion 5.00.2195] (C) Copyright 1985-2000 Microsoft Gorp. C:>>>>>>>>>>>>>>>>>>>>>>>>>>>>>>>>>>>></pre>
© 2004 IBM Corporation	iSeries. mySeries.

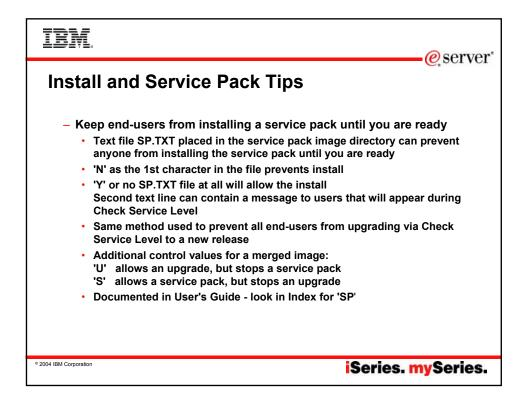




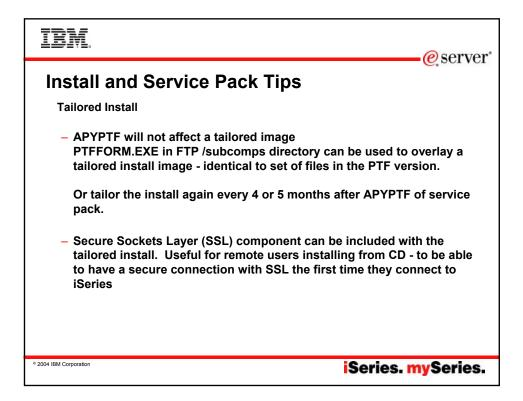





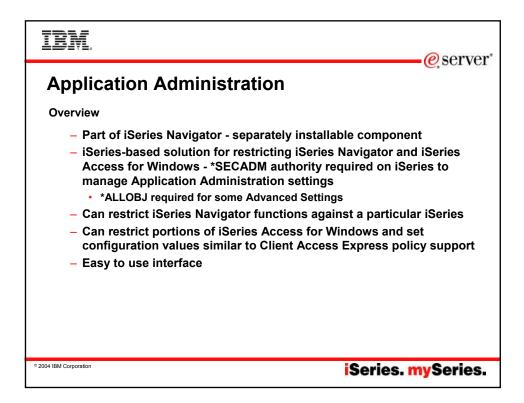


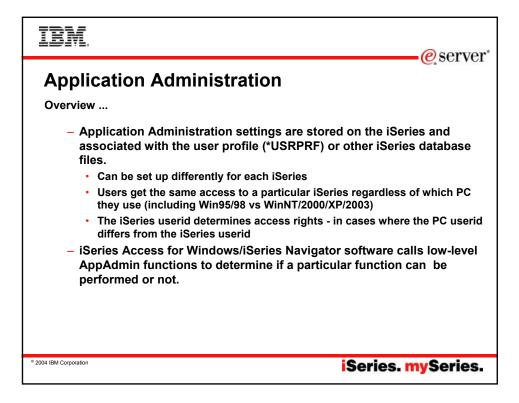


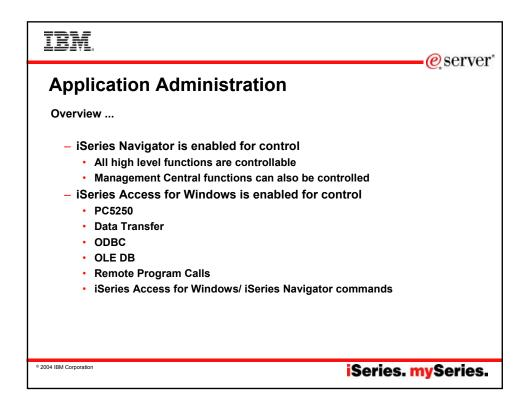
IBM		eserver*
Install	and Service Pack Tips	
have a	s Netserver Guest user profile - for users that normally access to this iSeries - but that you would like to have in the packs	
	Fibre NetServer Advanced Next Stat - Commondenver ? X IBM Series Support for Windows Network Neighborhood Images Images Images Coded character set ID: 0 - Use Series NetServer CCSID Browse Ide time-out for inactive sessions 6000 seconds Image: Disconnect sessions: 6000 seconds Image: Disconnect dessions: 6000 seconds	
© 2004 IBM Corporation	iSeries. m	ySeries.

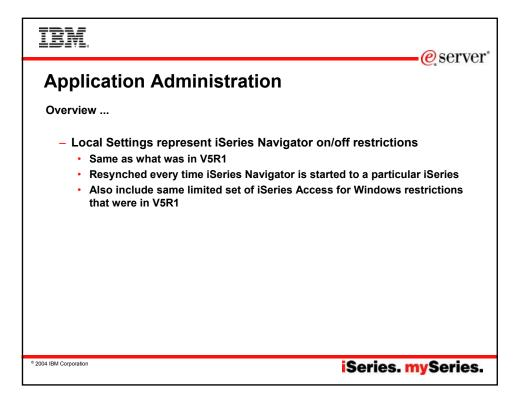


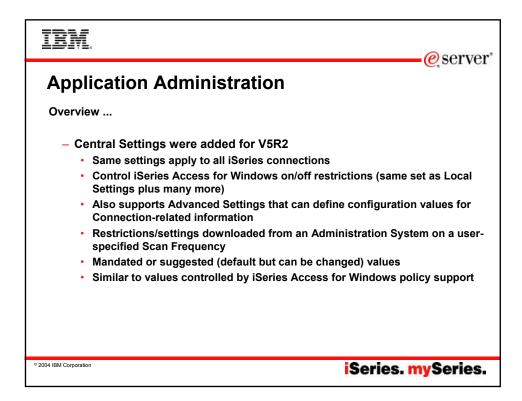


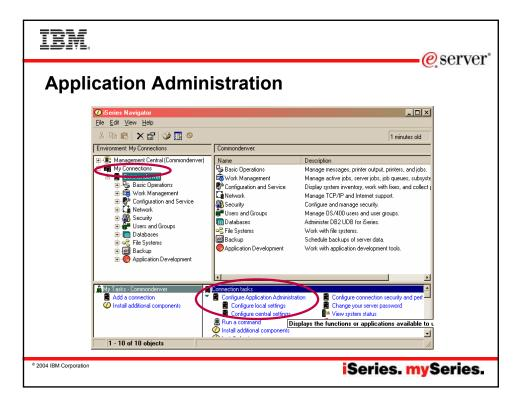





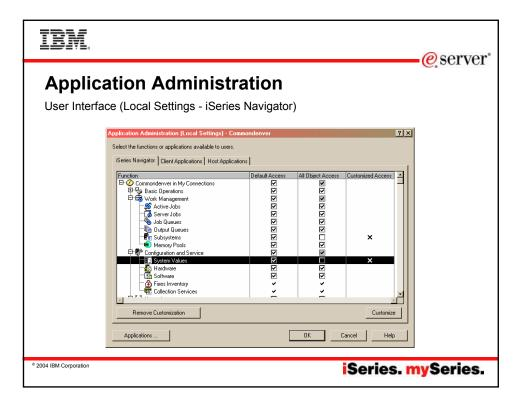




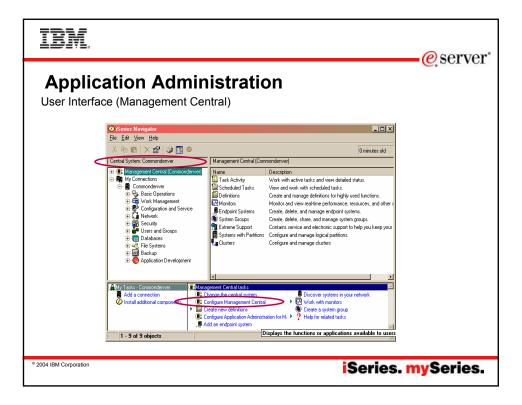






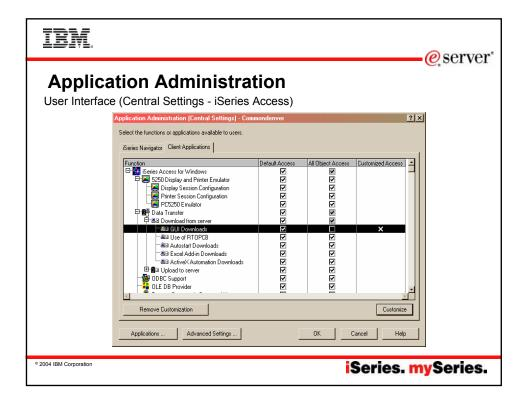


IBM.		-@server	
Application Administration User Interface (Local Settings - iSeries Navigator)			
	Customize Access (Local Settings) - Commondenver ? × Function: Product: Function description: System Values Commondenver in My Connections Provides support to work with system values. Access: Users with all object system privilege Customized access for users and groups Users and groups: B: All Users B: All Users B: All Users Not in a Group Remove C- Remove C- Remove Customization DK Cancel		
© 2004 IBM Corporation	iSeries. r	nySeries.	




IBM					-@server
Application Administration User Interface (Management Central)					
	Application Administration - Commondenver			?×	
	Select the functions or applications available to users.				
	iSeries Navigator			1	
	Function	Default Access	All Object Access	Customized Access	
	Minventory			×	
	- 🖳 Commands	N N		×	
	Packages and Products			×	
	System Values	হারহারের		×	
	Monitors	N		×	
	Extreme Support			1	
				~	
	4				
	Remove Customization			Customize	
	Applications		ок 1 с	Cancel Help	
		_			
© 2004 IBM Corporation				Series.	nySeries.
					and states of the states of th

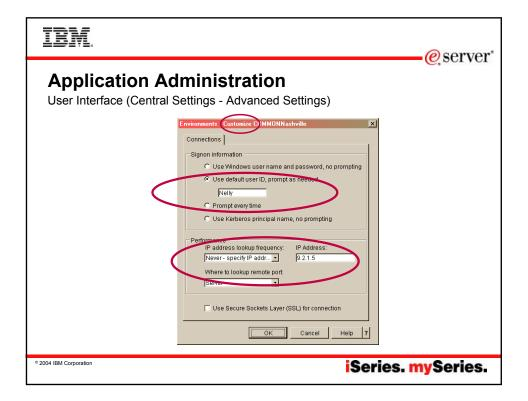





IBM.	eserver*
Application Administration	
User Interface (Central Settings - iSeries Access)	
Policy Restriction	
CWBAD1003 - iSeries Navigator Application Administration settings prevent Data Transfer (GUI Downloading) from running or completing. To change this restriction, see your administrator.	
OK Details History Log	
* 2004 IBM Corporation iSeries	. mySeries.

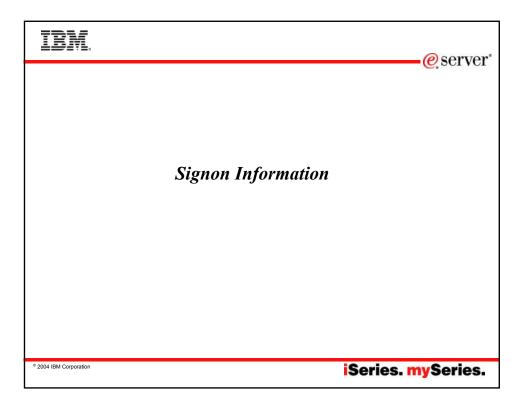
IBM.		erver*		
Application Administration User Interface (Central Settings - Advanced Settings) Application Administration [Central Settings] - Advanced - Commondenver				
	Add Remove Connections Passwords Language Service Environments Signed Signed Information Information Information Information Image: Service Signed Information Information Information Information Image: Service Signed Information Information Information Information Image: Service Signed Use Windows user name and password, no prompting Information Information Image: Service Image: Service Image: Service Image: Service Image: Service Image: Service Image: Service Image: Service Image: Service Image: Service Image: Service Image: Service Image: Service Image: Service Image: Service Image: Service Image: Service Image: Service Image: Service Image: Service Image: Service Image: Add Remove Image: Service Image: Service Image: Service Image: Service Image: Service Image: Service Image: Service Image: Service Image: Service Image: Service Image: Service Image:			
© 2004 IBM Corporation	iSeries.	mySeries.		

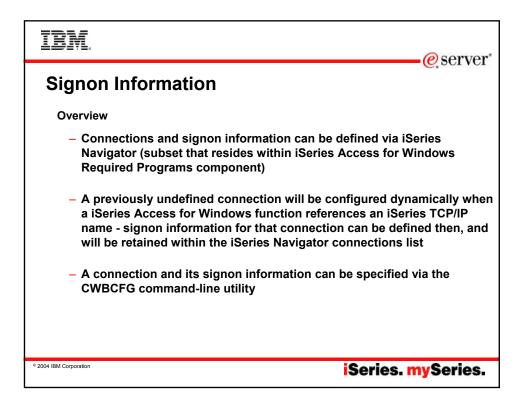


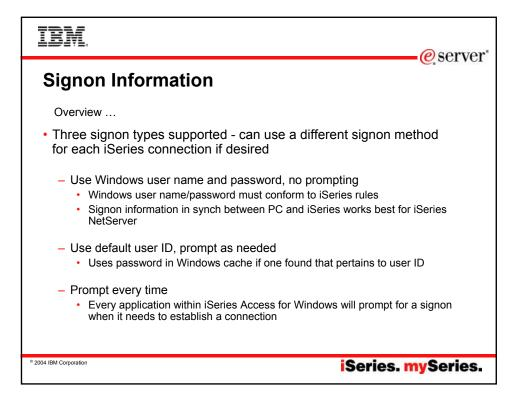


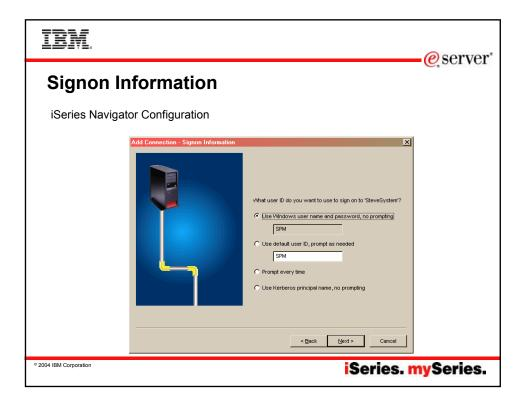


IBM. @server			
Set Installation Image Administration System			
 The Set Installation Image Administration System dialog allows an administrator to change an iSeries Access for Windows installation image so that it contains an initial administration system. All clients that install using the updated installation image will use the system specified on this dialog as their initial administration system. Click Browse to display a list of possible installation image locations. 			
 Note: The systems available to select are systems that are currently in your active environment. If you want to treat a system as an administration system, but that system is not available from the list, you will need to add that system to your active environment. 			
 To add a system to your active environment from the iSeries Navigator menu bar, follow these steps: 			
 Select File>Connection to Servers>Environments. 			
 From the Environments dialog, select your active environment from the Environments list and click Add server. 			
 Follow the Add Connection wizard to add a system to your active environment. 			
* 2004 IBM Corporation iSeries. mySeries.			

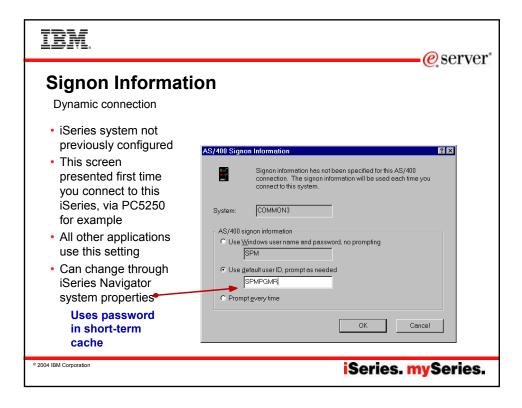









IBM		-@server
Signon Informat	ation	
	Steverystem Properties	
© 2004 IBM Corporation	iSeries. r	nySeries.





IBM	@corvor
Signon Information Application Administration	eserver*
Common3 Properties General Connection Licenses Restart Plug-ins AS/400 signon information C Use Vindows user name and passward, no prompting Som C Use Vindows user name and passward, no prompting Som C Use Vindows user name and passward, no prompting Som C Promptovary inte C Promptovary inte C Security	
Image: Secure Sockets Layer (SSL) Performance IP address lookup frequency. Aways Where to lookup remote port. Server Note: These values are used as defaults by other applications connecting	· · ·
	ries. mySeries.

