

Session: 14C/15C

Get to the Web Fast with System i Access for Web

Carole A Miner IBM Rochester Client Integration Development cminer@us.ibm.com

© Copyright IBM Corporation, 2007. All Rights Reserved. This publication may refer to products that are not currently available in your country. IBM makes no commitment to make available any products referred to herein.





Abstract

If you are looking for a extremely simple and highly functional way to work with System i resources, then System i Access for Web is the best option!

Users simply start up their favorite browser and point-and-click their way through easy-to-use GUIs and wizards. This session shows how users can run host applications, work with the database, printers, and the IFS. Network administration is a breeze as nothing is installed or configured on the PC, and control is at the server. You will see how to:

- Run host applications (5250 emulation), upload and download database information, and use the iSeries as a file and print server
- Convert spooled printer output to PDF and either print it or email it
- Work with printers, jobs, run commands, send messages -- all through easy-to-use GUIs designed around the browser interface
- How an administrator can set up different views ('window') of the iSeries for different groups of users.
- Learn about the new features in the V5R4 version of System i Access for Web.



Requirements?

Would you like to see some other features in System i Access for Web?

Please submit requests for enhancements via the FITS system.

The url is:

http://www.ibm.com/eserver/iseries/access/ And click on link "Request for Design Change"

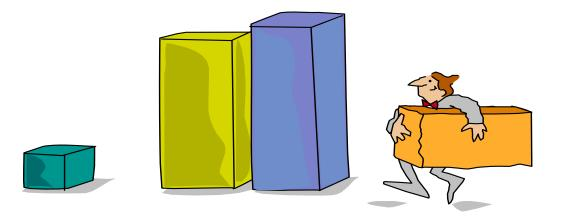


This really helps development get new functions into the planning process

Simplify your IT.



Packaging and Ordering





-		= =
	_	
	_	= 7 =

iSeries Access Family Packaging

V5R4	V5R3	V5R2
5722-XW1	5722-XW1	5722-XW1
iSeries Access Family	iSeries Access Family	iSeries Access Family
 iSeries Access for	 iSeries Access for	 iSeries Access for Windows,
Windows, 5722-XE1, V5R4	Windows, 5722-XE1, V5R3	5722-XE1, V5R2
 iSeries Access for Web,	 iSeries Access for Web,	 iSeries Access for Web,
5722-XH2, V5R4	5722-XH2, V5R3	5722-XH2, V5R2
• iSeries Access for Linux,	 iSeries Access for Linux,	 iSeries Access for Linux,
5722-XL1	5722-XL1, V1.10	5722-XL1, V1.0
• iSeries Access for Wireless,	 iSeries Access for Wireless,	 iSeries Access for Wireless,
5722-XP1, V5R4	5722-XP1, V5R3	5722-XP1, V5R2
	 HATS Limited Edition V5.0, 5724-F97-01 	 HATS Limited Edition V4.0- 5724-D34-01
		 WebSphere Host Publisher, 5724-B81, V4.0, 5724-B81, V4.01
	V5R3 customers not wanting to upgrade to i5/OS V5R4 but want the new V5R4 iSeries Access Family clients can order no-charge Feature No. 2648 of Product No. 5722-XW1	V5R2 customers not wanting to upgrade to i5/OS V5R3 but- want the new V5R3 iSeries Access Family clients can order- no-charge Feature No. 2647 of Product No. 5722-XW1

V5R2 End of Support (EOS) is 4/30/2007





iSeries Access and System i Express

 Each i5/OS user on System i is entitled to use any client in the iSeries Access Family at no additional charge

• With iSeries Access, users can:

- Access traditional i5/OS applications using the 5250 emulation function
- Query and retrieve DB2 information through easy-to-use GUIs
- Upload spreadsheet information into DB2
- Use i5/OS as a file server
- Access i5/OS printer output, convert it to .PDF, and print it on PC printers
- iSeries Access Family (5722-XW1) unlimited user feature included with 515 and 525 systems



Just announced in April 2007



Table of Contents

What is Access for Web?

Getting Started

• Ways to roll out to end users



Control Access to functions



_	-	
	_	
_		
_		

What is System i Access for Web?

End users can leverage business information, applications, and resources across an enterprise by extending the iSeries resources to the client desktop through a web browser

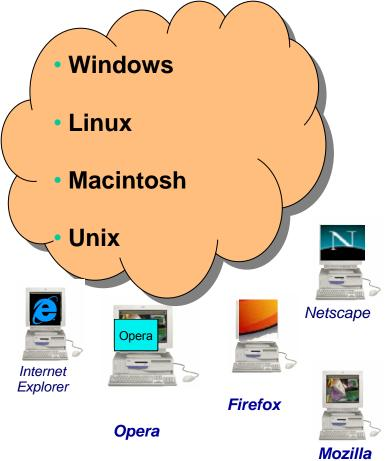
Provides access to System i through

a browser

- 5250 access
- Access to database, integrated file system, printers, output queues, jobs
- Can run batch commands and send/receive messages

It has the following advantages:

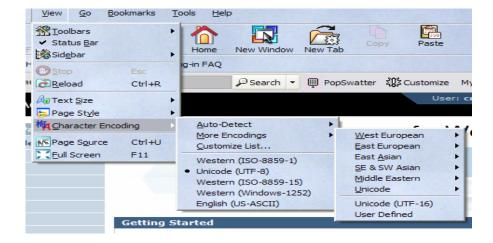
- Is server based
- Requires only a browser on the client, no configuration required at desktop, no applets installed on desktop
- Uses industry standard protocols -HTTP, HTTPS and HTML

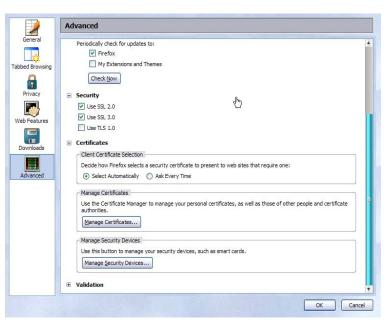


_	

Fully Integrated with your Browser

- Use any code page available in your browser
 - System i Access for Web, V5R4, translated into 38 NLVs (including DBCS
 - New Japanese Feature 2930 in V5R4
 - See screens in preferred language
- Use any keyboard setting available in Windows
- Font Size
- Set up your SSL through your browser









Functions you can perform with System i Access for Web 5722-XH2, V5R4

Print

- Printer output
- PDF Printer output
- Printers
- PDF Printers
- Internet Printers
- Internet Printer Shares
- Printer shares
- Output Queues

5250

- Active Sessions
- Start 5250 Session
- Configured Sessions
- Bypass Sign-on

Files

- Browse Files
- Browse File Shares
- File Shares

Messages

- Display Messages
- Send Messages
- Sametime
- Operator Messages
- Message Queue

Database

- Tables
- My Request
- Run SQL

- Open Office Formats

- Copy Data to Table
- Import Requests
 - iSeries Access for Windows
 - Query Manager
 - Query/400
- Extract Server Data

Download

© 2007 IBM Corporation

My Personal Folder

Jobs

- User Jobs
- Server Jobs

Customize

- Preferences
- Policies
- Settings
- Transfer configuration

Commands

- Run commands
- My commands
- Search

Other

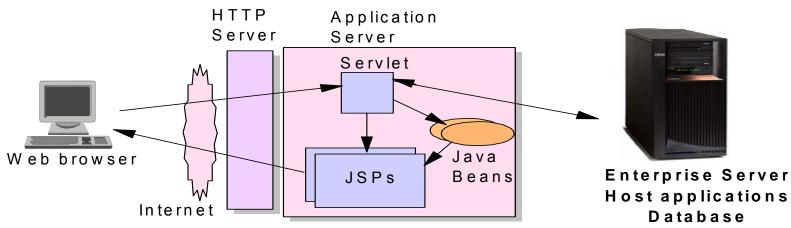
 Bookmarks, Change Password, Connection Pool, Status, Trace, About

Simplify your IT.



Getting Started

Before you start with Access for Web you must get your web application server running



Tier 1







Supported Web Application Servers

iSeries Access for Web servlet code can be used with any of the following web application servers:

- Integrated web application server announced October 10, 2006
- WebSphere® Application Server V6.1 and V6.0 – Express for i5/OS
- WebSphere Application Server V6.1 and 6.0 Base and Network Deployment
- WebSphere Application Server V5.1 -Express for iSeries
- WebSphere Application Server V5.0 -Express
- WebSphere Application Server V5.1 and 5.0 Base and Network Deployment Editions

iSeries Access for Web portlet code can be used with any of the following portal servers.

- IBM Workplace Services Express V2.6 (V5R4 iSeries Access for Web)
- IBM Workplace Services Express V2.5
- WebSphere Portal for Multiplatforms V6.0
- WebSphere Portal for Multiplatforms V5.1.0.1
- WebSphere Portal Express for Multiplatforms V5.0.2
- WebSphere Portal Express Plus for Multiplatforms V5.0

ASF Tomcat



October 10 Announcement: "System i Web Enablement Made Easy"

Two pieces relate to iSeries Access for Web:

- iSeries Access for Web supports the use of a Web application server integrated with i5/OS.
 - Configure iSeries Access for Web without having to install or configure a Web Application server
- Web Enablement for i5/OS: Express Runtime Environment
 - Auto configure of Web servers, components, applications using WAS Express V6.0
 - iSeries Access for Web is part of the environment

PTFs required:

- ISeries Access for Web: PTF SI25122
- HTTP Server: Group PTF SI99114 (Level 6)
- Refer to: <u>http://www.ibm.com/eserver/iseries/access/web/servicepacks.html</u>

What's New



http://www-03.ibm.com/servers/eserver/iseries/software/ websphere/wsappserver/

Servers > Midrange servers > Software >

WebSphere Application Server

for iSeries

About WebSphere		
Ordering	Features	Need directions?
Documentation	WebSphere Application Server Version 6.0 for OS/400 is now available. To	Carico
FAQs	find out more about the new version or any other of the supported versions -	iSeries
Business Solutions	please click on the links below:	
Samples	Version 6.0	→ iSeries Developer
PTFs	→ IBM WebSphere Application Server V6.0 for OS/400 → IBM WebSphere Application Server for Developers V6.0 for OS/400	roadmap
Performance	→ IBM WebSphere Application Server Network Deployment V6.0 for OS/400	An Independent Analysis of the iSeries
Coexistence	→ IBM WebSphere Application Server - Express V6.0 for OS/400	Developer
Migration	Version 5.1	Roadmap (449KB)
Forum	→ IBM WebSphere Application Server V5.1 for iSeries	The Business Benefits of iSeries Application
Newsletter	→ IBM WebSphere Application Server for Developers V5.1 for iSeries → IBM WebSphere Application Server Network Deployment V5.1 for iSeries	Modernization (183KB)
Related Resources	→ IBM WebSphere Application Server - Express for iSeries V5.1	🕞 Get Adobe® Reader®
	Version 5.0	
	→ IBM WebSphere Application Server V5.0 for iSeries	Emerging Technology
	 → IBM WebSphere Application Server Network Deployment V5.0 for iSeries → IBM WebSphere Application Server - Express for iSeries V5.0 	→ Dynamic web site development for the non-technical

Version 4.0

- → Advanced Edition
- → Advanced Single Server Edition

What's new

Please see the What's new page for more information on these new items.

The WebSphere Application Server and WebSphere Application

Simplify your IT.

business user.

Pilot Pricing Program → IBM Software Pilot

Pricing Program for IBM eServer i5 520

→ Presentation overview

Systems



Is your AS/400, iSeries, or System i ready?

Under 512Mb Under 300 CPW

Bxx, Cxx, Dxx, Exx, Fxx
S10, S01, Pxx
S20 / #2161, #2163
100, 150
170 /
#2159,#2160,#2164,#2289,#2290,#2291,#2292 #2407,
#2408,#2409
200, 20S, 250
270 / #2422,#2423, #2424,#2248,#2452,#2454

3xx, 4xx 500, 510, 50S 53S / #2154 530 / # 2150, # 2151 600 620 / #2175,#2179,#2180,#2181 720 / #2061 820 / #2425,#2426,#2457,#2456



S30 / #2257 S20 / #2170,#2165 170 / #2176,#2183,#2383,#2384,#2385,#2386 270 / #2250,#2431 53S / #2155 530 / #2150,#2151 600 / All 620 / #2175,#2179,#2180,#2181 720 / #2161 820 / #2425,#2426,#2456,#2457

WAS Express with few concurrent users

Over 1GB And 500 CPW SB1,SB2,SB3,S20(1),S30(1),S40,170 / #2388 270 / #2252,#2253,#2432,#2434 53S / #2156,#2157 530 / #2153,#2162 730,740,800 / #2464 810,825,870,890,i5 520,i5 550,i5 570,i5 595 / All

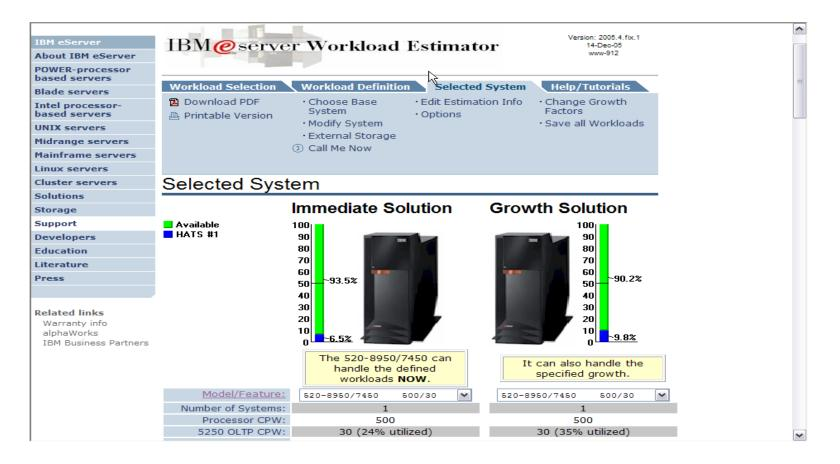
Complex web applications with many concurrent users

Simplify your IT.



Performance Considerations...

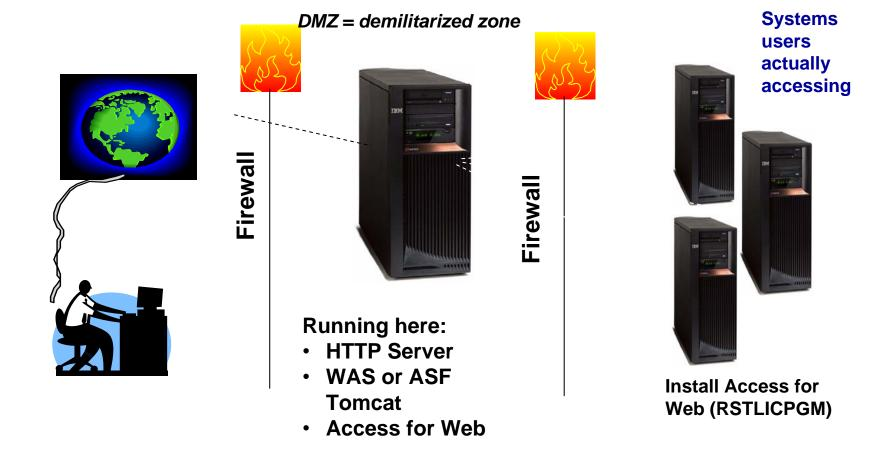
Use the IBM eServer Workload Estimator at http://www-912.ibm.com/wle/EstimatorServlet







Setting up your web application server



Only need to set up 1 web application server





Port Requirements Comparison

iSeries Access for Windows (5722-XE1)*

- Port 449 for Port Mapper
- Port 8476 (9476) for Sign-on
- Port 8470 (9470) for Central
- Port 8472 (9472) for Data Queues
- Port 8471 (9471) for Database
- Port 8475 (9475) for Remote Commands
- Port 8473 (9493) for Print
- Port 2001 (2010) for Web Admin
- Port 446 (448) for DDM
- Port 23 (992) for Telnet
- Port 137, 138 for NetServer
- Port 389 (636) for LDAP
- Port 5555 (5566) for Mgmt Central
- Port 53 if using DNS Server

iSeries Access for Web (5722-XH2)

- Port 80 (or any other port) for HTTP Server
- Port 443 (or any other port) for HTTPS Server

*See Information APAR II12227 for detailed information



Get Access for Web running

- Print a copy of the Access for Web Install & Users Guide
 - Downloadable from web at http://www.ibm.com/eserver/iseries/access/web
- Install iSeries Access for Web from your i5/OS stacked media.
 RSTLICPGM Install Access for Web, 5722-XH2, into QIBM directory
- Configure and start Access for Web.
 - CFGACCWEB2 Configure the iSeries Access for Web application server
 - STRACCWEB2 Start the iSeries Access for Web application server.
- Set some policies to enable or limit access to various functions of Access for Web



Access for Web Documentation on the Web...

Related links • iSeries Access Home • HATS Limited Edition • Host Publisher • WebSphere, on iSeries • iSerie Center • Feedback	V5R3			
	V5R3 iSeries Access for Web is supported on V5R2 OS/400 and V5R3 i5/OS.			
	V5R3 iSeries Access for Web - Installation and Usage Refer to the <u>iSeries Information Center</u> . Navigate to Connecting to iSeries → Choose your connection → iSeries Access → iSeries Access for Web	English or select a language at the iSeries Information Center home page		
	New! V5R3 iSeries Access for Web with Workplace Services Express V2.5 - Setup/Configuration Example	PDF		
	New! V5R3 iSeries Access for Web with IBM WebSphere Portal Enable for Multiplatforms V5.1 - Setup/Configuration Example	PDF		
	V5R3 iSeries Access for Web with WebSphere Application Server (WAS) for iSeries V6.0 (Express and Base Editions) - Setup/Configuration Example	PDF		
	Configuring the use of authenticated WebSphere credential for Single Sign-On (SSO) with V5R3 iSeries Access for Web portlets and WebSphere Portal Express for iSeries V5.0	HTML PDE		
	V5R3 iSeries Access for Web with WebSphere Portal - Express for iSeries V5.0 - Setup/Configuration Example	PDF		
	V5R3 iSeries Access for Web with WAS - Express for iSeries V5.1 - Setup/Configuration Example	PDF		
	V5R3 iSeries Access for Web with WAS - Express for iSeries V5.0 - Setup/Configuration Example	PDF		
	V5R3 iSeries Access for Web with WAS V5.1 for iSeries (Base and Network Deployment Editions) - Setup/Configuration Example	PDF		
	V5R3 iSeries Access for Web with WAS V5.0 for iSeries (Base and Network Deployment Editions) - Setup/Configuration Example	PDF		
	V5R3 iSeries Access for Web with Apache Software Foundation (ASF) Tomcat - Setup/Configuration Example	PDF		
	URL Interfaces to iSeries Access for Web	PDF		

http://www.ibm.com/eserver/iseries/access/web/doc.html



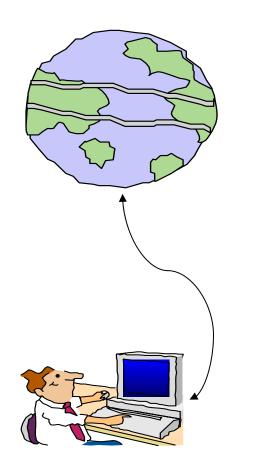


4 CL Commands in Access for Web

- Configure Command example when using WebSphere Application Server V5.1 - Express for iSeries
 - CFGACCWEB2 -appsvrtype *WAS51EXP -wasinst iwa51exp -appsvr iwa51exp
- Start Command example when using WebSphere Application Server V5.1 - Express for iSeries
 - STRACCWEB2 APPSVRTYPE(*WAS51EXP) WASINST(MYINST) APPSVR(*DEFAULT)
- End Command example when using WebSphere Application Server V5.1 for iSeries
 - ENDACCWEB2 APPSVRTYPE(*WAS51) WASINST(DEPTXYZ) APPSVR(*DEFAULT)
 - Sometimes you may need to end Access for Web so you can make changes, then start it again.
- Remove Command
 - The Remove iSeries Access for Web (RMVACCWEB2) command is used to remove the iSeries Access for Web configuration from a web application servers

_		
_	_	

Users can now Connect!



- Open browser
- Key in iSeries url
- Prompted for i5/OS user id and password

	Google	Personalized Home Sign in
Promp	t 🕅	
	Enter username and password for "SeriesD.DFW.IBM.COM" at http://iseriesd.dfw.ibm.com User Name: wuser Password: ******** Use Password Manager to remember this password. OK Cancel	

Simplify your IT.

Different Ways to Roll Out Access for Web

- Use 'out of the box'
 - Set some policies to limit what functions are accessible to your users, and give them the url address to Access for Web
- Use 'out of the box', but set up predefined functions
 - You can set up preconfigured 5250 sessions that users (or groups of users) can run, can create predefined database requests for users to run, set up commands users can run, etc.
- Create your own 'window' to your system through Access for Web
 - Add company banners to screens, set up 'click and link' tasks that users can perform, set up macros to simplify user access.
- Use Access for Web with the IBM WebSphere Portal solution
 - A single unified workspace in which your employees, trading partners, and customers can easily find and use the applications and information that they need



IBM System i5

© 2007 IBM Corporation

Simplify your IT.





Different Ways to Roll Out iSeries Access for Web

- Use 'out of the box'
- Use 'out of the box', but set up predefined functions



Create your own 'window' to your system through iSeries Access for Web



Use the WebSphere Portal solution





Home Page entry point

Home Page = http://<myiseries>:<port>/webaccess/iWAHome

 Access for Web 'Home Page' out-ofthe-box view

 This page is totally customizable

iSeries Access fo	or Web	USER, CIMILINER S	YSLEIN, LY12VAD.KURLAND.ID	m.com
My Home Page	Welcome to is	Series Access for	r Web	
Print Messages Jobs 5250 Database				Rochester information ➡ City information ➡ Movies ➡ Mayo Clinic
Files	Getting Started			Rochester weather
Command	My Information	My View	Related Products	
Download Customize	 <u>My Folder</u> <u>Printer output</u> Display messages 	 See <u>Customizing iSeries</u> <u>Access for Web</u> to find out how to customize the 	 WebSphere Application Server for iSeries WebSphere Development 	G+ SkyCam
Other	• <u>Start a 5250 session</u> • <u>Database requests</u> • Browse files	behavior and look of iSeries Access for Web. Also, find out how to	<u>Studio Client for iSeries</u> <u>WebSphere Development</u> Studio for iSeries	Rochester news
Related Links: • iSeries Access for Web	• <u>Preferences</u>	create your own home page!		Telephone directory
· iSeries Access	What is iSeries Access f			⊡ Find a business
· iSeries Navigator · iSeries Information Center A new generation of software that enables you to access your iSeries server information and resources through a web browser!				
· iSeries Resource Library				

Simplify your IT.

New 'look' in V5R4...

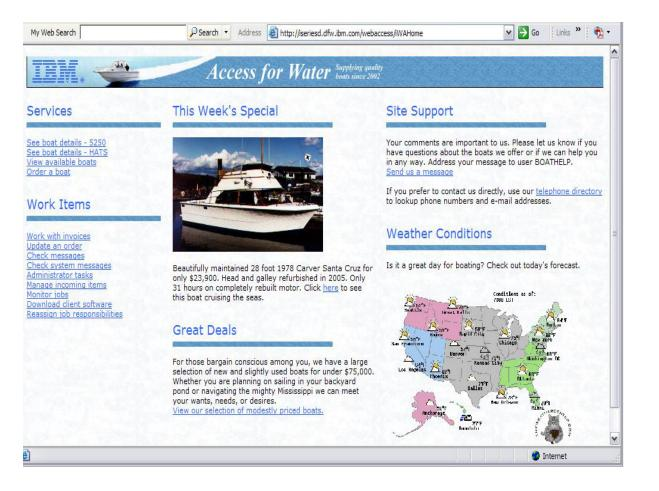


Customized Home Page

Customized view of the Home Page

 Could be used as 'entry' point to System i

 Let's drill down and look at some of this...



http://iseriesd.dfw.ibm.com/webaccess/iWAHome

Simplify your IT.



Your Window to your i5/OS

http://<myiseries>/webaccess/iWAHome

Window view is associated with i5/OS user profiles

- An administrator can create many different views ('window') for different types of users -- based on user profile / group profile
- Can tightly control what functions a user can perform on your i5/OS
- Tie in with other web applications (such as WebFacing and HATS) from here as well
- Link to other systems, not just System i



Customized 'window' to i5/OS

- One view and set of functions for the Accounting department
- Another view and set of functions for the Warehouse staff



Using 5250 emulator in Access for Web

The company banner, 'Access for Water' is carried forward on all screens

 Went into 'Customize → General' and pointed at file with the company .gif.

5250 emulator in Access for Web

- Application looks better and did no work
- Can use 5250 Bypass Signon (new in V5R4) to bypass i5/OS sign-on screen
- Can use Access for Web Macro support to start the RPG application (BOATS)





Host Access Transformation Services (HATS)

Easy to link to other web applications

- Work with 'AS/400 WSG Boat Demo' application that was refaced using the IBM HATS Tool
- May require additional signon

JK Enterp	rises - iSeries		
JK Links		AS/400 WSG Boat Demo	5/02/06 13:33:57
Home Page Site Map Jobs JK Products	Enter your search param Type Length (feet) Year built	eters P=Powered, S=Sailing, T=Tug, feet to start from year to start from	C=Commercial, A=All
Products Downloads Support			
Reset Default Refresh Disconnect			
	<u>F3=End</u>		



Task Oriented – not function oriented...

Selected 'work with invoices'

- This takes user to 'Printer Output' – user's Spoolfile printer output
- SCS or AFP printer output is converted to PDF 'on the fly' by Access for Web to PDF
- Since it is now in .PDF format, user can print it to any network printer



Simplify your IT.

earch -			Sei	arch 👻 I	🕛 Smi	ley Centra	al 💻 Scre	ensavers	Cursor M	ania 👰 PopS	watter	Games -	1 My I
ð • 🖻 •	· • 🗛 🔏 🕪		14 4	I<	4	⇒ (⊖ 145%	• •	00	93.0	M		
	3-0-4-				Í	uld.			λ				
	international and		44.4										
						/	ICCCS	$s_1 a$	r Frat	er ====			
	То	Joe Cu											
		1234 E											
	Date			CA 1234 ne 13,									
				10 10,									
	Invoice No.	98765	43										
	Invoice No. Payment Due			15, 20	02								
				15, 20	02								
				15, 20	02	F	Part No.	()uantity	Prie	ce	Amou	nt
	Payment Due			15, 20	02		Part No. 004356	Ç	Quantity 1	Pric \$57,900.0		Amou \$57,900.0	
	Payment Due Description			15, 20	02	1		(00		0
	Payment Due Description Hunter 33.5			15, 20	02	3	004356	(1	\$57,900.0	00	\$57,900.0	10
	Payment Due Description Hunter 33.5 Boat trailer			15, 20	02	3	004356 199234	(1	\$57,900.0 \$1,800.0	00	\$57,900.0 \$1,800.0	10
	Payment Due Description Hunter 33.5 Boat trailer			15, 20	02	3	004356 199234	(1	\$57,900.0 \$1,800.0	00	\$57,900.0 \$1,800.0	10
	Payment Due Description Hunter 33.5 Boat trailer			15, 20	02	3	004356 199234	(1	\$57,900.0 \$1,800.0	00 00 EE	\$57,900.0 \$1,800.0	0
	Payment Due Description Hunter 33.5 Boat trailer			15, 20	02	3	004356 199234	(1	\$57,900.0 \$1,800.0 FRE	00 00 EE	\$57,900.0 \$1,800.0 \$0.0	



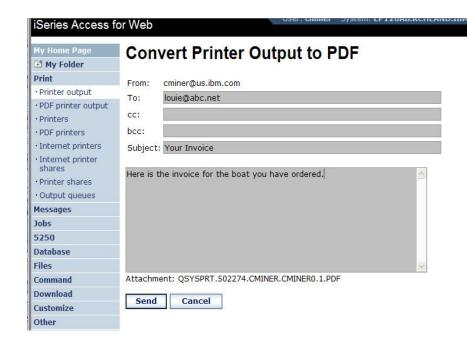
email PDF output

Email integrated with iSeries Access for Web

- Your mail server can be anywhere in your network
- Users receiving your email need only an email address

User selects an option in the Printer Output screen to 'email PDF output'

- The PDF document is then included in an email note
- User's email address filled in; user only needs to address it.





Simplify your IT.



Run a System i Database Query

Clicked on 'View our selection of modestly priced boats'

- Administrator had previously built an SQL Query using the System i Access for Web 'Database' function
- Could also have been set up to show in an .XLS or .PDF format
 - a variety of other output types as well



Simplify your IT.

🥑 Mozilla Firefox				
<u>File E</u> dit <u>V</u> iew <u>G</u> o <u>B</u> ookmarks	Tools	Help		<
Back - Drward - Go Reload Stop	Home	Copy Pa	ste Cut	http://iseriesd.dfw.ibm.com/webaccess/iWADbExec/sqloutput.html?acce
📄 Firefox Help 📋 Firefox Support 📗	Plug-in (FAQ		
my <mark>web</mark> search -		P	Search 🔹	🥏 Smiley Central 📕 Screensavers 🕨 Cursor Mania 🛛 📮 PopSwatter 🕑 Games 👻 🕦 My Info
IBM, 🛫			Acc	ess for Water Supplying quality boots since 2002 <u>Home</u>
BNAME	BFEI	ET BYEAI	R BCOST	EBNT01
Mako Sportfisher	19	1989	13000	-Located in Anacortes, WA.
Monk Bridgedeck Cruiser	36	1956	19900	-Built of mahogany, oak, and cedar.
Carver Santa Cruz	28	1978	23900	-Constructed of fiberglass.
Bill Garden Schooner	36	1953	27500	-The hull is 1/8' caravel cedar planked atop 1 1/4" x 1 1/2" oak frames
	34	1985	55000	-Double planked cedar on oak frames.
Monk Flybridge/Sedan	74			
Monk Flybridge/Sedan Hunter 33.5	33	1990	57900	-The boat has a large wheel steering a spade rudder.
	-	1990 1979	57900 63000	-The boat has a large wheel steering a spade rudder. -Full keel and the rudder is keel hung
Hunter 33.5	33 40	233	1000	



Mechanism to Distribute PC software/files to users

Clicked on 'Download client software'

- Administrator had previously packaged some PC software using the iSeries Access for Web 'Download' function
- Administrator controls who will see each of these download options via i5/OS user profiles



Simplify your IT.

	Download	S			
at details - 5250					
at details - HATS	≪ ∢ [1] } ≫	N Q			
available boats • a boat	Name	Description	File	Size	Action
	iSeries Access for Linux (i386)	iSeries Access for Linux contains a full 5250 emulator and an enhanced ODBC driver. For more information see: http://www.ibm.com/eserver/iseries/access/linux/.	iSeriesAccess- 5.2.0-1.6.i386.rpm	4,101,266	3
	iSeries Access for Linux (PPC)	iSeries Access for Linux contains a full 5250 emulator and an enhanced ODBC driver. For more information see: http://www.ibm.com/eserver/iseries/access/linux/.	iSeriesAccess- 5.2.0-1.6.ppc.rpm	4,291,6 <mark>4</mark> 6	2
	iSeries Access for Windows (Database) V5R4	iSeries Access for Windows ODBC driver, .Net provider, and Data Transfer. For more information see: http://www.ibm.com/eserver/iseries/access/windows/.	iSeriesAccess-DB- 5.4.0-SI24893.exe	17,411,919	b
	iSeries Access for Windows (Minimal) V5R4	iSeries Access for Windows minimal install. For more information see: http://www.ibm.com/eserver/iseries/access/windows/.	iSeriesAccess-MIN- 5.4.0-SI24893.exe	16,419,465	2
	iSeries Access for Windows (PC5250) V5R4	iSeries Access for Windows 5250 emulator and print drivers. For more information see: <u>http://www.ibm.com/eserver/iseries/access/windows/.</u>	iSeriesAccess- PC5250-5.4.0- SI24893.exe	24,173,661	2
	iSeries Access for Windows (PC5250 and Database) V5R4	iSeries Access for Windows 5250 emulator, print drivers, ODBC driver, .Net provider, and Data Transfer. For more information see: http://www.ibm.com/eserver/iseries/access/windows/.	iSeriesAccess- PC5250-DB-5.4.0- SI24893.exe	37,063,791	20
	Windows AFP Viewer Plug-in	The AFP Viewer plug-in lets you view AFP documents from a Web browser.	gnsp32dm.exe	9,957,466	2



Integrate use of IBM Telephone Directory Software

- IBM Telephone Directory product (plus two other web applications) are shipped with i5/OS V5R3/4 at no additional charge
 - Clicked on 'IBM Telephone Directory', and searched on name of employee



Simplify your IT.



	_	
_		
_		
_		

Try out Access for Web for yourself!

Start your browser and connect to the following web site: http://iseriesd.dfw.ibm.com/webaccess/iWAHome (case sensitive)

User ID = WUSER	This shows the basic look of Access for Web as we ship it. You can try various functions including working with printer output, creating database requests, etc. Click on the 5250 tab, sign onto the iSeries, then start an RPG
Password = demo2pwd	application called BOATS and run it.
User ID = BOATADMIN	This is an example of how a customer might design a web page for their use. You will see
USEI ID - BOATADIVIIN	that an end user could start the same BOATS
Password = demo2pwd	application by clicking on the 5250 session or they could have used HATS to run the
	application. You will also see other links that
	would let a user work with spoolfile information, work with IFS, run database requests, etc



More Documentation...

Article describing how 'Access for Water' web page was built

 iSeries News, Oct 2006, "Tailor iSeries Access for Web" by Janet Weber

Tailor iSeries Access for Web	Article Information		
by <u>Janet Weber</u>	Article ID: 20688		
	Pub: System iNEWS		
Series access for Web provides a browser interface to 15/OS resources. You can use it to access printer output, run latabase queries, start 5250 user interface sessions, and work with files in the IFS. But one of its most powerful	Date: October 01, 2006		
eatures is its ability to be customized to fit the needs of individual users. Out of the box, iSeries Access for Web might	Printer Friendly		
be viewed as a set of utilities for accessing i5/OS resources. But the product can be transformed to look more as if it vere designed for a specific company. Here, I provide an example of transforming iSeries Access for Web into a tool for selling boats.	Related Topics: • Application Development • iSeries Access/Client Access • Web Development		
	Other Articles By: Weber, Janet		
You access iSeries Access for Web content through a set of URL-addressable pages. You can directly access any of he resource-specific functions (such as running a database request or starting a 5250 session), or you can start at one of the general product pages and navigate to the desired functionality.			
Series Access for Web provides two general product pages: the home page (http://system/webaccess/iWAHome) and th http://system/webaccess/iWAMain). The content of these pages is retrieved from static HTML files. The resource-specifi dynamically generated and enclosed within a static template, which is also supplied in a static HTML file. The product provides default content for the home, main, and template files. The default home page contains a product customized home page example. The default main page includes an overview of the iSeries Access for Web functions. To provides a header that displays the product name, current user, and current system. It also contains a footer with links to replace any or all of these files with your own content.	c pages' content is overview and serves as a The default template		
You use the customize feature of iSeries Access for Web to specify which files provide the static page content. To access must have *SECADM special authority or be granted administrator authority to the product. Once you have the proper aut			

http://www.systeminetwork.com/artarchive

Simplify your IT.




Different Ways to Rollout Access for Web

Use 'out of the box'



Use 'out of the box', but set up predefined functions

- Create your own 'window' to your system through Access for Web
- Use the WebSphere Portal solution







Access for Web has many entry points

'URL Interfaces to iSeries Access for Web' manual available on the web

- Can enter at many different pages
- Can use navigation bar to move from function to function

http://<myiseries>/webaccess/iWA5250

Series Access for	Web		User: cminer	System: iSerie	esD.DFW.IBM.CO
My Home Page My Folder Print Messages Jobs S250	User		System Subsystem Display	:	ISERIESD QINTER QPADEV0018
Active sessions Configured sessions Start session	Program/proce Menu				
Database	Current library				
Files					
Command					
Download					
Customize					
Other					
Related Links: • Series Access for Web • Series Access	IBM s internal systems i IBM s business or for pu	rposes authorized I	oy IBM manage		2003.
· iSeries Navigator 3	7	(5/ 50)			6,53
· iSeries Information	Attention	Refresh Scre	en	Field Exit	Page Up
· iSeries Resource	System Request	Stop Sessio	on	Reset	Page Down

iSeries Access for Web iSeries Access for Web 📑 My Folder Print Welcome to iSeries Access for Web, the lightweight, browser-based access to your iSeries Messages server. Jobs Pure Java servlet based access 5250 Database iSeries Access for Web is a set of servlets that run on iSeries servers as extensions to the HTTP Files server. The servlets provide access to databases, files, print queues, printer output, and messages contained on the iSeries server. Command Download Industry standard protocol Customize)ther iSeries Access for Web uses the industry standard HTTP and HTTPS protocols instead of proprietary TCP/IP ports and protocols. Firewall issues are much more manageable as a result.

http://<myiseries>/webaccess/iWAMain

http://<myiseries>/webaccess/iWASpool

My Home Page	Printe	er O	utput f	or CN	IINE	R				
🖃 My Folder			•				N			
Print	IN AN A [1	j ⊢ ⊧	N Q				3			
Printer output										
PDF printer output	File Name	User Data	Creation Date/Time	Pages Per Copy	Copies	Status	Action 😧	User	Job Name	N
Printers PDF printers	QSYSPRT		12/15/05 4:31 PM	i		Ready	🗅 🖻 🖻	CMINER	CMINER0	50
Internet printers Internet printer	QSYSPRT		12/15/05 4:31 PM	1	1	Ready	🗋 🛍 🖬	CMINER	CMINER0	50
· Printer shares	QSYSPRT		12/15/05 4:32 PM	1	1	Ready	🗋 🖺 🗖	CMINER	CMINERO	50
Output queues Messages	QSYSPRT		12/15/05 4:39 PM	1	1	Ready	🗋 🖺 🖾	CMINER	CMINERO	50
Jobs 5250	QSYSPRT		12/15/05 4:41 PM	1	1	Ready	🗋 🖿 🖪	CMINER	CMINERO	50
Database	QPRINT		12/15/05 4:48 PM	1	1	Ready	🗋 🖿 🔳	CMINER	QIWAPDFSTR	50
Files Command	QPRINT		12/15/05 4:50 PM	1	1	Ready	🗋 🖿 🔳	CMINER	QIWAPDFSTR	50
Download Customize	QPRINT		12/15/05 4:52 PM	1	1	Ready	🗅 🖻 🖻	CMINER	QIWAPDFSTR	50
Other	QPRINT		12/15/05 4:57 PM	1	1	Ready	🗅 🖻 🖻	CMINER	QIWAPDFSTR	50

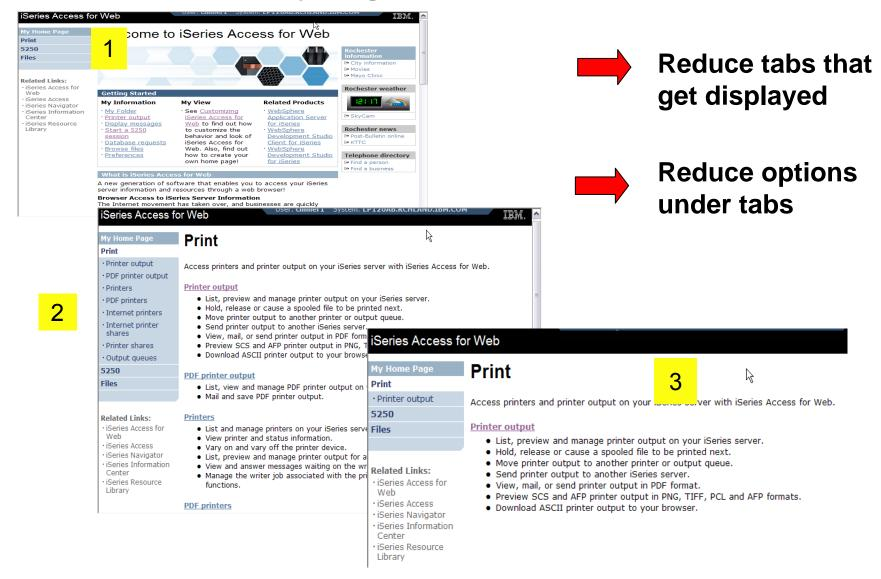
Simplify your IT.

© 2007 IBM Corporation



Simplify your IT.

Reduce functions you give to users



© 2007 IBM Corporation

Printer Output - Spoolfile

- **1.** Print Tab
 - User only has one option available, ie, 'Printer
- 2. Default look of 'Printer Output'
- 3. Customized look of 'Printer Output' for signed on user
 - Removed many of the columns of printer output
 - Reordered list
 - Removed several end user actions

My Home Page	Print								1	
Print	FIIII									
Printer output						N .				
	Access printer	rs and printer outp	ut on your iSerie	s server v	vith iSerie	s Accèss for W	eb.			
5250										
Files	Printer outpu	ıt								
Related Links: • iSeries Access for Web	 Hold, rel Move pr Send pri View, m 	view and manage lease or cause a sp inter output to and inter output to and ail, or send printer SCS and AFP print	booled file to be other printer or o other iSeries services output in PDF fo	printed ne output que /er. ormat.	ext. eue.					
iSeries Access iSeries Navigator iSeries Information		ad ASCII printer ou								
Center iSeries Access f	_			iser: cmii		ileini: LP120Ai	3.KUHLAI	ND'TRW'COM	I	B
	_	er Outpu				stem: LP120AI		ND TRW.COM	I	B
iSeries Access f My Home Page II My Folder Print	Printe	er Outpu				steiu: Fhtsou i		ND'TRW'COM	I	
iSeries Access f My Home Page S My Folder Print • Printer output	Printe	-	t for cn			stem: Fh150 M		AD'TBW'COM	Job	B
iSeries Access f My Home Page II My Folder Print	Printe	1] ▶ א א ס User Creatio Data Date/Tir	t for cm	niner	Status	Action 2	⊳ User	Job Name	Job Number	
Series Access f My Folder Print • Printer output • PDF printer output	Printe	ן אויק 1] 1] אויק ע User Creatio	t for cm	niner			⊳ User		Job	
Series Access My Home Page My Folder Print Printer output PDF printer output PDF printers DPF printers Internet printers	Printe	1] ► ► ► Q User Creation Data Date/Tin 12/15/05 4:31 PM 12/15/05	t for cm n Pages ne Per Copy	Copies	Status	Action 2	User CMINER	Job Name	Job Number	
Series Access i My Home Page My Folder Print • Printer output • PDF printer output • PDF printers	Printe H < 1 File QSYSPRT QSYSPRT	1] ► ▷ ► Q User Creation Data Date/Tin 12/15/05 4:31 PM 12/15/05 4:31 PM	t for cm m Pages me Per Copy	Copies	Status Ready Ready	· Action •	User CMINER CMINER	Job Name CMINER0 CMINER0	Job Number 502274	
Series Access My Home Page My Folder Print • Printer output • Printer output • Printers • Printers • DDF printers • Internet printers • Internet printer shares • Printer shares	Printe	1] ► ► ► Q User Creation Data Date/Tin 12/15/05 4:31 PM 12/15/05	t for cm Pages ne Per Copy 1	Copies	Status Ready	· Action 2	User CMINER CMINER	Job Name CMINER0 CMINER0	Job Number 502274	
Series Access My Home Page I My Folder Print • Printer output • PDF printer output • PDF printer output • PDF printer output • PDF printers • Internet printers • Internet printers • Internet printer • Shares • Printer shares	Printe H < 1 File QSYSPRT QSYSPRT	1] > > > > P Q User Creation Data Date/Tim 12/15/05 4:31 PM 12/15/05 4:32 PM 12/15/05 4:32 PM 12/15/05	t for cm Pages Per Copy	Copies 1 1	Status Ready Ready	· Action •	User CMINER CMINER CMINER	Job Name CMINERO CMINERO CMINERO	Job Number 502274	
Series Access My Home Page 3 My Folder Print - Printer output - PDF printer output - PDF printers - DF printers - Internet printers - Internet printer shares - Printer shares - Output queues Messages	Printe I d d [1 File QSYSPRT QSYSPRT QSYSPRT	1] b b f Q User Creation 12/15/05 4:31 PM 12/15/05 4:31 PM 12/15/05 4:32 PM	t for cm Pages me Per Copy 1 1 1 1	Copies 1 1 1	Status Ready Ready Ready		User CMINER CMINER CMINER CMINER	Job Name CMINERO CMINERO CMINERO CMINERO	Job Number 502274 502274 502274	
Series Access My Home Page My Folder Print • Printer output • Printer output • Printers • Printers • DDF printers • Internet printers • Internet printer shares • Printer shares	Printe Reference Reference QSYSPRT QSYSPRT QSYSPRT QSYSPRT	1] ▷ ▷ ▷ □ User Creation Data Date/Tii 12/15/05 4:31 PM 12/15/05 4:31 PM 12/15/05 4:32 PM 12/15/05 4:39 PM 12/15/05 4:41 PM	t for cm m Pages me Per Copy 1 1 1 1	Copies 1 1 1 1 1	Status Ready Ready Ready Ready Ready	· Action • • 1 1 • 1 1 • 1 1 • 1 1 • 1 1 • 1	User CMINER CMINER CMINER CMINER CMINER	Job Name CMINERO CMINERO CMINERO CMINERO CMINERO	Job Number 502274 502274 502274 502274 502274 502274 502274	
Series Access My Home Page Ty Folder Print Print output Printer output Printers PDF printers DDF printers DF printers Internet printers Internet printers Internet printers Internet printers Shares Output queues Messages Jobs 5250 Database	Printe H < 1 [1 Pile QSYSPRT QSYSPRT QSYSPRT QSYSPRT	1] ► ► ► Q User Creatin Data Date/Til 12/15/05 4:31 PM 12/15/05 4:32 PM 12/15/05 4:39 PM 12/15/05	t for cm m Pages me Per Copy 1 1 1 1	Copies 1 1 1 1 1	Status Ready Ready Ready Ready	· Action ?] 1 1] 1 1] 1 1] 1 1	User CMINER CMINER CMINER CMINER CMINER	Job Name CMINERO CMINERO CMINERO CMINERO	Job Number 502274 502274 502274 502274 502274 502274 502274	
Series Access My Home Page I My Folder Print • Printer output • PDF printer output • DDF printer • D	Printe Reference Reference QSYSPRT QSYSPRT QSYSPRT QSYSPRT	1] b b f Q User Creation 12/15/05 4:31 PM 12/15/05 4:31 PM 12/15/05 4:32 PM 12/15/05 4:39 PM 12/15/05 4:41 PM 12/15/05 4:44 PM 12/15/05 4:48 PM	t for cm me Pages me Per Copy 1 1 1 1 1 1	Copies 1 1 1 1 1 1 1	Status Ready Ready Ready Ready Ready	· Action • • 1 1 1 • 1 1 1	User CMINER CMINER CMINER CMINER CMINER	Job Name CMINERO CMINERO CMINERO CMINERO CMINERO	Job Number 502274 502274 502274 502274 502274 502274 502274 502274	
Series Access My Home Page 3 My Folder Print Printer output • DP printers • DP printers • DP printers • DP printers • DP printers • Internet printer shares • Output queues Messages Jobs 5250 Database Files Command	Printe File QSYSPRT QSYSPRT QSYSPRT QSYSPRT QSYSPRT QPRINT QPRINT	1] ▶ ≫ ₩ Q User Creatin 12/15/05 4:31 PM 12/15/05 4:31 PM 12/15/05 4:32 PM 12/15/05 4:33 PM 12/15/05 4:41 PM 12/15/05 4:48 PM 12/15/05 4:48 PM	t for cm Pages Per Copy 1 1 1 1 1 1 1 1 1 1 1 1	Copies 1 1 1 1 1 1 1 1 1	Status Ready Ready Ready Ready Ready Ready	· Action 9 · 2 1 1 · 2 1	User CMINER CMINER CMINER CMINER CMINER CMINER	JOD NAME CMINERO CMINERO CMINERO CMINERO QIWAPDESTR QIWAPDESTR	Job S02274 502274 502274 502274 502274 502274 502274 502274 502274 502274 502274 502274 502274 502274 502274 502274	
Series Access My Home Page I My Folder Print • Printer output • PDF printer output • DDF printer • D	Printe File QSYSPRT QSYSPRT QSYSPRT QSYSPRT QSYSPRT QSYSPRT QPRINT	1] b b f Q User Creation 12/15/05 4:31 PM 12/15/05 4:31 PM 12/15/05 4:32 PM 12/15/05 4:39 PM 12/15/05 4:41 PM 12/15/05 4:44 PM 12/15/05 4:48 PM	t for cm Pages Per Copy 1 1 1 1 1 1 1 1 1 1 1 1	Copies 1 1 1 1 1 1 1 1 1	Status Ready Ready Ready Ready Ready Ready	· Action 9 · 2 1 1 · 2 1	User CMINER CMINER CMINER CMINER CMINER CMINER	JOD NAME CMINERO CMINERO CMINERO CMINERO CMINERO QIWAPDESTR	Job S02274 502274 502274 502274 502274 502274 502274 502274 502274 502274 502274 502274 502274 502274 502274 502274	
Series Access My Home Page I My Folder Print Print - Print - Printer output Printers PDF printer output PDF printers DDF printers Internet printers shares Internet printer shares Output queues Messages Jobs	Printe Reference Reference QSYSPRT QSYSPRT QSYSPRT QSYSPRT	1] ▷ ▷ ▷ □ User Creation Data Date/Tii 12/15/05 4:31 PM 12/15/05 4:31 PM 12/15/05 4:32 PM 12/15/05 4:39 PM 12/15/05 4:41 PM	t for cm m Pages me Per Copy 1 1 1 1	Copies 1 1 1 1 1	Status Ready Ready Ready Ready Ready	· Action • • 1 1 • 1 1 • 1 1 • 1 1 • 1 1 • 1	User CMINER CMINER CMINER CMINER CMINER	Job Name CMINERO CMINERO CMINERO CMINERO CMINERO	Job Number 502274 502274 502274 502274 502274 502274 502274	
Series Access My Home Page I My Folder Print • Printer output • Printer output • PDF printer output • PDF printer output • PDF printer • DDF printers • DDF printers • DDF printers • Internst printers • Internst printers • Printer shares • Output queues Messages Jobs 5250 Database Files Command Download	Printe File QSYSPRT QSYSPRT QSYSPRT QSYSPRT QSYSPRT QPRINT QPRINT	1] → ▷ ▷ ▷ Q User Creatin Date/Til 12/15/05 4:31 PM 12/15/05 4:32 PM 12/15/05 4:32 PM 12/15/05 4:41 PM 12/15/05 4:41 PM 12/15/05 4:450 PM 12/15/05 4:50 PM	t for cm Pages Per Copy 1 1 1 1 1 1 1 1 1 1 1 1 1 1 1 1 1 1 1	Copies 1 1 1 1 1 1 1 1 1 1 1 1 1 1	Status Ready Ready Ready Ready Ready Ready	· Action 9 · 2 1 1 · 2 1	User CMINER CMINER CMINER CMINER CMINER CMINER CMINER	JOD NAME CMINERO CMINERO CMINERO CMINERO QIWAPDESTR QIWAPDESTR	Job Number 502274 502274 502274 502274 502281 502281 502285	

My Home Page	Finte		ut for cmin	eri				
• Printer output	। अ. न [1]	► ≫ H . Q)		4			
5250								
Files	File Name	Job Name	Creation Date/Time	Pages Per Copy	User	Priority	Action 😧	
	QPJOBLOG	CMINER10	12/16/05 6:23 PM	2	CMINER1	5	🗋 🛍 📜	
	QPJOBLOG	CMINER13	12/16/05 10:23 PM	2	CMINER1	5	🗋 🛱 🕱	
Related Links:	QSYSPRT	CMINER10	12/19/05 10:33 AM	1	CMINER1	5	🗋 🛍 📜	
 iSeries Access for Web 	QSYSPRT	CMINER10	12/19/05 10:33 AM	1	CMINER1	5	🗋 🛍 📜	
· iSeries Access	QSYSPRT	CMINER10	12/19/05 10:33 AM	1	CMINER1	5	🗋 🛍 🖬	
 iSeries Navigator iSeries Information 	N (N (1)							



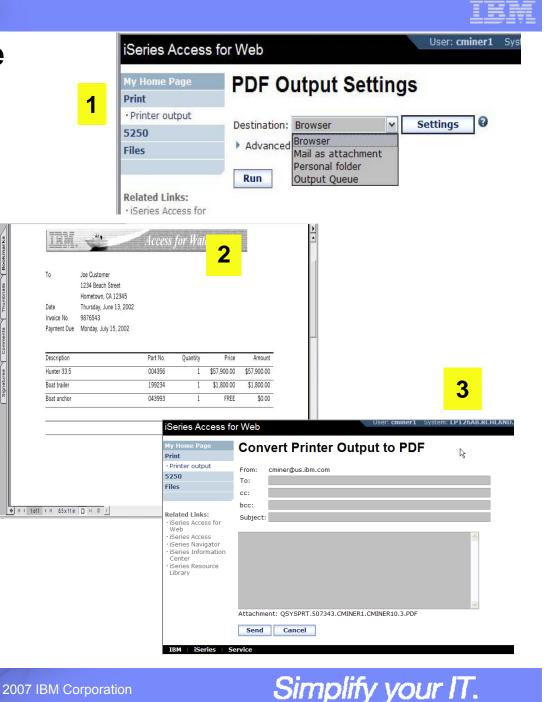
2

3



Printer Output - Spoolfile

- **1.** Requested 'View PDF'
 - Can select any option on pulldown for my printer output
- 2. View in Browser
 - Shows overlays, etc
 - Can print on any printer in network
- 3. Send .PDF document in an email
 - Mail server does not have to be installed on **iSeries**





Run Pre-Configured 5250 Sessions

You want to limit users to only starting 5250 sessions that you have preconfigured

- You have removed user's ability to configure a session
- User selects 'Configured Sessions'
 - Only one listed, only action user can perform is to 'start' it
- User clicks on Start



My Home Page	5250
Print	r v
5250	Access 5250 user interface on your iSeries server with iSeries Access for Web
Active sessions	
· Configured sessions	Active sessions
Files	List active 5250 user interface sessions.
	Configured sessions
Related Links: • iSeries Access for	List configured 5250 user interface sessions.

iSeries Access for Web							
My Home Page Print	Configure	d Sessions		Ą			
5250			. 0		Created		
 Active sessions 	Session	Server	Action 🛛	Shortcut	Ву	Access	
· Configured sessions	Shortcut to	LP126AB.RCHLAND.IBM.COM	P L Û L	Yes	CMINER	cminer1	
Files	Inventory System						

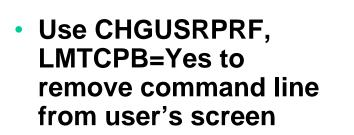


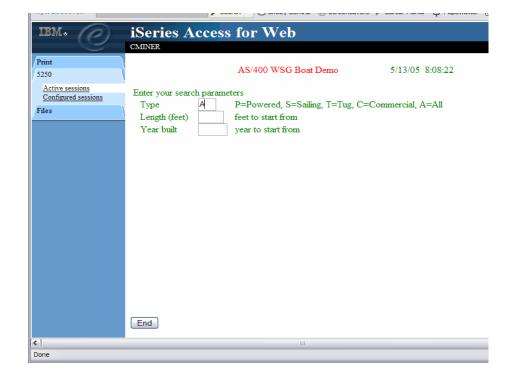


User can run 5250 application

User is placed in this application

- The session could be configured to include a macro to put the user directly into a specific application on the iSeries
 - Or on a menu screen





Simplify your IT.

© 2007 IBM Corporation



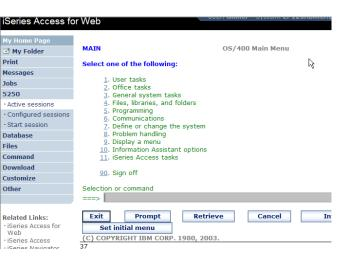
2

Change look of 5250 session

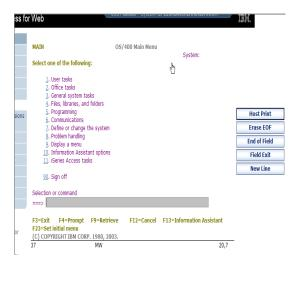
- 1. Default 'web' look
- 2. Changed colors, added keypad at side, changed buttons at bottom to words
- 3. Removed navigation bar, put keypad on top
- 4. Selected 'traditional' view, removed navigation bar



1







© 2007 IBM Corporation

Simplify your IT.

Work with Files in the IFS

- Navigate and browse the directories located on your iSeries server integrated file system
 - Don't need to map drives
 - Don't need to know directory structures

iSeries Access f	or Web User: cminer1 System: RCHLAND.IBM.COM IBM.
My Home Page Print	Files
5250 Files	Access files on your iSeries server with iSeries Access for Web.
• Browse files	 Browse files Navigate and browse the directories located on your iSeries server integrated file system. View, upload, and download files.
Related Links: • iSeries Access for Web • iSeries Access • iSeries Navigator • iSeries Information Center	 View, piped, and downad lifes. Copy and mail files. Rename and delete files and directories. Zip and unzip files and directories. Edit authorities and change ownership of objects in the integrated file system.

- View, upload, and download files
- Copy and mail files
- Rename and delete files and directories
- Zip and unzip files and directories
- Edit authorities and change ownership of objects in the integrated file system



Browse Files - 'Filtered View'

When I click on 'Browse Files', I see only a directory called 'cminer1' and its content

 Because the administrator set a 'Default Directory' policy for me

Actions I can perform:

- Subdirectories: Create new ones, Rename, Work with
- Files: Copy, Rename, Delete, Mail, Work with (ie, Zip, Unzip, etc)

My Home Page	Directory Contents /CMINER	R1	Ν		
Print			R		
5250	Copy Files to Server				
Files	Copy files to the current directory.				
• Browse files	Create Directory				
	Create a subdirectory in the current directory.				
• iSeries Access for	Found 0 directories. Found 4 files with a total size of	13,928,795 by	ytes.		
Web		.			
 iSeries Access iSeries Navigator 	Name 🔺	<u>Size</u> (bytes)	Type	Modified	Action 🚱
· ISelles Navigator		12799488		12/19/05 11:32:18	Q C L Î &
· iSeries Information Center	AMP23 Use iSeries Access for iSeries Database Access.ppt	12/ 55400		AM	
· iSeries Information		873472	File	AM 12/19/05 11:29:19 AM	ù L L Û &
• iSeries Information Center • iSeries Resource	Access.ppt ASJ 2005 NovDec A new beta is out for iSeries			12/19/05 11:29:19	

© 2007 IBM Corporation







Different Ways to Rollout Access for Web

Use 'out of the box'

- Use 'out of the box', but set up predefined functions
- Create your own 'window' to your system through Access for Web









Portal Solutions – the next wave in technology

For most organizations, the decision to invest in an enterprise portal is not a question of "if," but "when"? (Craig Roth, VP META Group, 6/3/03)



© 2007 IBM Corporation



WebSphere Portal Offerings for i5/iSeries

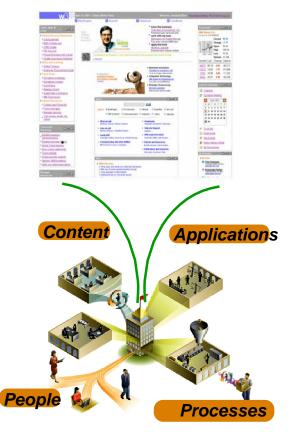
i5 Models 550, 570 and 595

- Workplace Services Express V2.5 included
- WSE has wizards to simplify deployment on IBM i5/OS V5R3 and V5R4
- WSE has improved performance and reduces system requirements
- WSE enables you to deploy solutions for document management, instant messaging, and portal all on one server

i5 Model 520

 Workplace Services Express V2.5 ships with Enterprise Edition

Note: Depending on the iSeries, you may also be entitled to services and education vouchers.



_	

Simplify your IT.

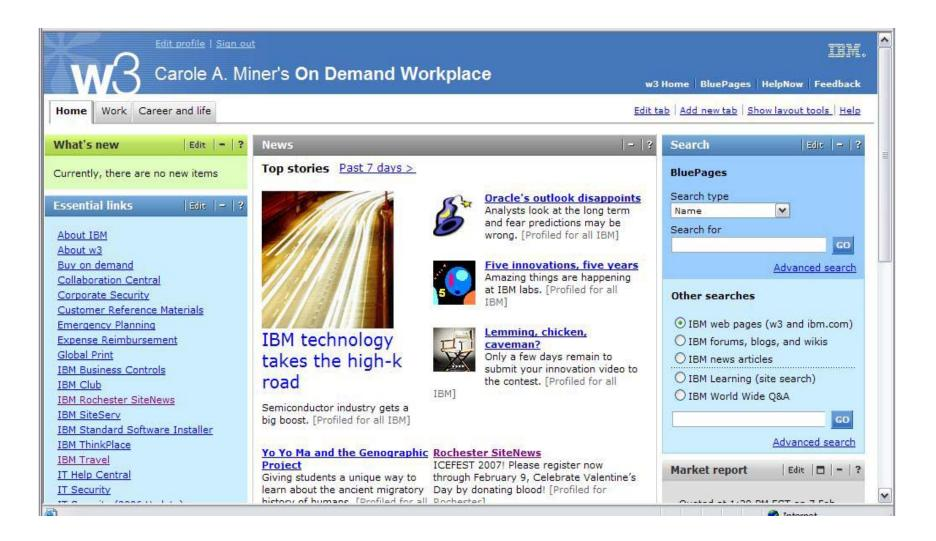
Portal with iSeries – additional info

Flexible portal licensing (per-user OR per-processor pricing)

eServer iSeries systems p	<i>a</i> chased before sury 12, 2000
eServer iSeries Model/Edition	User licenses of IBM WebSphere Portal – Express Plus V5.0.2 included
eServer iSeries 825, 870, and 890 with Enterprise Edition	20 N
eServer i5 520 with Enterprise Edition	20
eServer i5 550 with Enterprise Edition	40
eServer i5 570 with Enterprise Edition	60
eServer i5 595 with Enterprise Edition	80
eServer iSeries systems pur	chased on or after July 12, 2005
IBM WebSphere Portal – Exp	press Plus
eServer iSeries Model/Edition	User licenses of IBM WebSphere Portal – Express Plus V5.0.2 included
eServer iSeries 825, 870, and 890 with Enterprise Edition	20
eServer i5 520 with Enterprise Edition	20
IBM Workplace Services Exp	oress
eServer iSeries	User licenses of <u>IBM Workplace</u> Services Express V2.5 included
eServer iSeries Model/Edition eServer i5 550 with	User licenses of IBM Workplace
eServer iSeries Model/Edition eServer i5 550 with Solution Edition eServer i5 550 with	User licenses of <u>IBM Workplace</u> Services Express V2.5 included
eServer iSeries Model/Edition eServer iS 550 with Solution Edition eServer iS 550 with Enterprise Edition eServer iS 570 with	User licenses of <u>IBM Workplace</u> <u>Services Express V2.5</u> included 40
IBM Workplace Services Exp eserver iSeries Model/Edition eServer i5 550 with Solution Edition eServer i5 550 with Enterprise Edition eServer i5 570 with Enterprise Edition eServer i5 595 with Enterprise Edition	User licenses of <u>IBM Workplace</u> <u>Services Express V2.5</u> included 40 40

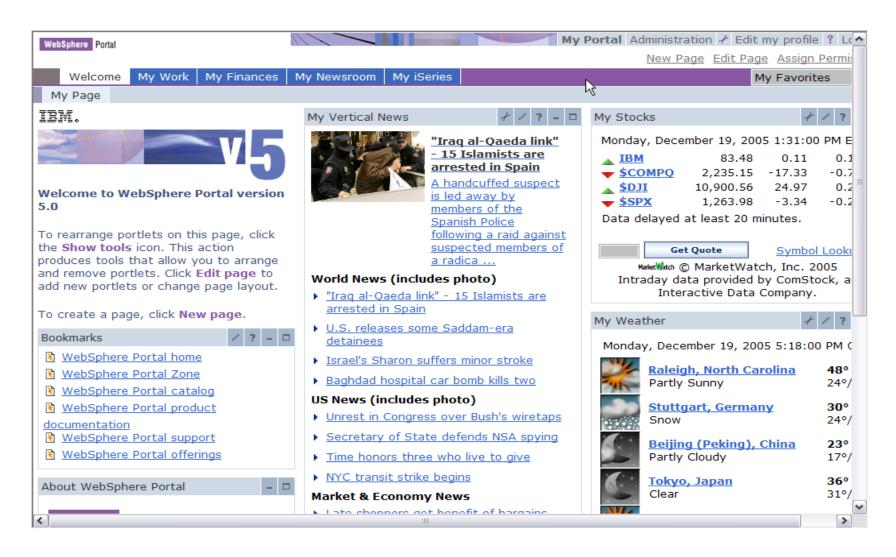


Portal built for IBM Employees





Portal built on i5/OS





iSeries Access for Web Portlets on iSeries Portal

WebSphere Portal	My Portal Administration 🖌 Edit my profile ? Log out
	New Page Edit Page Assign Permissions
Welcome My Work My Finances My	Newsroom My iSeries 🗸 🗸 🗸
← ► 5250 IFrame Portlets Files Print	Database Command
iSeries 5250 Session 🛛 🥓 🧨 📮 🗖	Welcome - 🗖
Start Session Server Server: x1519p4.rchland.ibm.com	Welcome to the iSeries Access portlets - specifically developed for iSeries Access customers. These portlets allow you to access information on your iSeries servers through a Web browser.
Port: 23 Code page: 37 V Display HTML data in fields	 iSeries Access portlets include the following: 5250 portlet Run commands and access full-screen 5250 character-based applications. IFrame portlet Access any of the iSeries Access for Web servlets using the IFrame
Workstation ID • Use user ID • Specify workstation ID • Avoid duplicates for this user • Avoid duplicates with other users Start Session	 portlet. Integrated file system (IFS) browsing portlets Browse the iSeries integrated file system. View, edit, upload and download files. Printers, printer output, and output queues portlets View printer status, start and stop the writer job associated with a printer. Hold, release, print, delete and view printer output files. Move printer output files to another output queue or printer. Hold and release output queues. Database tables and SQL portlets View database tables, add and update records. View query results, customize format of results. Run SQL statements dynamically. Commands portlets Run CL commands.
	The iSeries Access portlets are included with iSeries Access for Web. The iSeries Access for Web product is part of the iSeries Access Family (5722-XW1). For more information regarding iSeries Access, iSeries Access for Web, and the iSeries Access



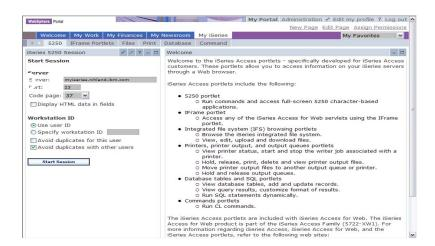


Portlet Support added to iSeries Access for Web

V5R4	V5R3 PTF SI11914 (May 2004)	V5R3 (Jan 2004)
 Single Sign-on (SSO) Via WAS Security model 5250 Bypass signon option Database OpenOffice spreadsheet format (.ods) iSeries SQL Requests Viewer to look at iSeries SQL results Files Zip function to zip files in IFS iSeries Credentials Users can change i5/OS password via iSeries Access for Web, and it will additionally update currently defined credentials with the new password value. 	 File Print Database Command Credentials Related Links 	 5250 iFrame Welcome



iSeries Access Portlet Views – V5R4



WebSphere Po	rtal						11/-				My Portal
Welco	me My Worl	K My Finan	ces My Ne	ewsroom	My iSerie	s					
< → 525	0 IFrame Po	ortlets Files	Print E	atabase	Comman	d					
iSeries Prin	ter Output										
Printer O Refres	utput View a	nd work with	printer out	put							
									Showing 1 -	1 of 1	Page 1 of 1
Actions	File Na	nme Status	User Data	User	Job Na	me	Job Number	r File Nur	nber Creatio	n Date/	Time Pages
11 🖄 🗍	💿 QPJOB	LOG *READY	QPADEV00	07 JAVACT		v0007	032472		1 11/16/0	5 1:55 PI	м
									Showing 1 -	1 of 1	Page 1 of 1
Printer S	ection was dr h Showing tatus Descri Showing	0 - 0 of 0 ption Outpu 0 - 0 of 0	Page 1 of	tions			Printer Outpu ries Printer O		other cooperat	ive portl	ets to select
iSeries Prin	ter Output Qu	ieues									
Contract Contract Refression Contract Refressico Contract Refressico Contract Refressico Contract Refre	h										
			Shov	ving 1 - 10	of 17	Page	1 of 2 🕨 📕	Jump to p	page: 1 🥭		
Library	Output Que						Status	Files Wr	riter Actions		
QASE51	QASE51		RE - EXPRE		QUEUE		RELEASED		O		
	QEJBOUTQ	WEBSPHE	RE OUTPUT	-			RELEASED	0	O		
				111							>

WebSphare Portal	ROAD B	_		M	y rowthit a	Administrati	e Edit Pa			
Welcome My	Work My First	ces My	Newsroom	My iSeries				My Favo		~
5250 IFram	e Portiets File	s Print	Database	Command						
Series Database Tal	alez								12	- 0
Use edit mode to co If edit mode is not a			tem adminis	itrator.						
Series SQL Query									12	- 0
Use edit mode to co If edit mode is not a			tem adminis	strator.						
Series Dynamic SQL									17	- 0
SQL statement:			1	Run SQL						
SQL statement:	£		0.0	Run SQL					2.2	- 0
SQL statement:	© Refresh f0 Page 1 o			Hun SQL			Lg		N 7	- 0
SQL statement:	© Refresh f0 Page 1 o	ctions		Run SQL			Dg		NZ	- 0
SQL statement:	C Refresh f0 Page 1 o f0 Page 1 o	ctions		Run SQL			Ľę			

Welcome My Work	My Finances My	Newsroom	My iSeries	My	/ Favorites
 5250 IFrame Port 	lets Files Print	Database	Command		
Series File List			/ ? - 0	iSeries File List - Viewer	/ ? - □
Directory Contents /				Use iSeries File List or other cooperat select a file to view.	tive portlets to
Showing 1 - 10 of 47	Page 1 of 5 🕨	I Jump to pa	ige: 1 🔿	iSeries File List - Editor	/ ? - □
Name Size (b	ytes) Type 🛛 🔊	lodified		Use iSeries File List or other cooperat select a file to edit.	tive portlets to
ASFTomcat	Directory 1	0/5/05 6:17:5		select a file to edit.	
🗅 bin	Directory 1	0/4/05 1:53:4	5 PM 💿	iSeries Zip File	/ ? - □
🗅 dev	Directory 1	0/4/05 1:53:4	14 PM 💿	To work with an existing zip file, use	
🗈 <u>etc</u>	Directory 1	0/5/05 8:14:5	2 AM 💿	select the zip file. To create a new z "Create Zip File" button or use iSeries	
bome	Directory 1	1/16/05 9:38:	49 PM 💿	the directory in which to create the	
* _ *tallShield	Directory 1	0/4/05 4:38:2	1 PM 💿		
ua <u>ho</u>	Directory 1	0/4/05 1:56:3	14 PM 💿	Create Zip File	
D PSF400	Directory 1	1/15/05 9:53:	29 AM 🔘		
D ODLS	Directory 1	0/4/05 1:46:5	6 PM 💿		
DFileSvr.400	Directory 1	0/4/05 1:46:5	7 PM 💿		
Showing 1 - 10 of 47	Page 1 of 5 🕨	Jump to pa	ige: 1 🥐		
Copy File to Server					G.
File:		Browse			





- Use 'out of the box', but set up predefined functions
- Create your own 'window' to your system through Access for Web



Use the WebSphere Portal solution



Control User Access to functions



- 1. How do I keep my users from using all these functions?
- 2. How do I set up the environment for my users?
- 3. Should I let my users set have some individual screen settings for some functions?

You need *SECADM authority to customize profiles





Simplify your IT.

Access for Web uses OS/400 User Profiles

When an iSeries Access for Web user attempts to access any function on the iSeries, the following sequence of checks are made to authenticate user access:

- User profile
- Group profile(s)
- *PUBLIC profile

*PUBLIC profile is the set of default policy settings shipped with Access for Web

The defaults allow most functions to be available to all users

The settings in these policies indicate what functions within iSeries Access for Web, a user can attempt to use.

- For Example: Let's say you give users full access to the 'Database' tab.
- You have Object Level authority set up on your data
- When a user attempts to use one of the iSeries Access for Web Database GUIs to get at the database information, the user will get an i5/OS message indicating they are not authorized to access data

© 2007 IBM Corporation



Customize \rightarrow Policies

Policies are used to control access to iSeries Access for Web functions

For example:

- A Files access policy can be set to Deny or restrict a user or group from accessing the file function.
- Policies are saved and associated with the appropriate i5/OS user or group profile.
- Each 'Category' expands for granular control

My Home Page	Polic	cies		
🗄 My Folder		Cico		
Print	Profile:	CMINER1		
lessages				
lobs	Action	Category	Description	Access
5250	1	5250	5250 user interface custom settings.	Allowed
atabase	1	Command	Run batch command custom settings.	Allowed
iles	1	Customize	Preferences and policy administration custom settings.	Allowed
ommand	1	Database	Database tables, requests, and run SQL custom settings.	Allowed
ownload ustomize		Database connections	Create and edit database connection definitions.	Allowed
Preferences		Download	Download packages custom settings.	Allowed
Policies	/	Files	Integrated file system and file share custom settings.	Allowed
Settings		General	Page layout, language and character set custom settings.	Allowed
Transfer	/	Jobs	Work with jobs custom settings.	Allowed
configuration		Mail	Send mail custom settings.	Allowed
other		Messages	Display messages, send messages, and message queue custom settings.	Allowed
	1	My Folder	My Folder custom settings.	Allowed
elated Links: iSeries Access for Web		Print	Printer output, printers, printer shares and output queue custom settings.	Allowed
iSeries Access	1	Sametime	Lotus Sametime custom settings.	Allowed
iSeries Navigator	1	Other	Change password and other miscellaneous custom settings.	Allowed



Policies - customize for all users at once

One alternative...

Use the *PUBLIC group profile and set policies for all users

- 'Deny' functions for all users in a single step
- Then 'Allow' specific users access to functions via their User or Group profiles

Problem:

You're locked out too, until you go in and "Allow" functions to yourself

My Home Page	Polic	cies	a l	
🗄 My Folder				
Print	Profile:	*PUBLIC	-	
Messages				
Jobs	Action	Category	Description	Access
5250	1	5250	5250 user interface custom settings.	Allowed
Database		Command	Run batch command custom settings.	Allowed
Files	1	Customize	Preferences and policy administration custom settings.	Allowed
Command	1	Database	Database tables, requests, and run SQL custom settings.	Allowed
Download	1	Database	Create and edit database connection definitions.	Allowed
Customize		connections		
Preferences	1	Download	Download packages custom settings.	Allowed
Policies	1	Files	Integrated file system and file share custom settings.	Allowed
• Settings		General	Page layout, language and character set custom settings.	Allowed
• Transfer	1	Jobs	Work with jobs custom settings.	Allowed
configuration	1	Mail	Send mail custom settings.	Allowed
Other	1	Messages	Display messages, send messages, and message queue custom settings.	Allowed
	1	My Folder	My Folder custom settings.	Allowed
Related Links: • iSeries Access for Web		Print	Printer output, printers, printer shares and output queue custom settings.	Allowed
· iSeries Access	1	Sametime	Lotus Sametime custom settings.	Allowed
· iSeries Navigator	1	Other	Change password and other miscellaneous custom settings.	Allowed





Good articles on setting up users

iSeries 400 Experts Journal

- Sept/Oct 2006, 'iSeries Access for Web: Getting Started'
- Nov/Dec 2006, 'Making iSeries Access for Web available to your users: Beyond the Basics'
- Mar/Apr 2007, iSeries Access for Web: Additional Tips on rolling 5250 out to users'





Policies - customize a group of users at once

Another Alternative...

Set up a group profile and add users to that group. Then set policies for that group

 'Deny' functions for all users in the group in a single step

Problem:

If you create multiple groups, you need to keep track of what policies were set for who.

ISelles Access I	or Web		RCHLAND.IBM.COM	IBN
My Home Page	Po		27:50	
📑 My Folder		SALES		
Print	Profile:	*PUBLIC		
Messages				
Jobs	Action	Category	Description	Access
5250	1	5250	5250 user interface custom settings.	Allowed
Database		Command	Run batch command custom settings.	Allowed
Files	1	Customize	Preferences and policy administration custom settings.	Allowed
Command	1	Database	Database tables, requests, and run SOL custom settings.	Allowed
Download	1	Database	Create and edit database connection definitions.	Allowed
Customize	Local	connections		
Preferences		Download	Download packages custom settings.	Allowed
Policies	1	Files	Integrated file system and file share custom settings.	Allowed
 Settings 	1	General	Page layout, language and character set custom settings.	Allowed
• Transfer	1	Jobs	Work with jobs custom settings.	Allowed
configuration	1	Mail	Send mail custom settings.	Allowed
Other		Messages	Display messages, send messages, and message queue custom settings.	Allowed
	1	My Folder	My Folder custom settings.	Allowed
Related Links: • iSeries Access for Web	1	Print	Printer output, printers, printer shares and output queue custom settings.	Allowed
· iSeries Access	/	Sametime	Lotus Sametime custom settings.	Allowed
· iSeries Navigator	1	Other	Change password and other miscellaneous custom settings.	Allowed



Set Policy to Default to Specific Directory in IFS

Set a 'Default Directory' for:

- *PUBLIC
- Groups of users

Specific user

My Home Page	Edit Policies	s - Files			
🗈 My Folder	Luit i Olicles	5 - 1 1105			
Print	Profile: CMINER1				
Messages					
Jobs	Policy	Derived From 🕜	Action 😧		Setting
5250	Files access	Shipped default	Use current setting	✓ Allow ✓	
Database	Files tab	Shipped default	Use current setting	✓ Show ✓	
Files	Display directory	Shipped default		V No V	
Command	contents in new	Shipped default	Use current setting		
Download	window				
Customize	Enable sort links	Shipped default	Use current setting	Yes Y	
Preferences	for directory contents				
Policies	Display directory	Shipped default	Use current setting	Yes Y	
• Settings	contents statistics		Use current setting	T TES T	
Transfer configuration	Browse files	Profile setting	Use current setting	✓ Allow ✓	
Other	Copy files to server	Shipped default	Use current setting	✓ Allow ✓	
	Copy files from server	Shipped default	Use current setting	✓ Allow ✓	
Related Lin Stor	Default directory	Profile setting	Use current setting	/cminer1	
• iSeries Act 5 • iSeries Navigator • iSeries Information	Display subdirectory contents	Shipped default	Use current setting	✓ Allow ✓	
Center • iSeries Resource Library	Display parent directory contents	Shipped default	Use current setting	✓ Allow ✓	
	Display default	Shipped default	Use current setting	M Deny M	-

In this example, I went into CMINER1 profile, and set policy to show only the 'CMINER1' directory to this user...



Preferences

Preferences are used to control how functions operate

- For example, a user can select which columns to display when viewing a the My Folder list
- By default, all users can configure their own preferences
- Preferences are saved and associated with the user's iSeries user profile

My Home Page	Edit Prefe	rences - M	v Folder	
🖻 My Folder				
Print	Maximum folder ite	ms allowed: No ma	iximum	
Messages	Maximum folder siz	e allowed: No ma	iximum	
Jobs				
5250	Preference	Derived From 😧	Action 0	Setting
Database	My Folder tab	Shipped default	Use current setting	Y Show Y
Files	Mark folder items	Shipped default	Use current setting	Yes Y
Command	opened/unopened		ose current setting	
Download	My Folder	Shipped default	Use current setting	✓ E-mail and Sametime ✓
Customize	notification			
• Preferences	Notify on new folder items	Shipped default	Use current setting	Yes Y
Policies	Notify on	Shipped default	Use current setting	Yes V
• Settings	folder items	and the second second	Use current security	
Transfer configuration	threshold			
Other	Folder items threshold	Shipped default	Use current setting	✓ 100 ✓ %
	Notify on	Shipped default	Use current setting	Yes V
	folder size	empped delade	Ose current setting	TES V
Related Links:	threshold		10	
 iSeries Access for Web 	Folder size	Shipped default	Use current setting	✓ 100 ♥ %
· iSeries Access	E-mail address	E-mail address	line month achieve	✓ cminer@us.ibm.com
 iSeries Navigator iSeries Information 	to notify	2 man address	Use current setting	Chinel @us.ibiii.com
Center		Shipped default	Use current setting	v
· iSeries Resource	to notify		-	
Library	My Folder columns	Shipped default	Use current setting	Columns
	My Folder sort	Shipped default	Use current setting	V Date/Time V



© 2007 IBM Corporation





How to Configure a 5250 Session and save it

Select to 'Start Sesson'

- Provide name of System i you wish to connect to → can be any system in the network
- Provide how you want Workstation ID handled
- Can check to Bypass additional i5/OS sign-on screen

Once you are connected, click on the 'Active' session link to save this session

My Home Page	Star	t Session	
B My Folder	Jul	C OCSSION	
Print	Server		0
Messages	Server		
Jobs	Port:	23	
5250			
Active sessions	Code p	age: 37 💌	
· Configured session			
 Start session 		ation ID	0
Database		user ID	
Files	O Spe	cify workstation ID	
Command		id duplicates for this user	
Download	Avo	id duplicates with other users	
Customize			
Other	Genera	1	0
	Initial n	nacro:	
- 10 Di anti	Byp:	ass signon	
Related Links:	Disp	lay HTML data in fields	
 iSeries Access for Web 			
· iSeries Access	Sta	art Session	
 iSeries Navigator 	310	110 36351011	
Contra Informatio			
iSeries Informatic Center			
Center • iSeries Resource			
Center	Active s		
Center • iSeries Resource	Active s	essions th your active sessions.	
Center • iSeries Resource	Active s Work wi		
Center • iSeries Resource	Active s Work wi Configur	th your active sessions.	
Center • iSeries Resource	Active s Work wi Configur	th your active sessions. red sessions	
Center • iSeries Resource	Active s Work wi <u>Configu</u> Work wi	th your active sessions. red sessions th your configured sessions.	
Center • iSeries Resource Library	Active s Work wi Configur Work wi	th your active sessions. red sessions th your configured sessions.	
Center • iSeries Resource Library	Active s Work wi <u>Configur</u> Work wi	th your active sessions. ed sessions th your configured sessions. Field Exit Erase EOF Host Print MAIN 05/400 Main Menu	System: L
Center • iSeries Resource Library	Active s Work wi Configur Work wi	th your active sessions. ed sessions th your configured sessions. Field Exit Erose EOF Host Print MADN OS/400 Main Menu Select one of the following:	System: L
Center • iSeries Resource Library	Active s Work wi Configur Work wi Work wi My Folder Print Messages Jobs 5359	th your active sessions. ed sessions th your configured sessions. Field Exit Erase EOF Host Print MAIN OS/400 Main Menu Select one of the following: 1. User tasks 2. Office tasks	System: L
Center · Series Resource Library	Active s Work wi Configur Work wi Work wi Wy folder Print My folder Print Messages Jobs 5253 - Active essions	th your active sessions. ed sessions th your configured sessions. Field Exit Erose EOF Host Print MAIN OS/400 Main Menu Select one of the following: User Exists Occurrent pystem Exists Occurrent	System: L
Center · Series Resource Library	Actives Work wi Configur Work wi Work wi Wy Folder Print Messages Jobs * 2009 * active session * active session	th your active sessions. ed sessions th your configured sessions. Field Exit Erase EOF Host Print MAIN 05/400 Main Menu Select one of the following: User tasks General prices, and folders Frogramming Communications	System: L
Certer · Series Resource Library	Active s Work wi Configur Work wi Work wi Wy folder Print My folder Print Messages Jobs 5259 - Active essions	th your active sessions. ed sessions th your configured sessions. Field Exit Erase EOF Host Print MAIN OS/400 Main Menu Select one of the following: . User tasks 2. Office tasks 3. General system tasks 3. Field, Marriers, and folders 3. Communicity ones 3. Defice tasks 3. Defice tasks 3. Communicity ones 3. Defice tasks 3. D	System: L
Center · Series Resource Library	Active s Work wi Configur Work wi Work wi Work wi My Home Page () Wr Holder Print Messages Jobs 520 520 520 520 520 520 520 520 520 520	th your active sessions. ed sessions th your configured sessions. Field Exit Erase EOF Host Print MAIN OS/400 Main Menu Select one of the following: User task Office your and folders Office your	System: L
Center · Series Resource Library	Active s Work wi Configur Work wi Work wi Wy Folder Print Messages 2005 2520 - Active sessions - Configured sessions - Statt session Database Files	th your active sessions. ed sessions th your configured sessions. Field Exit Erose EOF Host Print MAIN OS/400 Main Menu Select one of the following: 2. Office tasks 3. General system tasks 5. Field, Brancies, and folders 5. Comminications 5. Defice tasks 5. Field particles, and folders 6. Communications 7. Define or change the system 8. Problem handling 9. Display menu 10. Information Assistant options 11. General Access tasks	System: L
Certer · Series Resource Library	Active s Work wi Configur Work wi Work wi Wy Fider Print Messages Jobs 5250 - Active tessions - Start session - Start session - Start session - Start session - Start session	th your active sessions. ed sessions th your configured sessions. Field Exit Erase EOF Host Print MAIN OS/400 Main Menu Select one of the following: User task Office your and folders Office your	System: L
Certer · Series Resource Library	Actives Work wi Configur Work wi Work wi Work wi Why Folder Print Messages Job Job Print Messages Messages Job Drint Messages Job Drint Messages Job Drint Messages Messages Messages Jo	th your active sessions. Ted sessions th your configured sessions. Field Exit Erase EOF Host Print MAIN O5/400 Main Menu Select one of the following: 1. User task 2. Office tasken tasks 3. Programming 4. Communications 3. Defice archange the system 4. Deplote archange the system 5. Defice archange the system 6. Deplote archange the system 6. Deplote archange the system 8. Deplote archange the sys	System: L
Center · Series Resource Library	Active s Work wi Configur Work wi Work wi Work wi Hy Home Page I hy	th your active sessions. Ted sessions th your configured sessions. Field Exit Erase EOF Host Print MAIN OS/400 Main Menu Select one of the following: 1. User tasks 2. Office tasks on tasks 3. Office tasks on tasks 3. Press, Ibraries, and folders 5. Press, Ibraries, and folders 5. Press, Ibraries, and folders 5. Option change the system 6. Option Assistant options 10. Information Assistant options 11. Genes Access tasks 50. Sign off 50.	
Center · Series Resource Library	Active s Work wi Configur Work wi Work wi Work wi My folder Print Messages 335 305 3253 305 305 305 305 305 305 305 305 305 3	th your active sessions. Ted sessions th your configured sessions. Field Exit Erase EOF Host Print MAIN OS/400 Main Menu Select one of the following: . User tasks 2. Office tasks 3. General system tasks 5. Field, Marriers, and Folders 5. Programming 2. Office tasks 5. Field handling 1. Offens access tasks 50. Sign off Selection or command ====================================	System: L
Center · Series Resource Library	Active s Work wi Configur Work wi Work wi Work wi Wy Felder Print My Same Same Same Same Same Same Same Same	th your active sessions. Ted sessions th your configured sessions. Field Exit Erase EOF Host Print MAIN OS/400 Main Menu Select one of the following: 1. User tasks 2. Office tasks 3. General system tasks 3. Gener	
Center · Series Resource Library	Active se Work wi Configur Work wi Configur Work wi Work wi My Folder Print Messages - Active sessions - Active sessions - Configured sessions - Configure	th your active sessions. ed sessions th your configured sessions. Field Exit Erase EOF Host Print MAIN OS/400 Main Menus Select on Ger He following: 1. Office Ianis 2. Office Ianis 2. Office Ianis 3. O	
Center · Series Resource Library	Active s Work wi Configue Work wi Work wi Work wi Messages Jobs 2535 2535 2535 2535 2535 2535 2535 253	th your active sessions. Ted sessions th your configured sessions. Field Exit Erase EOF Host Print MAIN OS/400 Main Menu Select one of the following: 1. User tasks 2. Office tasks 3. General system tasks 3. Gener	

Simplify your IT.

© 2007 IBM Corporation

1



How to Configure a 5250 Session and save it (continued)

3

Click on Active Session link

- Click on 'Edit' icon in Actions column
- Can set colors, define keypads, etc.

You then save your 'Active' session and give it a name

 Next time you want to start that session, you simply click on 'Configured Sessions'

	Active Session	9				
🗈 My Folder	100110 00001011					
Print	Server	Session	Started	Last Accessed	View	Action
Messages	RCHLAND, IBM, COM	Actornities state	12/20/05 5:11:57 PM	12/20/05 5:12:47 PM	Web	
Jobs	KCHLAND.IBM.COM	A	CST	CST	Web	
5250						
Active sessions						
Configured sessions Start session	<u>View-only sessions</u> Display a list of active session	os others :	are sharing with me			
Database	Display a list of active session	is others a	are sharing with me.			
Files	Shared sessions					
Command	Display a list of active session	ns I am sh	aring with others.			
Download	Configured sessions					
Customize	Work with your configured se	ssions.				
Other	<u>Start session</u> Start a new session.					
Related Links: • iSeries Access for Web	My macros Work with your macros.					
iSeries Access iSeries Navigator iSeries Information Center	My keypads Work with your keypads.					
iSeries Resource Library	5250 user interface help View help for working with ac					

	Active Session Settings
📑 My Folder	notite econom ectange
Print	Configured session name must be specified.
Messages	
Jobs	Session: Inventory System
5250	And the second
Active sessions	✓ Replace if already exists Save
· Configured sessions	Save
Start session	
Database	
Files	Active sessions
Command	Work with your active sessions.
Download	5250 user interface help
Customize	View help for configuring an active session.
Other	



How to Configure a 5250 Session and save it (continued)

5

Click on Configured Sessions

 On 'Inventory System' select the Action Icon to 'Create Shortcut'

Create Access to you Configured Session

 Add the users, groups of users, or all users (*Profile) whom you want to be able to use this session connection

My Home Page	Configured S	Sessions						
🗈 My Folder								
Print	Session	Server	Action 0	Shortcut	Created By	Access		
Messages	cminer	RCHLAND.IBM.COM		No	cminer	cminer		
Jobs	Inventory System	.RCHLAND.IBM.COM		No	cminer	cminer		
5250	No navigation bar	RCHLAND.IBM.COM		No	cminer	cminer		
Active sessions	Sales System	.RCHLAND.IBM.COM	Course Course Course Course Course	No	cminer	cminer		
Configured sessions								
 Start session 								
Database								
Files	Configure new session Configure a new session.							
Command	configure a new session.							
Download	Shortcuts to sessions yo	u configured						
Customize	Display a list of shortcuts	to sessions you config	ured. Shortcuts car	be deleted	from this list.			
Other	Active sessions							
	Work with your active se	ssions.						





Shortcut to Configured Session (continued)

User CMINER1

- Does not have a 'Start Session' link
- Has only has 'Configured Sessions' link
- Has a Shortcut to a Configured Session created by CMINER

Policies have been set on CMINER1

- So that the only Action user can take is to start this session. User cannot:
 - Copy, Delete, Rename, Create Another Shortcut, Edit

My Home Page	Configured Sessions								
Print									
5250	Session	Server	Action 0	Shortcut	Created By	Access			
Active sessions	Shortcut to Inventory System	.RCHLAND.IBM.COM		Yes	cminer	cminer1			
Configured sessions	Shortcut to Inventory System	.RCHLAND.IBM.COM		Yes	cminer	GROUPA			
Files									



Creating a Macro to use with 5250

- 1. Record the Macro
 - Start Session and get to OS/400 sign-on screen
 - Go to bottom of screen and start macro record
 - Continue recording macro until you have reached spot you want users to come into (ie, OS/400 Main Menu, your own menu, a particular application...)
 - Go down to bottom of screen and stop macro recording
 - When you get to the save macro screen, select a macro name
- 2. Edit the Macro to bypass sign-on screen
 - Go to 'Start Session' and go to bottom of page and select 'My Macros' to work with macro you just created
 - Remove your password that was recorded and put in [password], then remove your workstation id and put in [user] in the macro.
 - This is documented in 5250 User Interface Help at bottom of 'Configure New Session' page



Record and Save Your Macro



© 2007 IBM Corporation



Edit Your Macro and Create A Shortcut for it



- Go back to My Macro page and section Action to Create Shortcut to your Macros
- Add whomever can use this Macro

Select Action to Edit your macro

- Replace your password with [password] and your user id with [user]
- Then when this runs, the signed on user id and password will be plugged in



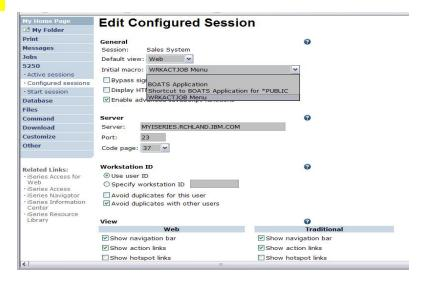
Simplify your IT.

© 2007 IBM Corporation



Add Macro Name to a 5250 Session

My Home Page	Start Session
🗈 My Folder	Start Session
Print	Server Q
Messages	Server: MYISERIES.RCHLAND.IBM.COM
Jobs	
5250	Port: 23
• Active sessions	Code page: 37 Y
· Configured sessions	
 Start session 	Workstation ID 🕜
Database	Ose user ID
Files	O Specify workstation ID
Command	Avoid duplicates for this user
Download	Avoid duplicates with other users
Customize	
Other	General
	Initial macro: WRKACTJOB Menu 👻
Related Links: • iSeries Access for Web	Bypass sig BOATS Application Display HT Shortcut to BOATS Application for *PUBLIC WRKACTJOB Menu
iSeries Access iSeries Navigator iSeries Information Center iSeries Resource	Start Session
Library	Active sessions
	Work with your active sessions.



- Create a new session via the Start Session link
- Under the Macro parameter, the pulldown will have your Macro listed

OR

8

 Select one of your Configured Sessions and add the Macro shortcut

Simplify your IT.







iSeries Access for Web – Database Functions

Access database tables on your iSeries server with iSeries Access for Web.

<u>Tables</u>

- View a list of database tables on your iSeries server.
- Perform actions on these tables without having knowledge of SQL and its syntax.
- View the contents of a table in a paged list, using the Quick view action.
- Add and update records in a table using the Insert and Update actions.
- Create your own customized SQL request for a table using the Run SQL action.
- Create your own customized copy data request for a table using the Copy data to table action.

My requests

- · View a list of previously saved requests.
- Run or Edit requests from this list.
- Manage lists using the Copy, Delete, and Rename actions
- Create and manage shortcuts to requests

Run SQL

- Run SQL statements dynamically.
- View output as a paged list or in a popular file format, like Microsoft Excel or Lotus 1-2-3. (Output format depends on how you have your browser configured and whether the browser can locate a plug-in for the output type you choose.)
- Customize how data is returned by setting options specific to the output type.
- Build SELECT statements using an SQL Wizard.
- Save requests for repeated use.

Copy data to table

- Copy existing data files from your PC to a database table on your iSeries server.
- These data files can be in many popular file formats, including Microsoft Excel and Lotus 1-2-3.
- Replace the contents of a table or add data to an existing table.
- Create a new database table based on the contents of a workstation file.
- Save requests for repeated use.

Import request

- Import Client Access Data Transfer upload and download requests into iSeries Access for Web copy data and SQL requests.
- Imported requests are automatically converted to iSeries Access for Web format.
- Run and edit converted requests on your iSeries server just like other copy data and SQL requests.

Import query

- Import queries generated by Query for iSeries and DB2 UDB for iSeries Query Manager.
- Imported queries can be saved into iSeries Access for Web database requests.
- Run and edit converted queries on your iSeries server just like iSeries Access for Web SQL requests.

Simplify your IT.

Extract server data

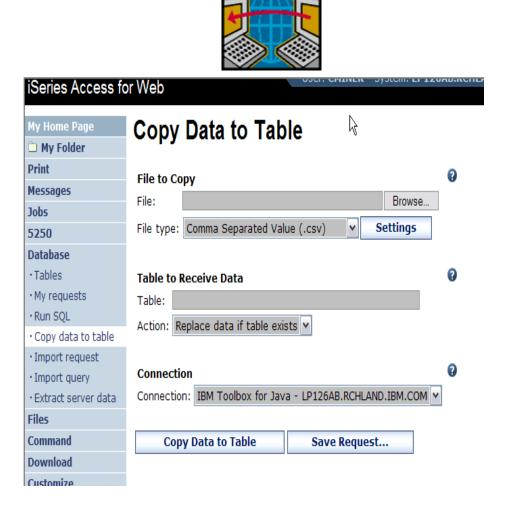
• Extract server object information into a database table.

_	

IBM System i5

Upload PC Data to the iSeries

- Upload data from a variety of file types
 - Excel, XML, Lotus, etc
 - OpenOffice new V5R4
- Put into iSeries database
 - 'Replace' contents of table
 - 'Append' to existing data
- If no table exists on the iSeries, you will get a wizard to help you create a new table



=	
<u> </u>	

Create iSeries Table

iSeries Access	or Web
My Home Page	Copy Data to Table
Print	Table BOATS.DATA does not exist.
Messages	
Jobs	Create options
5250	• View or change column definitions before creating table
Database	O Create table using the source file's column definitions
• Tables	
• My requests	OK Cancel
• Run SQL	

Wizard to help you create an iSeries table from your PC spreadsheet

<u>ile Edit View Go</u>	<u>Bookmarks</u> <u>T</u> ools <u>H</u> e	lp 🛛				
			http://lp116ab:2016/we	baccess/iWADbUpload		✓ C,
👂 Firefox Help 🗋 Firefo	ix Support 📋 Plug-in FAQ					
IBM.	iSeries A	ccess for V	Veb			
- 19	cminer				LP11	6AB.RCHLAND.IBM.
茸 My Folder	Table Colu	umn Definiti	ons			
My Home Page						
Print			eating the table is recommen	nded. You can cha	ange any of	the column definition
Messages	attributes before	clicking Create Tabl	e.			
Jobs	Column	Description	Туре	Length	Scale	Sample Data
5250 D	EMPNO	Description		6	0	200340
Database	FIRSTNME		CHAR		0	ROY
Tables My requests	MIDINIT				0	R
Run SQL						No. of the second second second
Copy data to table Import request	LASTNAME		CHAR	a	0	ALONZO
Extract server data	WORKDEPT		CHAR 🗸	3	0	E21
Files	PHONENO		CHAR 🗸	4	0	5698
ommand	HIREDATE		CHAR 🗸	8	0	5/5/47
ownload	JOB		CHAR	8	0	FIELDREP
	EDLEVEL		FLOAT 🗸	0	0	16.0
			CHAR	1	0	М
	SEX					
Other Related Links:	BIRTHDATE				0	1/1/01
Customize Other Related Links: Series Access for Web (Series Access	BIRTHDATE		CHAR 🗸	8	_	
Other Related Links: <u>iSeries Access for Web</u> <u>iSeries Access</u> iSeries Navigator	BIRTHDATE SALARY		CHAR V	0	0	23840.0
Other Related Links: iSeries Access for Web iSeries Access	BIRTHDATE		CHAR 🗸	8	_	

_	

Database Tables

Can:

- Insert ____
- Update
- Quick View
- Find (new V5R4!)
- Run SQL
- Copy Data to Table

Series Access f	or Web	User: CMINER		
My Home Page	Tables	Ŕ		
D My Folder	Tables			
Print	Connection: IBM]	Toolbox for Java - LP126AB.RCHLAND.IBM.COM		
Messages	Table filter: *USRLIBL, boats			
lobs				
5250	H « I [1] <u>2 3 4 5</u>	<u>56789</u> ▶ ≫ ₩ Q		
Database				
• Tables	Table	Description	Action 😧	
• My requests	BOATS.BOATS	Available BOATS		
· Run SQL	BOATS.BOATS1	Available boats by length		
· Copy data to table	BOATS.PCFILES	PC files needed by BOATS WSG Demo		
Import request	BOATS.QCLSRC		'i 2 D Q % L	
· Import query	BOATS.QCMDSRC		'i Z D Q % L	
• Extract server data	BOATS.QDDSSRC		5 2 B Q X L	
iles	BOATS.QRNCVTLG		ğ 2 e Q X b	
Command	BOATS.QRPGLESRC	2	ïg 🗹 🖻 🔍 🐂 🗎	
	BOATS.QRPGSRC		ğ 2 8 9 % h	
)ownload	QGPL.#	\$	0 Z D Q X D	
ustomize	QGPL.BITYPES			
Other	QGPL.CHADDEC		'i 2 8 9 4 4	
	QGPL.CONCURTYPE	E		
alated Links	QGPL.CPY_INFO			
elated Links: iSeries Access for	QGPL.DAVE			
Web	QGPL.DECSEP			
iSeries Access	QGPL.DIVZERO			
iSeries Navigator iSeries Information	QGPL.DIVZERO2			
Center	QGPL.DSD			
iSeries Resource	QGPL.DSPSFWRSC	Output file for DSPSFWRSC		
Library				

© 2007 IBM Corporation





Download Database Information from iSeries

Run SQL allows you to run SQL statements

- Could copy/paste complex SQL statements in here...
- Variety of output types
 - PDF, Excel, 1-2-3, XML, etc

Destination

- Browser
- Mail as attachment
- Personal Folders
- IFS (new V5R4)

Can save request

• My Requests, Give Shortcut to others



SQL Wizard if you don't know SQL

iSeries Access fo	or Web
My Home Page	Run SQL
🕂 My Folder	
Print	SOL Statement 0
Messages	SQL Statement
Jobs	SELECT "BCOST", "BYEAR", "BTYPE", "BNAME", "BFEET", "BNT01"
5250	FROM
Database	BOATS.BOATS
• Tables	WHERE (("BCOST" > 10000))
• My requests	
· Run SQL	SQL Wizard
· Copy data to table	
• Import request	SQL Output
Import query	Type: Microsoft Excel XML (.xml) V Settings
• Extract server data	Destination: Mail as attachment
Files	Deschlation. Mail as accachment
Command	
Download	Format
Customize	Date: 12/23/05
Other	Time: 10:16:44 AM
Related Links:	Connection
• iSeries Access for Web	Connection: IBM Toolbox for JavaRCHLAND.IBM.COM
iSeries Access	Run SQL Save Request
iSeries Navigator	

Simplify your IT.



Create Database Requests with SQL Wizard

SQL Wizard enables you to:

- Select tables
- Select which columns to return
- Add conditions to your select statement
- Select the columns by which you want the data sorted

iSeries Access fo	or Web
My Home Page	SQL Wizard
🗅 My Folder	
Print	SELECT
Messages	*
Jobs	FROM
5250	BOATS.BOATS
Database	
• Tables	
• My requests	Welcome
· Run SQL	Welcome
 Copy data to table 	This wizard steps you through creating an SQL select statement.
 Import request 	This wizard steps you through creating an old screet statement.
 Import query 	
• Extract server data	
Files	Next Finish Cancel
Command	
Download	





Database - Run Requests

Administrator could:

- Give users or groups of users some database requests that were created for them.
- Users can run only these specific requests
- No other database options offered

My Home Page	My Requests					
Print	my requeete					
5250	{≪ 4 [1] > >> > Q					
Database						
• My requests	Request	Description	Action	Shortcut	Created By	Access
Files	Shortcut to Boats For Sale	View all available boats	×	Yes	CMINER	groupa
Download	Shortcut to Find Boat To Buy	Select type and price limits	×	Yes	CMINER	*PUBLIC
Related Links: • iSeries Access for Web • iSeries Access	Shortcut to My Customers Mailing	Mail Customer List	×	Yes	CMINER	groupa
	Shortcut to My Customers Mailing	Mail Customer List	×	Yes	cminer	cminer1
	Shortcut to Put My Customer List in Folder	Store Customer List	×	Yes	CMINER	groupa
iSeries Navigator	Shortcut to request sql		×	Yes	secyesi	*PUBLIC
iSeries Information Center	Shortcut to request upload			Yes	secyesi	*PUBLIC

Simplify your IT.

Dynamic Queries – V5R3

SQL Wizard enables you to generate an SQL statement with markers for conditional values

- 1. End user selects query to run
- 2. End user selects Boat Type and Price Range
- 3. Boats are displayed that fit that range

Messages						
Jobs	BCOST	BYEAR	BTYPE	BNAME	BFEET	BNT01
5250	27500	1953	S	Bill Garden Schooner	36	-The hull is 1/8' caravel cedar planked atop 1 1/4" x 1 1/2" oak frames
Database	57900	1990	S	Hunter 33.5	33	-The boat has a large wheel steering a spade
• Tables			70			rudder.
• My requests	63000	1979	S	Mariner Ketch	40	-Full keel and the rudder is keel hung
• Run SQL • Copy data to table	69000	1978	S	Morgan 382 Race/Cruise Sloop	38	-Has an Airex hull and skeg rudder. Has been rated by LLoyd's
• Import request	69950	1994	S	Corsair 27	27	-Equipped for cruising and racing
• Import query • Extract server data	80000	1974	S	Garden Design Porpoise Ketch	51	-The hull is carvel planked teak.



His Home Proge	My Requests					
Print	H H + [1] + H + Q					
Messages	in the first of the second second					
Jobs	Request	Description	Action Q	Shortcart	Created By	Access
5250	Boats Available	See available boats	REDEZ	No	cminer	rminer
Database • Tables	Boats By Price	Boats for sale by price		No	cminer	cminer
-My requests	Boats by Price in .xls format	Save in My folder	XDBDBZ	No	cminer	cminer
Run SQL Copy data to table	Boats by Price in Excel	Boats for sale by price		No	cminer	cminer
Import request Import query	Boats For Less than \$1,000,000	Boats for sale by price		No	cminer	ominer
· Extract server data	Boats For Sale	View all available boats		No	cminer	cminer
Files	Dynamic BOATS Request	Price and Type	XDDDZ	No	cminer	cminer
Command	Find Boat By Price and Type		133222	No	cminer	cminer
Download Customize	Find Boat To Buy	Select type and price limits	A SI B B B B B B	No	cminer	cminer
Other	My Customers	Customer List	ADDER	No	crimer	criner.
	My Customers Mailing	Mail Customer List	*58352	No	cminer	cminer
	Put My Customer List in Folder	Store Customer List	100000	No	cminer	cminer
Related Links:	Shortcut to Find Boat To Buy	Select type and price	*S1	Yes	CMINER	"PUBLIC

1

2


3







Printing







Work with Printer Output, Printers, Queues

Typical end user printer tasks

- Printer Output
- PDF Printer Output



Tasks more oriented toward system operators, administrators, programmers, etc

- Printers
- PDF Printers
- Internet Printers
- Internet Printer Shares
- Printer Shares
- Output Queues







Work with Printer Output

http://<myiseries>/webaccess/iWASpool

My 'printer output'

Actions include:

- Work with
- View
- View As
- View PDF

Easy-to-use GUI for working with my printer output

 Don't need to sign onto a 5250 session, and run commands to get to spool file

My Home Page	Printe	er Outp	out f	or cm	niner						
🗄 My Folder								\mathbb{R}			
Print	≪ ∢ []	1]	2					r\\			
Printer output											
• PDF printer output • Printers	File Name	User Cre Data Date	ation /Time	Pages Per Copy	Copies	Status	Action 😧	User	Job Name	Job Number	l Nu
• PDF printers	QSYSPRT	12/19 4:31	·	1	1	Ready	🗋 🖻 ଅ	CMINER	CMINER0	502274	
Internet printers Internet printer	QSYSPRT	12/19 4:31	·	1	1	Ready	🗋 🛍 🗖	CMINER	CMINER0	502274	
shares • Printer shares	QSYSPRT	12/15 4:32	·	1	1	Ready	🗅 🖿 🔼	CMINER	CMINER0	502274	
• Output queues Messages	QSYSPRT	12/15 4:39		1	1	Ready	🗅 🛍 🗖	CMINER	CMINER0	502274	
Jobs	QSYSPRT	12/15	·	1	1	Ready	D 🖻 🖬	CMINER	CMINER0	502274	
5250 Database	QPRINT	12/15	5/05	1	1	Ready	🗋 🛍 🗖	CMINER	QIWAPDFSTR	502281	
Files Command	QPRINT	12/19	5/05	1	1	Ready	🗋 🛍 🗖	CMINER	QIWAPDFSTR	502285	
Download	QPRINT	12/15	6/05	1	1	Ready	🗋 🛍 🗖	CMINER	QIWAPDFSTR	502287	
Customize Other	QPRINT	12/19	5/05	1	1	Ready	D 🖻 🖪	CMINER	QIWAPDFSTR	502291	

IRM	S	/stem	15
	U	JUCITI	



PDF Printer Output

http://<myiseries>/webaccess/iWAPDFPrinterOutput

Printer output automatically

converted to PDF and placed in PDF Printer Output Queue

Actions include:

- -View
- -Copy to File
- -Copy to Folder; Delete
- -Mail

My Home Page My Folder	PDF Pri	nter O	utput				
Print • Printer output	4 ≪ 4 [1] 2 3	<u>34</u> • • •	Q				
PDF printer output Printers	File Name	File Number	User	Creation Date/Time	Job Name	Job Number	Action
PDF printers	QSYSPRT	5	JOANSG	4/7/05	QPRTJOB	064814	
Internet printers	QSYSPRT	1	CLARKD	4/27/05	QPADEV0018	115207	
Internet printer	QSYSPRT	2	CLARKD	4/27/05	QPADEV0018	115207	
shares	QSYSPRT	1	CLARKD	5/2/05	QPADEV0012	122000	
Printer shares	QSYSPRT	2	CLARKD	5/2/05	QPADEV0012	122000	
• Output queues	QSYSPRT	3	CLARKD	5/2/05	QPADEV0012	122000	
Messages	QSYSPRT	4	CLARKD	5/2/05	QPADEV0012	122000	
Jobs	QSYSPRT	5	CLARKD	5/2/05	QPADEV0012	122000	
5250	QSYSPRT	6	CLARKD	5/2/05	QPADEV0012	122000	
Database	COVER_PAGE	11	GILBERTM	11/1/05	QPRT JOB	287159	
Files	BG1_3812	12	GILBERTM	11/1/05	QPRTJOB	287159	
Command	BG2_3812	13	GILBERTM	11/1/05	QPRTJOB	287159	
Download	BG3_3812	14	GILBERTM	11/1/05	QPRTJOB	287159	
Customize	BOX_3812	15	GILBERTM	11/1/05	QPRTJOB	287159	the Local Local Local Local
Other	MBX_3812	16	GILBERTM	11/1/05	QPRTJOB	287159	
oulei	IMG_3812	17	GILBERTM	11/1/05	QPRTJOB	287159	
	HRZ_3812	19	GILBERTM	11/1/05	QPRTJOB	287159	

Note: IBM Infoprint Server (5722-IP1) needed to use this tab

Actual host application could additionally send spoolfile printer output to another output queue (in SCS or AFP mode)





My Folder







My Folder

Folder resides in the iSeries IFS

- Folder does not show up in IFS directory listing
- Administrator can control size of Folders (new in V5R3)

Folder can only be accessed by owner

- Good for long-running requests (ie, actions performed asynchronously so the browser is not tied up)
- An easy way to avoid large attachments (ie, a large query result)

Can place information in other users' Folders

- -Performing requests for someone else
- Mechanism for workflow.

Combine email and My Folder functions to:

- Perform requests for someone else
- Distribute results to a group of users
- Send email to others when you place information in their Folder
- Be notified when new items are placed in your Folder



Simply click on 'My Folder' to see items

- Can store items, email them, delete them, etc
- Do not need to understand any Directory structure to put information in My **Folder or** another's Folder

ly Home Page	My Folder					
My Folder	my Folder					
rint						
lessages						
obs	Item	Status	From	Date/Time	Size	Action
250	Status [SQL output in PDF]	Unopened	CMINER	12/12/05 6:08 PM	202	
)atabase iles	SQL output in PDF	Unopened	CMINER	12/12/05 6:08 PM	2543	* * * *
Command Download	Status [SQL output in PDF]	Unopened	CMINER	12/12/05 6:04 PM	202	V D L L L Z
ustomize	SQL output in PDF	Opened	CMINER	12/12/05 6:04 PM	2543	
ther	Status: SQL output to Integrated File System	Unopened	CMINER	12/12/05 5:39 PM	272	* 1 1 4 5 6 7
elated Links: iSeries Access for	Status: SQL output to Integrated File System	Unopened	CMINER	12/12/05 5:35 PM	271	* * +
Web iSeries Access	Status [SQL output in HTML]	Unopened	CMINER	12/9/05 4:52 PM	202	V D L D D 6 %
iSeries Navigator iSeries Information Center	SQL output in HTML	Opened	<u>CMINER</u>	12/9/05 4:52 PM	816	
iSeries Resource Library	Status [SQL output in XLS]	Unopened	CMINER	12/5/05 4:35 PM	297	Y D L L L Z
	SQL output in XLS	Opened		12/5/05 4:35 PM	3956	

Simplify your IT.

_	

Commands







Run iSeries CL Commands

	or Web		
My Home Page	Search	for C	ommands
🖭 My Folder	ocuron	101 0	omnando
Print	Command: wo	rk user n	ofiles
Messages			
Jobs	Library: *L	IBL	0
5250			
Database	Search by		
Files		~	
Command	Command r	name 💿 T	ext description 🕜
• My commands	Search		
· Run command	Search		
• Search			
Download	ia <a <u="" [1]="" a="">2	34567	8910 > > 1 Q
Customize			
Other	Command	Library	
other			Description
other	WRKUSRPRE	QSYS	Work with User Profiles
Other	WRKUSRJOB	QSYS	Work with User Profiles Work with User Jobs
Related Links:	WRKUSRJOB DSPWSUSR	QSYS QSYS	Work with User Profiles Work with User Jobs Display Work Station User
Related Links: • iSeries Access for	WRKUSRJOB DSPWSUSR RSTUSRPRF	QSYS QSYS QSYS	Work with User Profiles Work with User Jobs Display Work Station User Restore User Profiles
Related Links:	WRKUSRJOB DSPWSUSR	QSYS QSYS QSYS	Work with User Profiles Work with User Jobs Display Work Station User Restore User Profiles Work with NWS User Enrollment
Related Links: • iSeries Access for Web • iSeries Access • iSeries Navigator	WRKUSRJOB DSPWSUSR RSTUSRPRF	QSYS QSYS QSYS	Work with User Profiles Work with User Jobs Display Work Station User Restore User Profiles Work with NWS User Enrollment Display Network Server Users
Related Links: • iSeries Access for Web • iSeries Access • iSeries Navigator • iSeries Information	WRKUSRJOB DSPWSUSR RSTUSRPRE WRKNWSENR	QSYS QSYS QSYS QSYS	Work with User Profiles Work with User Jobs Display Work Station User Restore User Profiles Work with NWS User Enrollment
Related Links: • iSeries Access for Web • iSeries Access • iSeries Navigator • iSeries Information Center	WRKUSRJOB DSPWSUSR RSTUSRPRE WRKNWSENR DSPNWSUSR	QSYS QSYS QSYS QSYS QSYS	Work with User Profiles Work with User Jobs Display Work Station User Restore User Profiles Work with NWS User Enrollment Display Network Server Users
Related Links: • iSeries Access for Web • iSeries Access • iSeries Navigator • iSeries Information	WRKUSRJOB DSPWSUSR RSTUSRPRF WRKNWSENR DSPNWSUSR WRKUSRTBL	QSYS QSYS QSYS QSYS QSYS QSYS QSYS	Work with User Profiles Work with User Jobs Display Work Station User Restore User Profiles Work with NWS User Enrollment Display Network Server Users Work with User Tables
Related Links: • iSeries Access for Web • iSeries Access • iSeries Navigator • iSeries Information Center • iSeries Resource	WRKUSRJOB DSPWSUSR RSTUSRPRF WRKNWSENR DSPNWSUSR WRKUSRTBL WRKNETF	QSYS QSYS QSYS QSYS QSYS QSYS QSYS	Work with User Profiles Work with User Jobs Display Work Station User Restore User Profiles Work with NWS User Enrollment Display Network Server Users Work with User Tables Work with Network Files
Related Links: · iSeries Access for Web · iSeries Access · iSeries Navigator · iSeries Information Center · iSeries Resource	WRKUSRJOB DSPWSUSR RSTUSRPRE WRKNWSENR DSPNWSUSR WRKUSRTBL WRKNETE WRKNETJOBE	QSYS QSYS QSYS QSYS QSYS QSYS QSYS QSYS	Work with User Profiles Work with User Jobs Display Work Station User Restore User Profiles Work with NWS User Enrollment Display Network Server Users Work with User Tables Work with Network Files Work with Network Job Entries

Search for Command

2 Then *Run Command*

iSeries Access for Web My Home Page My Folder Restore User Profiles (RSTUSRPRF)

Print	Device G		🕜 Name, *	CAVE		
Messages						
Jobs	User profile 🤅	*ALL	🕜 Name, g	eneric*, *ALL, *N	EW, *NONE	
5250	Volume identifier	*MOUNTED	Character	er value, *MOUNT	ED	
Database	Sequence number	*SEARCH	1-16777	215, *SEARCH		
Files	End of media option	*REWIND ¥	0			
Command	Save file	1.1	Name			
• My commands	750		_			
• Run command	Library	*LIBL	Name, *	LIBL, *CURLIB		
• Search	Optical file	*	😮 Path nar	me		
Download						
Customize	Output: My folder	~				
Other	Run Command	Submit E	atch Job	Advanced	Save	Cancel

Simplify your IT.



My Commands

User can run a command, then Save it

• Commands can be saved by running the Save action for a command that was run in the current browser session.

Then next time they could simply select My Commands and run the previously saved commands

iSeries Access	for Web	User, chimer bysi	LEHIT LP 120AD.RCF	ILANU.IDM.CU	IIM.
My Home Page	My comman	ds			
My Folder Print	- H < (1] > > H Q				
Messages					
Jobs	Name	Command	Output	Action 0	Last Accessed
5250	Restore User Profiles	QSYS/RSTUSRPRF	My folder	<u>x</u> = ⇒ 0	12/21/05 3:42 PM
Database Files	Work with Active Jobs	wrkactjob	Browser	<u>x</u> e -	12/21/05 3:45 PM
Command	Work with Query	QSYS/WRKQMQRY QMQRY	Browser	x = - 0	12/21/05 3:44
• My commands	Manager	(*LIBL/*ALL)			PM
• Run command • Search	I4 ≪ 4 [1] → ≫ F Q				

 -	
	= 7 =





	State of the local division of the local div
_	

Jobs / Server Jobs for end user


My Home Page	Jobs	for cm	iner		
📑 My Folder					
Print	. R & C [:	1] > > > = 0	2		
Messages		u a mosali wa s			
Jobs	Job	Status	Туре	Entered System	Action
·Jobs	CMINER2	Suspended	Interactive	12/21/05 11:38:41 AM	II Û Ø B E
• Server jobs	CMINER3	Suspended	Interactive	12/21/05 12:51:09 PM	II 🛈 🖓 🗅 🖺
5250	CMINER4	Suspended	Interactive	12/21/05 12:52:14 PM	
Database	CMINER5	Suspended	Interactive	12/21/05 12:55:01 PM	11 11 21 12 12
Files	CMINER6	Suspended	Interactive	12/21/05 1:39:01 PM	
Command	H K K I		0		
Download		4 m % %			
Customize	Jobs prefe	00000			

Customize job list preferences

- Actions Include
- Hold Job

Other

- Delete/End Job
- View Job Log
- View Job Properties



 Actions 	Include
-----------------------------	---------

- Hold Job
- Delete/End Job
- View Job Log
- Printer Output
- View Job Log Properties

My Home Page	Server	Jobs for cm	liner			
🗄 My Folder						
Print	4 << 4 [1]	► ≫ ⊨ Q				
Messages						
obs	Job	Detailed Status	Server	Action	Run Priority	Thread Count
Jobs	QNPSERVS	Waiting for time interval	Network Print Server		20	1
Server jobs	OZRCSRVS	Waiting for time	Remote Command	11 11 (2) (2) (2)	20	1
250	4	interval	Server			
atabase	QZRCSRVS	Waiting for time	Remote Command	11 8 0 2	20	1
iles		interval	Server			
Command	QZRCSRVS	Running	Remote Command	11 🛈 🕼 🖺	20	1
ownload			Server			
Customize	QZSCSRVS	Waiting for time interval	Central Server		20	1
Other	QZSCSRVS	Waiting for time interval	Central Server	11 û Ø E	20	1



IBM

Messages

My Home Page	Messages	
🗄 My Folder		
Print	Access messages on your iSeries server with iSeries Access for Web.	
Messages		
• Display messages	Display messages	
• Send message	• Display, answer and manage messages in the message queue for the logged on us	ser.
 Send break message 	Send message	
• Operator messages	 Send a message to users and message queues. 	
• Message queues	Send break message	
Jobs	Send a Sametime announcement to iSeries Access for Web Sametime users.	My Home Page
5250	 Send a Samedine announcement to isenes Access for web samedine users. Send a break message to iSeries work stations. 	Print Messages
3230	• Senu a break message to isenes work stations.	Display message Send message
Database		• Send break message
Files	Operator messages	Operator mess
Files	• Display, answer and manage messages in the system operator message queue.	Message queu Jobs
Command	• Display, answer and manage messages in the system operator message queue.	5250
		Database
Download	Message gueues	Command
Customize	· List massage queues on the Carios server	Download Customize
Custonnize	 List message queues on the iSeries server. 	Other
Other	 Select, display and manage messages in message queues. 	
		Related Links: • iSeries Access Web • iSeries Access • iSeries Naviga • iSeries Inform

- Display Messages
- Send Message
- Send Break Message
- Operator Messages
- Message Queues

My Home Page	Message Que	ues	
🖹 My Folder			
Print	H 4 4 [1] 2 3 4 5 6 7 8	9 <u>10</u> • • • • • •	
Messages			
Display messages	Message Queue	Description	Action
· Send message	\$BEACH/BLDSTAT	BEACH Build Status message queue.	<u>ث</u>
· Send break	\$BEACH/FAILURELOG	BEACH Build Failure message queue.	Û
message	\$BEACH/IMPORTLOG	BEACH Build Failure message queue.	尙
Operator messages	\$BEACH/RCVMSGQ	Receive message queue for BEACH	Û
 Message queues 	\$BEACH/SUCCESSLOG	BEACH Build Success message queue.	Ð
Jobs	\$BLDJAVA/BLDJAVA		Û
5250	\$BLDJAVA/FAILURELOG	BLDJAVA Build Failure message queue.	Û
Database	\$BLDJAVA/IMPORTLOG	BLDJAVA Build Failure message queue.	Û
Files	\$BLDJAVA/SUCCESSLOG	BLDJAVA Build Success message queue.	Û
Command	\$BLDLAW/BLDSTAT	BLDLAW Build Status message queue.	Û
Download	\$BLDLAW/FAILURELOG	BLDLAW Build Failure message queue.	۵.
Customize	\$BLDLAW/IMPORTLOG	BLDLAW Build Failure message queue.	Û
Other	\$BLDLAW/RCVMSGQ	Receive message queue for BLDLAW	Û
other	\$BLDLAW/SUCCESSLOG	BLDLAW Build Success message queue.	Û
	\$BLDSHIP/BLDSTAT	BLDSHIP Build Status message queue.	0
Related Links:	\$BLDSHIP/FAILURELOG	BLDSHIP Build Failure message queue.	Û
 iSeries Access for 	\$BLDSHIP/IMPORTLOG	BLDSHIP Build Failure message queue.	1
· iSeries Access	\$BLDSHIP/RCVMSGQ	Receive message queue for BLDSHIP	Û
· iSeries Navigator	\$BLDSHIP/SUCCESSLOG	BLDSHIP Build Success message queue.	Û
· iSeries Information	\$BLDTEST/BLDSTAT	BLDTEST Build Status message queue.	Û
· iSeries Resource	\$BLDTEST/FAILURELOG	BLDTEST Build Failure message queue.	Û
Library	\$BLDTEST/IMPORTLOG	BLDTEST Build Failure message queue.	Û
	\$BLDTEST/RCVMSGQ	Receive message queue for BLDTEST	0
	\$BLDTEST/SUCCESSLOG	BLDTEST Build Success message queue.	n

Simplify your IT.



Send Message / Send Break Message

Send Messages

 Goes to user's 'Display Messages' queue

Send Break Message

- Generates an instant message to Sametime users
- Sends a Break Message to
 workstation users (not iSeries
 Access for Web 5250 users → goes into
 QSYS/CMINER message queue)

Add Button

 Retrieves list of workstation and Sametime users on the server



My Home Page	Send Break Message	
🖻 My Folder	eena Dreak meeerge	
Print	To iSeries Access for Web Sametime users:	0
• Display messages	*ALL	Add
Send message	To work stations:	
• Send break message	*ALLWS	Add
Operator messages Message queues	Message:	0
Jobs	From CMINER: Please sign off the system	
5250		
Database		
Files		
Command		
Download		
Customize		
Other	Send	



_	_	
		the state of the s
_		_

Downloads (New in V5R3)







Downloads – for file/program distribution

http://<myiseries>/webaccess/iWAPackages

- Mechanism to distribute files / programs to users
- Administrator can create downloads
- Management functions included for updating downloads and for controlling access to them

My Home Page	Down	loads			
🗄 My Folder					
Print	। स ल न [1] F M H Q			
Messages	1.000				
Jobs	Name	Description	File	Size	Action
5250	Down1cg		file.txt	20	¥2
Database	iSeries	iSeries Access for Linux contains a full 5250 emulator and	iSeriesAccess-	4,291,646	
Files	Access	an enhanced ODBC driver. For more information see:	5.2.0- 1.6.ppc.rpm		
Command	for Linux	http://www.ibm.com/eserver/iseries/access/linux/.			
Download	(PPC)		22.1		
• Downloads	Windows	The AFP Viewer plug-in lets you view AFP documents from a Web browser.	gnsp32am.exe	9,997,972	3
· Create download	Viewer				
Customize	Plug-in				

Simplify your IT.





Simplify your IT.

Example of how you might use this function

Scenario

- I have some users who need the ODBC driver from iSeries Access for Windows.
- What would be an easy way to make this available?

Solution

- Use iSeries Access for Windows to build an install image that contains only the ODBC drive
- Use iSeries Access for Web to enable users to install it on their PCs

IBM System i5

created



 \mathbf{x}

Size License Required 🔺

>

Cancel

0 K

0 K

0 K

0 K

0 K

0 K

οv

Create Tailored Install Image of ODBC driver

 \mathbf{X} Create Tailored Installation Image Use iSeries Access You can create your own tailored installation image so that your for Windows users can install only those components you want them to install. **Tailored Install** By default, all components will be included in the installation image. Simply deselect the components you want to exclude. wizard to capture If the Secure Sockets Layer (SSL) support is available, the SSL support can be included in the tailored image. only the Windows **ODBC** driver Component Selection Select the components you want to install. Deselect the components you want to exclude. Components 🇱 Required Programs 16048 K ☑ Next > 🖶 🔲 🎇 Optional Components 🖻 🔲 🕖 iSeries Navigator 🖨 🔽 🔕 Data Access 314 K Run CWBINIMG.BAT 🕀 🔲 🖾 Data Transfer -🔽 🌆 ODBC 314 K - 🗖 🚜 OLE DB Provider This program is in - NET Data Provider. 🔁 🔲 - 🗖 📷 Lotus 123 File Format Support :\\<myiseries>\qibm\ProdData \CA400\Express\Install\Image Drive: C: Space Required: 16 M Space Available: 56823 M Help <u>N</u>ext > <<u>B</u>ack Then zip up the directory that gets



Use the 'Create Download' feature

- Use Create Download to make a file available for distribution
- The file is copied to the server on which iSeries Access for Web is running
- After the download is created, it is added to the Downloads list.



Simplify your IT.



ODBC now added to Download List

- When a download is created, it can only be accessed by the user who created it and by users with
 *SECADM authority
- Use the Work with action from the Downloads list and select the Manage Access link to make the download available to other users

My Home Page	Down	loads			
🖻 My Folder					
Print] > >> >= Q			
Messages	- 000 NG 20 200	- 1 - 1 - 1 - 1 - 1 - 1 - 1 - 1 - 1 - 1			
Jobs	Name	Decovintion	File	Size	Action
5250		Description	file.txt	5ize 20	
Database	Down1cg iSeries	iSeries Access for Linux contains a full 5250 emulator and			
Files	Access	an enhanced ODBC driver. For more information see:	iSeriesAccess- 5.2.0-	4, <mark>291,646</mark>	3
Command	for Linux	http://www.ibm.com/eserver/iseries/access/linux/.	1.6.ppc.rpm		
Download	(PPC)				
·Downloads	ODBC Driver	ODBC Driver V5R4	ODBC V5R4.zip	15,133,129	2
· Create download	V5R4				1
Customize	Windows	The AFP Viewer plug-in lets you view AFP documents	gnsp32dm.exe	9,997,972	2
Other	AFP Viewer Plug-in	from a Web browser.			



Work With Download options

- Edit Name and Description
- Update File
 - The new file will replace the current file that is available for downloading.
 - The current file will no longer be available to download.
- Delete
- Manage Access
 - This action enables you to either give or deny access to users.

My Home Page	Work V	Vith Download
📑 My Folder		inter Bonnioud
Print	Name:	ODBC Driver V5R4
Messages	Description:	ODBC Driver V5R4
Jobs	File:	ODBC V5R4.zip
5250	Size:	15,133,129
Database	Last updated	l: 12/22/05 3:59:43 PM
Files		
Command	Action	
Download	- 11	
• Downloads	Edit nai Update	me and description
• Create download	Delete	The second
Customize	<u>Manage</u>	access



Manage Access to New Download File

Set up who can access new download file

- Deny Access defaults to only the creator of the download can access and manage this download
- Now select the users you wish to access it
 - Can be All Users (*PUBLIC), groups of users, specific users
- Set who else can manage this download

My Home Page	Manage Ac	cess			
🗄 My Folder					
Print	Name: ODBC	Driver V5R4			
Messages		Driver V5R4			
Jobs		V5R4.zip			
5250	Size: 15,133				
		A 444 A 4			
Database	Last updated: 12/22/	05 3:59:43 PM			
Files					
Command	Allow Access	s Deny	Access	Manage	
Download	cminer	*public	C	miner	
• Downloads		120			
Create download					
	Add	.	Add	Add	
Customize					
Other	Rem	ove	Remove	Remove	
Related Links:		iSeries Acce	ss for Web	Oser, cim	ner system. EP.
· iSeries Access for		My Home Page	Add Use	r	
Web		If My Folder	User:		
 iSeries Access 		Mu sages	All users AAA		
		Jobs 5250		rolina Barron - GDL] I (3-6874)]	
		Database		test user]	
				a Delia Sierra/Mexico/Contr/IBM@	DIBMMXI
		Files	ADSECAD [Alm ADSIERRA [Alm	a Delia Sierra/Mexico/Contr/IBM@ a Delia Sierra/Mexico/Contr/IBM@ Delia Sierra/Mexico/Contr/IBM@)	@IBMMX]
		Files Command Download	ADSECAD [Alma ADSIERRA [Alma ADUSER [Alma ADUSER2 [Alma	a Delia Sierra/Mexico/Contr/IBM@ Delia Sierra/Mexico/Contr/IBM@ Delia Sierra/Mexico/Contr/IBM@	@IBMMX] (BMMX] (IBMMX]
		Files Command Download • Downloads	ADSECAD [Alma ADSIERRA [Alma ADUSER [Alma ADUSER2 [Alma AGALINDO [Alico AHANSON [Alico	a Delia Sierra/Mexico/Contr/IBM@ Delia Sierra/Mexico/Contr/IBM@ Delia Sierra/Mexico/Contr/IBM@ ia Alejandra Galindo Segovia/Me y Hanson (3-5571)]	@IBMMX] [BMMX] [IBMMX] xico/IBM@IBMMX
		Files Command Download	ADSECAD [Alm. ADSIERRA [Alm ADUSER [Alma ADUSER2 [Alma AGALINDO [Alic AHANSON [And AHOMIKE [Prof	a Delia Sierra/Mexico/Contr/IBM@ Delia Sierra/Mexico/Contr/IBM@ Delia Sierra/Mexico/Contr/IBM@ ia Alejandra Galindo Segovia/Me y Hanson (3-5571)] le of AHOMIKE:t/I 553-6222:051 a Diaz Ortega/Mexico/Contr/IBM@	@IBMMX] (BMMX] (IBMMX] xico/IBM@IBMMX] 718897]

IBM System i5



Download and Install ODBC on Desktop

 If you had originally zipped up the Tailored Install directory using some product like Install Shield's Package For the Web, then it would initiate the install for the end user.

 Here it is just a ZIP file, so user would have to unzip and go into directory and start the install by pressing on SETUP.EXE

iSeries Access t	for Web		ober, chiller i	bystein, tr.	LTADUCTIC
My Home Page	Download	s			
Print					
5250	≪ ← [1] → ≫	M Q			
Files					0
Download	Name	Description	File	Size	Action 0
• Downloads	ODBC Driver V5R4	ODBC Driver V5R4	ODBC V5R4.zip	15,133,129	2
Related Links:	(≪ ∢ [1]) >>	₩ Q			
• iSeries Access for		Complete the	Image:		U.



Summary







V5R4 iSeries Access for Web Enhancements

Both Servlets and Portlets	Servlets	Portlets
 Authentication Support Single sign-on (SSO) using WAS security model (EIM, LDAP) 5250 Bypass i5/OS sign- on screen Database Support for OpenOffice Spreadsheet format (.ods) 5250 Support DDS HTML keywords Display HTTP/HTTPS URL strings as links 	 Database Import/run DB2 Query Manager and IBM Query for iSeries queries A new output destination of IFS for SQL requests New option of 'Find' on Tables link Administration Can transfer configuration items between i5/OS user profiles Can use WebSphere data source names for database connections Files Browse File Share link added 	 Database iSeries SQL Requests added iSeries SQL Results Viewer added Files Zip function added iSeries Credentials Can change i5/OS password via Access for Web
	© 2007 IBM Corporation S	implify your IT.

	-	
		_
_		

Simplify your IT.

Who will benefit from Access for Web

- Any iSeries customer -- with any hardware model can quickly get started working in a Web environment
 - If your system is not capable of running WAS, you can easily install the ASF Tomcat web application server. ASF Tomcat runs on hardware with 70 CPW and 256 MB memory
- Any iSeries customer -- with little Web experience can easily get started working in a Web environment
 - iSeries Access for Web is simple to install and configure
 - There is no programming skills required to set it up
- Any iSeries customer -- with no training or setup on users' desktops can extend the reach of iSeries resources to your end users
 - Use customize facility to set up view ('window') to iSeries and to control access to various iSeries resources
 - All built around OS/400 user profiles
 - Uses standard HTML, uses existing HTTP/HTTPS ports

A great reason to get your iSeries into the web world

IBM System i5



Simplify your IT.

Trademarks and Disclaimers

© IBM Corporation 1994-2006. All rights reserved.

References in this document to IBM products or services do not imply that IBM intends to make them available in every country.

The following terms are trademarks of International Business Machines Corporation in the United States, other countries, or both:

AS/400	e-business on demand	i5/OS
AS/400e	IBM	OS/400
eServer	IBM (logo)	System i5
	iSeries	

Rational is redemark of International Business Machines Corporation and Rational Software Corporation in the United States, other countries, or both. Intel, Intel Logo, Intel Inside, Intel Inside logo, Intel Centrino, Intel Centrino logo, Celeron, Intel Xeon, Intel SpeedStep, Itanium, and Pentium are trademarks or registered

trademarks of Intel Corporation or its subsidiaries in the United States and other countries.

Linux is a trademark of Linus Torvalds in the United States, other countries, or both.

Microsoft, Windows, Windows NT, and the Windows logo are trademarks of Microsoft Corporation in the United States, other countries, or both.

UNIX is a registered trademark of The Open Group in the United States and other countries.

Java and all Java-based trademarks are trademarks of Sun Microsystems, Inc. in the United States, other countries, or both.

Other company, product or service names may be trademarks or service marks of others.

Information is provided "AS IS" without warranty of any kind.

All customer examples described are presented as illustrations of how those customers have used IBM products and the results they may have achieved. Actual environmental costs and performance characteristics may vary by customer.

Information concerning non-IBM products was obtained from a supplier of these products, published announcement material, or other publicly available sources and does not constitute an endorsement of such products by IBM. Sources for non-IBM list prices and performance numbers are taken from publicly available information, including vendor announcements and vendor worldwide homepages. IBM has not tested these products and cannot confirm the accuracy of performance, capability, or any other claims related to non-IBM products. Questions on the capability of non-IBM products should be addressed to the supplier of those products.

All statements regarding IBM future direction and intent are subject to change or withdrawal without notice, and represent goals and objectives only. Contact your local IBM office or IBM authorized reseller for the full text of the specific Statement of Direction.

Some information addresses anticipated future capabilities. Such information is not intended as a definitive statement of a commitment to specific levels of performance, function or delivery schedules with respect to any future products. Such commitments are only made in IBM product announcements. The information is presented here to communicate IBM's current investment and development activities as a good faith effort to help with our customers' future planning.

Performance is based on measurements and projections using standard IBM benchmarks in a controlled environment. The actual throughput or performance that any user will experience will vary depending upon considerations such as the amount of multiprogramming in the user's job stream, the I/O configuration, the storage configuration, and the workload processed. Therefore, no assurance can be given that an individual user will achieve throughput or performance improvements equivalent to the ratios stated here.

Photographs shown are of engineering prototypes. Changes may be incorporated in production models.