

IBM System i[™]

Session:

Access DB2 for i5/OS with iSeries Access

Carole A Miner
IBM Rochester
Client Integration Development
cminer@us.ibm.com

i want stress-free IT. i want control. i want an i. © Copyright IBM Corporation, 2007. All Rights Reserved. This publication may refer to products that are not currently available in your country. IBM makes no commitment to make available any products referred to herein.



Abstract

- Did you know that iSeries Access provides many options for working with information in your System i database (DB2 for i5/OS)?
- Learn how easy it is to run database requests using the programs and GUIs in Access for Web, iSeries Access for Windows, and iSeries Access for Linux. In this session, you will learn how to access the System i database through:
 - Desktop applications that utilize the .NET, ODBC, and OLE DB drivers in iSeries
 Access
 - With no knowledge of SQL or its syntax, you can find, update, add, insert, and delete information and records in a System i database.
 - Use SQL Wizards to build SQL statements and create database tables
 - Upload PC data to iSeries database through easy-to-use GUIs
 - Run predefined requests to upload or download data
 - How to create dynamic queries for other end users to run
 - Transform Query Manager and Query/400 SQL statements into browser-based statements so they can run without requiring 5250 OLTP CPW capability.



Requirements?


- Would you like to see some other features in our iSeries Access Family?
- Please submit requests for enhancements via the FITS system.
- Go to the iSeries Access home page:
- http://www.ibm.com/eserver/iseries/access/
- And click on link "Request for Design Change"

This really helps development get new functions into the planning process





Packaging & Ordering





iSeries Access Family Packaging

V5R4 5722-XW1 iSeries Access Family	V5R3 5722-XW1 iSeries Access Family	V5R2 5722-XW1 iSeries Access Family
• iSeries Access for Windows, 5722-XE1, V5R4	• iSeries Access for Windows, 5722-XE1, V5R3	• iSeries Access for Windows, 5722-XE1, V5R2
• iSeries Access for Web, 5722-XH2, V5R4	• iSeries Access for Web, 5722-XH2, V5R3	iSeries Access for Web, 5722-XH2, V5R2
• iSeries Access for Linux, 5722-XL1	• iSeries Access for Linux, 5722-XL1, V1.10	iSeries Access for Linux, 5722-XL1, V1.0
• iSeries Access for Wireless, 5722-XP1, V5R4	• iSeries Access for Wireless, 5722-XP1, V5R3	• iSeries Access for Wireless, 5722-XP1, V5R2
	HATS Limited Edition V5.0, 5724-F97-01	HATS Limited Edition V4.0, 5724-D34-01
		WebSphere Host Publisher, 5724-B81, V4.0 and V4.01
	V5R3 customers not wanting to upgrade to i5/OS V5R4 but want the new V5R4 iSeries Access Family clients can order no-charge Feature No. 2648 of Product No 5722-XW1.	Formerly: V5R2 customers not wanting to upgrade to i5/OS V5R3 but want the new V5R3 iSeries Access Family clients can order no-charge Feature No. 2647 of Product No 5722-XW1.



Desktop Requirements



iSeries Access for Web is		
installed and runs on		
System i. It requires a		
browser to be running on		
end user desktop		

- Internet Explorer 6.0 with Service Pack 1 (Windows)
- Netscape 7.0 (Windows® and Linux)
- Netscape 4.7 (AIX®)
- Opera 7.54 (Windows® and Linux)
- Mozilla 1.7 (Windows, Linux, and AIX)
- Mozilla Firefox 1.0.2 (Windows and Linux)

iSeries Access for Windows must be installed and running on one of the following operating systems

- Microsoft Windows XP Professional
- Microsoft Windows XP Tablet
- Microsoft Windows 2000
- Microsoft Windows 2003 Server
- Microsoft Terminal Server Edition (MTS) on any of above O/Ss. It supports Citrix, thus can be used from Thin Clients
- Microsoft Windows Vista (12/22/06)

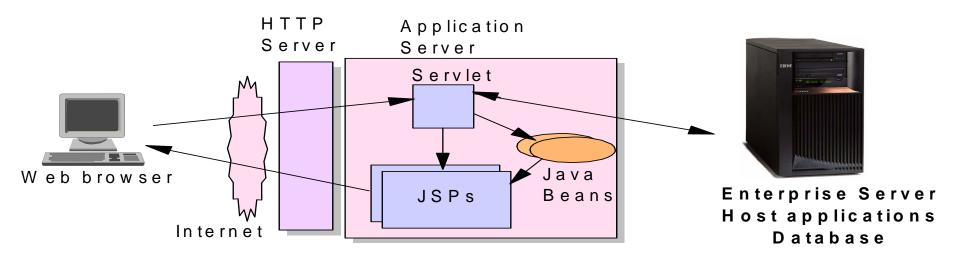
iSeries Access for Linux must be installed and running on one of the following operating systems

- Linux on Intel processor
- Linux on Power PC
- System i Logical Partition
- SuSE SLES 9 (required for 64-bit version)
- 3-tier environments
- Virtual Network Computing (VNC)
- Linux Terminal Server Project (LTSP)



Server Requirements

iSeries Access for Web requires HTTP and a web application server to be running on System i



Tier 1 Tier 2 Tier 3



iSeries Access for Windows and iSeries Access for Linux have no special requirements for System i



Security and Administrative differences between the products





Security – Access to iSeries Database

All database requests in iSeries Access for Windows, iSeries Access for Web, and iSeries Access for Linux flow through the iSeries Access Database Server

All objects on the server, including SQL objects, are managed by the system security function

- Most IBM SQL operations go through the iSeries Database DB Host Server and use the QIBM_QZDA server exit point.
- This includes Data Transfer,
 ODBC, .NET, parts of OLE DB,
 and some functions of the Toolbox
 (JDBC including Access for Web).
- See: http://publib.boulder.ibm.com/iseri es/v5r2/ic2924/index.htm?info/sql p/rbafymst324.htm

iSeries Access
Database Server

- I5/OS Object Level Security
- Exit Programs

Database and Source Physical Files

Exit Programs

- Exit programs written for the QIBM_QZDA NDB, ROI, and SQL exit points may help to restrict certain users from accessing specific files.
- Configured with WRKREGINF on the iSeries
- Given the SQL statement sent from the client application (Data Transfer). Statements may be rejected by the user exit program
- May be written in a variety of host languages



Control Use of Functions

iSeries Access for Windows

- Can restrict user access to Data Transfer functions through:
 - Application
 Administration
 (iSeries Navigator),
 and/or
 - Microsoft Policies using Microsoft Policy Editor and iSeries Access for Windows Policy Template (CWBADGEN)

iSeries Access for Web

- Can restrict user access to Database functions through:
 - Policy Customization

iSeries Access for Linux

No additional controls

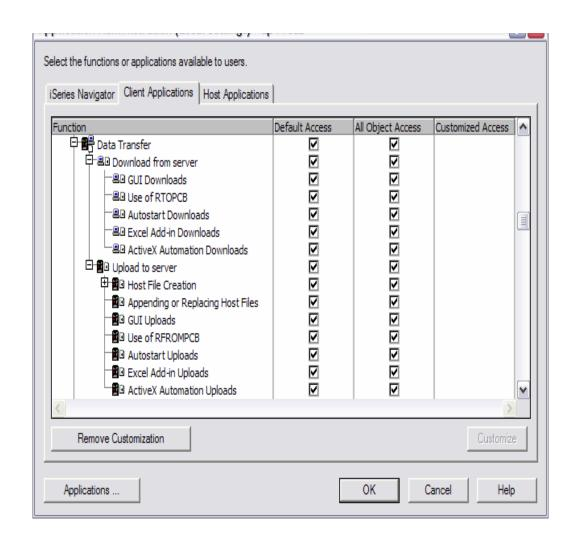




Application Administration

iSeries Access for Windows

- Control access to Data
 Transfer functions by i5/OS
 User Profiles (specific users, groups of users, all users...)
- Application Administration is accessed via iSeries Navigator.
 - Click on System i name, then right click.
 - Pulldown has Application
 Administration.
 - Can also access in User
 Profiles via iSeries Navigator



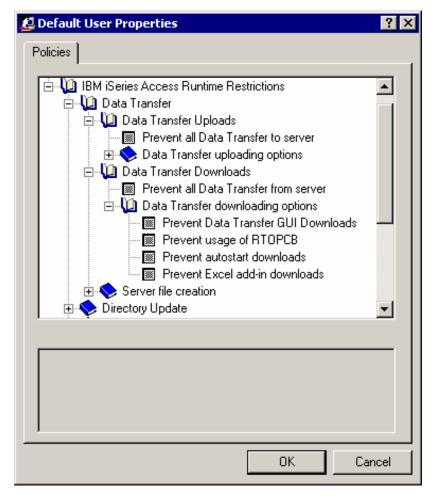


Microsoft System Policies (old way)



- Data Transfer From iSeries Limiting downloads
 - Prevent usage of Data Transfer From iSeries
 - Prevent usage of Data Transfer GUI
 - Prevent usage of RTOPCB command
 - Prevent autostart uploads
 - Prevent usage of Excel-Add In
- Limiting users to only autostart downloads will help to prevent them from modifying transfer requests and keep them from downloading any file they have read access to on the System i

Controlling Access via Policies



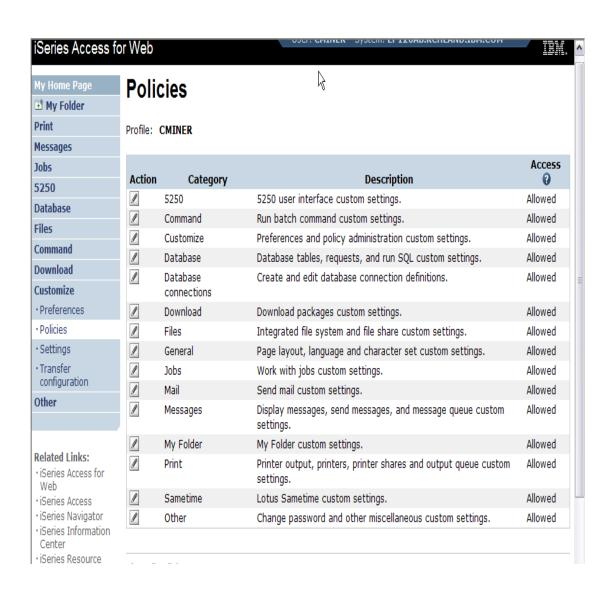
iSeries Access for Windows



Policies

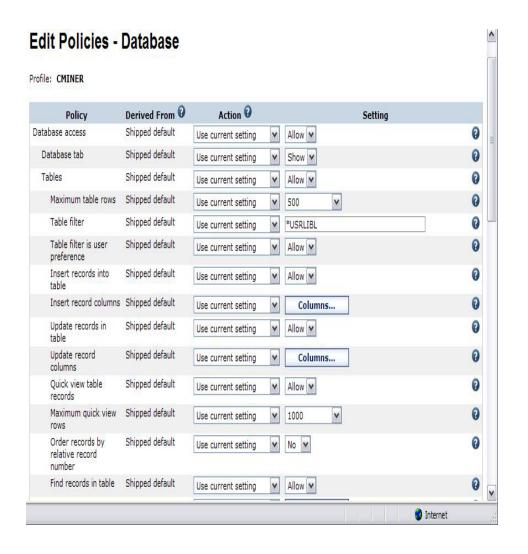
iSeries Access for Web

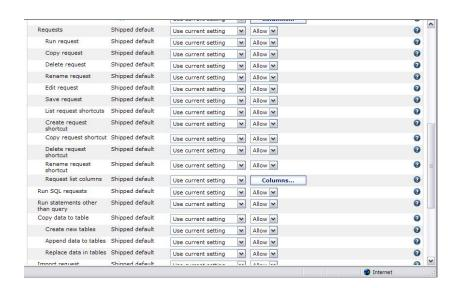
- Control Access to Database functions by restricting access to iSeries Access for Web functions.
- Restrict by specific user, groups of users, all users
- Requires SECADM authority to use
 - a non-SECADM user can be granted the rights to administer iSeries Access for Web

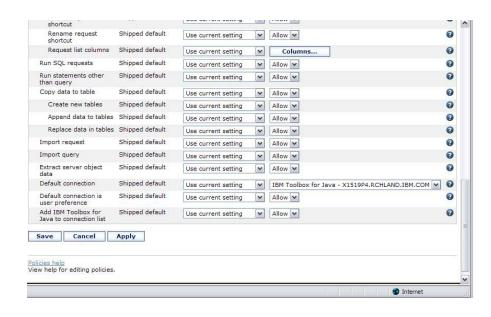




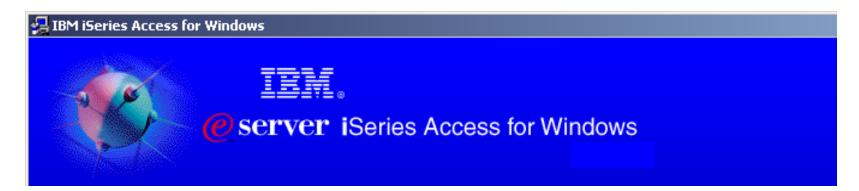
All the Policies that can be set for 'Database' functions











iSeries Access for Windows 5722-XE1 V5R4

15



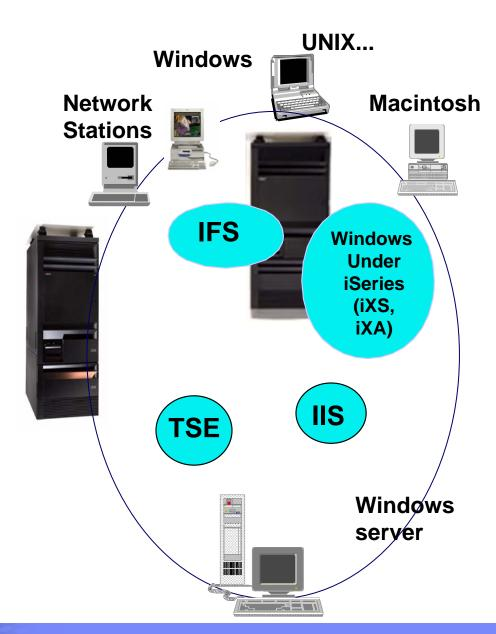
www.ibm.com/eserver/iseries/access/windows

i want an i. © 2007 IBM Corporation



Supports Microsoft operating environments...

- Microsoft Transaction Services (MTS)
 - example, an Auction House application where may need to back out transactions (ie, 2-phase commit)
- Terminal Server Edition (TSE)
 - iSeries Access runs on a Windows server, and enables multiple simultaneous users (such as Network Stations, DOS, Unix, or Macintosh) work with System i resources
- Internet Information Services (IIS)
 - Provides a Web application infrastructure for Windows Servers. iSeries Access runs on server, and fulfills requests for System i data (ie, ODBC, OLE DB, etc)





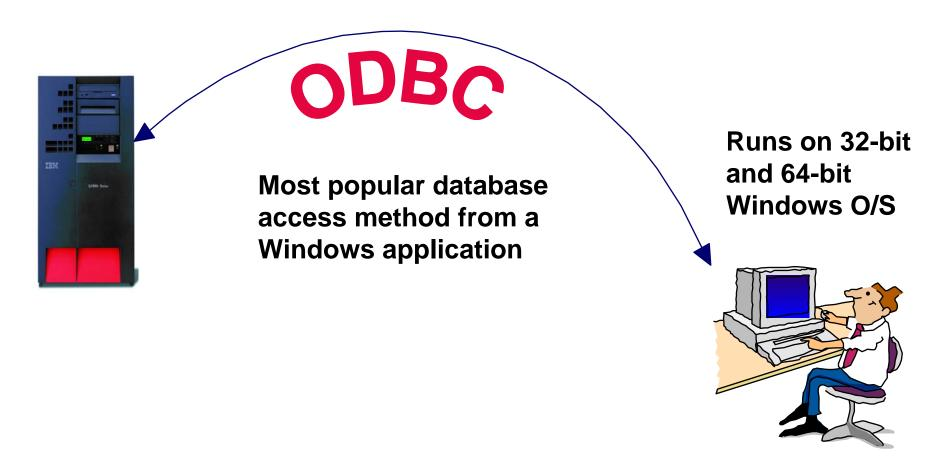
iSeries Access for Windows - Middleware

Middleware	Where it fits	Value to System i
System i ODBC driver	 Industry-standard Windows database access method. Supports Microsoft V3.0 specification. 	Access to DB2 for i5/OS
System i OLE DB provider (driver)Visual Basic Wizards	 Microsoft's universal data access standard interface for Windows applications working with relational and non-relational data. Supports OLE DB 2.5 Can use ADO 2.2 and 2.5 	 Access to DB2 for i5/OS Can use i5/OS Data queues, Remote Commands, Stored Procedures, Distributed Program Calls VB Wizards can be used with System i OLE DB provider
	Can use VB 6.0	•
.NET Data provider called IBM.Data.DB2.iSeries	 Microsoft .NET Framework is a platform for building, deploying, and running Web Services and applications 	 Enables applications using Microsoft's .NET framework to access DB2 for i5/OS databases
 Data Queues Remote Commands Stored Procedures Distributed Program Calls SQL APIs Data Transfer APIs 	 Active X Automation Controls & Objects i5/OS programming interfaces 	 Works with i5/OS Data queues, Remote Commands, Stored Procedures, Distributed Program Calls Access to DB2 for i5/OS
PC5250 enablers	 Includes ActiveX controls Industry-standard EHLLAPI, WinHLLAPI, DDE for code conversion. 	 For 5250 applications ENPTUI for enhanced 5250 datastream functions

18



System i ODBC Driver



Compliant with Microsoft ODBC Version 3 specification

 PC applications can now take advantage of new functions included in the 3.5 Specification.



ODBC Enhancements – V5R4, V5R3, V5R2

V5R4 Enhancements	V5R3 Enhancements	V5R2 Enhancements
 Requires i5/OS V5R4 128-byte column names Maximum SQL statement lengths of 2,097,152 bytes or 1,048,576 characters Support for IBM Enterprise Workload Manager (eWLM) correlator Support for lock sharing between loosely coupled transactions OS/400 V5R2 or later Improved support for delimited names 	 Supports BINARY / VARBINARY data types Supports UTF-8 / UTF-16 data Supports increased precision of decimal numbers Enhanced MTS support ANSI / ISO (American National Standards Institute / International Standards Organization) Core Level SQL standard of 1999 	 64K SQL Statements Additional descriptor information MTS Support (actually shipped in V5R1)



System i OLE DB Provider



OLE DO

Microsoft-recommended Access for 32-bit Windows applications Runs on 32-bit and 64-bit Windows O/S

- Record level access
- Data Queues
- Stored Procedures
- SQL
- Remote Commands
- ODBC

20



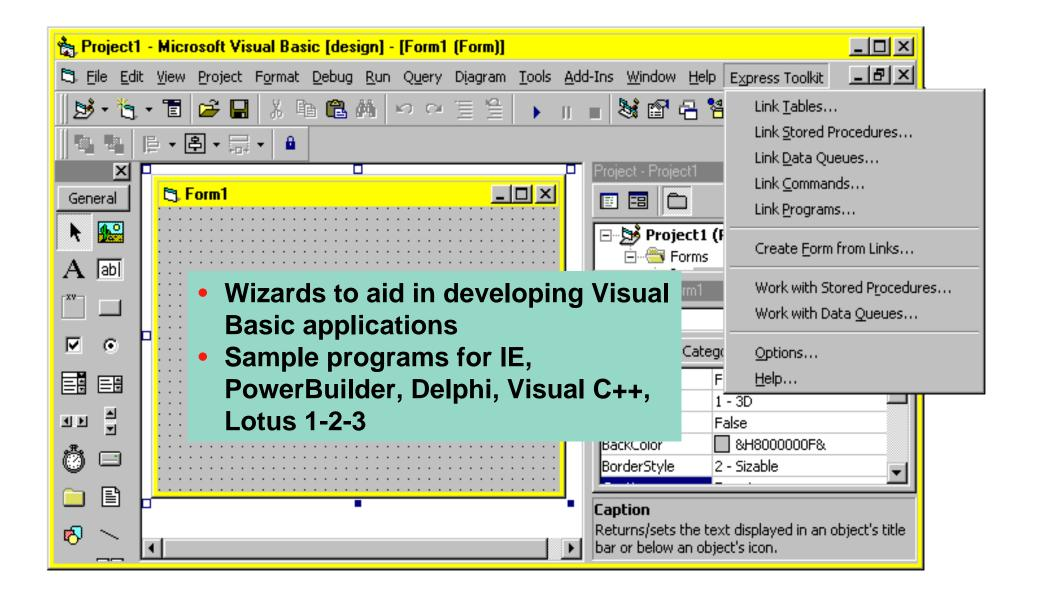
plus add-ins for Visual Basic

OLE DB Provider supports OLE DB 2.5





Visual Basic Programming Aides



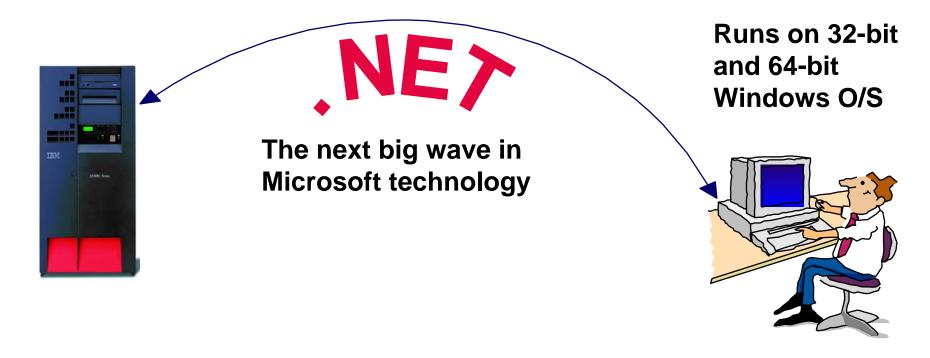


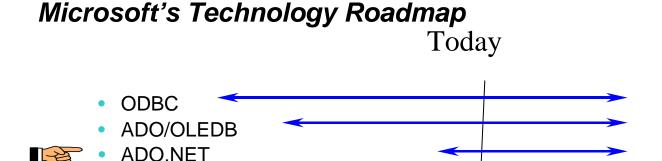
OLE DB Enhancements – V5R4, V5R3, V5R2

V5R4 Enhancements	V5R3 Enhancements	V5R2 Enhancements
Requires i5/OS V5R4 • 128 byte column names • Maximum SQL statement lengths of 2,097,152 bytes or 1,048,576 characters • Support for IBM Enterprise Workload Manager (eWLM) correlator	 New SQL-only provider (IBMDASQL) SQL commitment control using IBMDASQL MTS support using IBMDASQL SQL Custom blocking in SQL SQL data compression SQL package support New Record-Level Access-only provider (IBMDARLA) Record-level access support for forward-only cursors and blocked reads using IBMDARLA 	 Custom properties added Force Translate (translate CCSID 65535 data) Default Collection Catalog Library List Convert Date Time To Char Supports updatable cursors for the SQL dialect Supports ROW-ID 64K SQL Statements Additional descriptor information Is thread safe OLE DB provider work with Windows products, such as: Visual Basic 6.0 OLE DB controls
OS/400 V5R2 or later • System naming and library list • Improved support for delimited names	 Supports updatable cursors for the SQL dialect Database BINARY and VARBINARY data types 	and wizards - ADO 2.5 – ships with Microsoft Windows 2000 - ADO 2.1 - ships with Microsoft IE



System i .NET Provider





The .NET provider is named IBM.Data.DB2.iSeries. It allows applications using Microsoft's .NET framework to access DB2 for i5/OS databases. For complete documentation of the .NET Data Provider, see IBM DB2 UDB for iSeries .NET Provider Technical Reference.



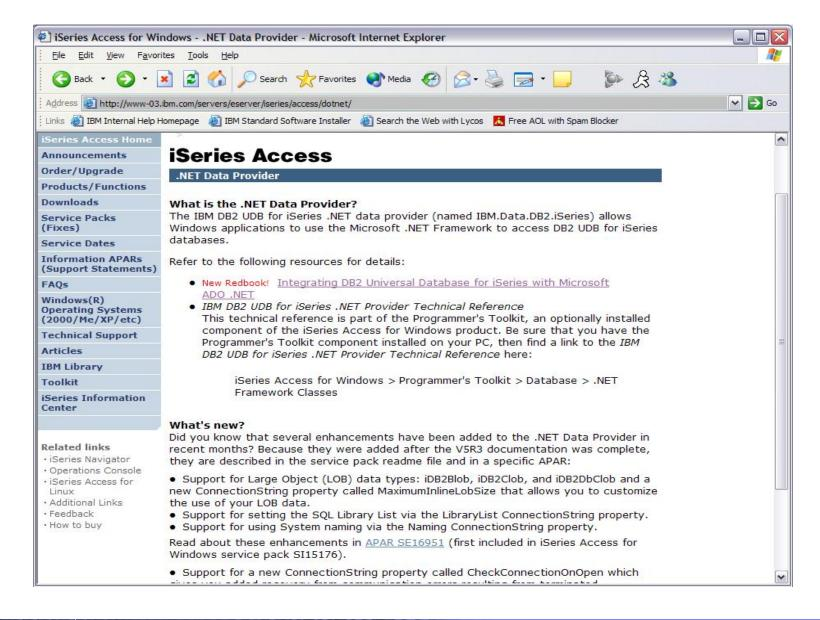
.NET Enhancements – V5R4, V5R3

V5R4 Enhancements	V5R3 Enhancements
 System naming and library list Support for LOB data types Support for multiple active result sets per connection Customizable String processing for Char for Bit Data, Date, Time, Timestamp, Decimal, and Numeric data types Support for IntelliSense Additional sample programs Improved support for delimited names 	 SQL (INSERT,UPDATE, DELETE) Commitment Control Connection Pooling SQL naming Unicode Tracing Threads IASPs (multiple databases) Stored Procedure Support I5/OS-specific Properties
 Requires i5/OS V5R4 128 byte column names Maximum SQL statement lengths of 2,097,152 bytes or 1,048,576 characters Support for IBM Enterprise Workload Manager (eWLM) correlator 	 User-Defined Types Supported later via SP SI15176 System Naming (/) Library List Large Objects (LOBs)



Redbook on .NET Data Provider

www.ibm.com/eserver/iseries/access/windows





Data Transfer

- Copy Data to i5/OS database
- Copy Data from i5/OS database



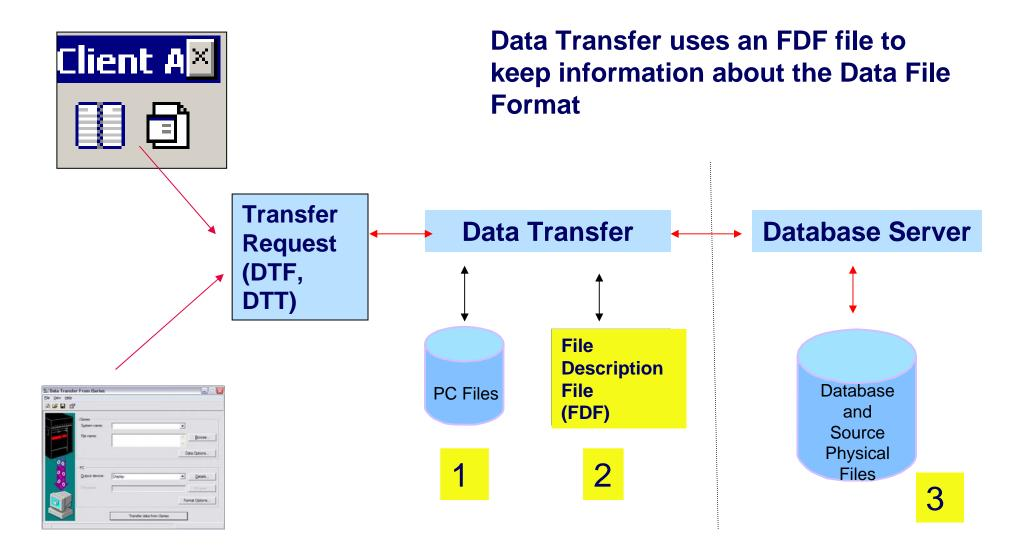






Data Transfer Structure

iSeries Access for Windows





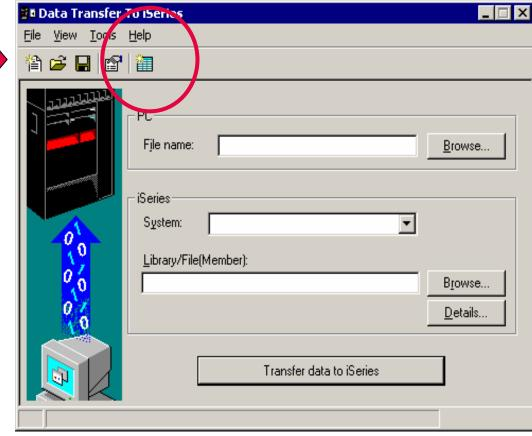
Create DB2 for i5/OS Database File - Wizard

iSeries Access for Windows

 You start the 'Create iSeries Database File' wizard by selecting it from the Tools menu or by clicking on its icon in the toolbar



- Plan ahead by increasing lengths if necessary.
- Do not include character and numeric data in the same column.





'Create iSeries Database File' Wizard

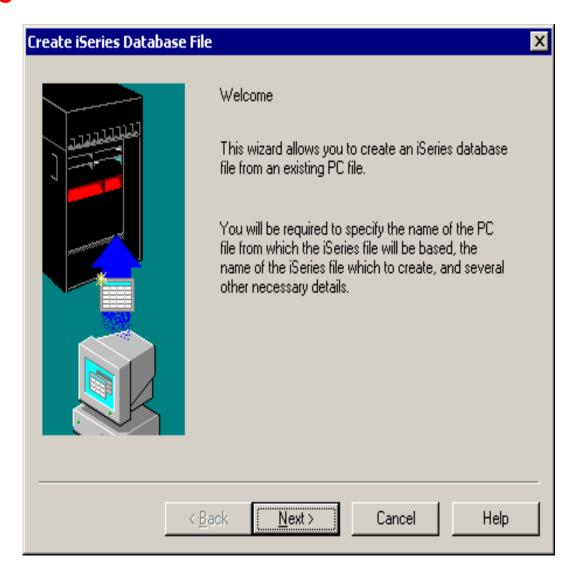
iSeries Access for Windows

The wizard creates:

- A File Description File (FDF)
- A Database file on the server

The wizard does not do the actual data transfer to System i

29



i want an i. © 2007 IBM Corporation



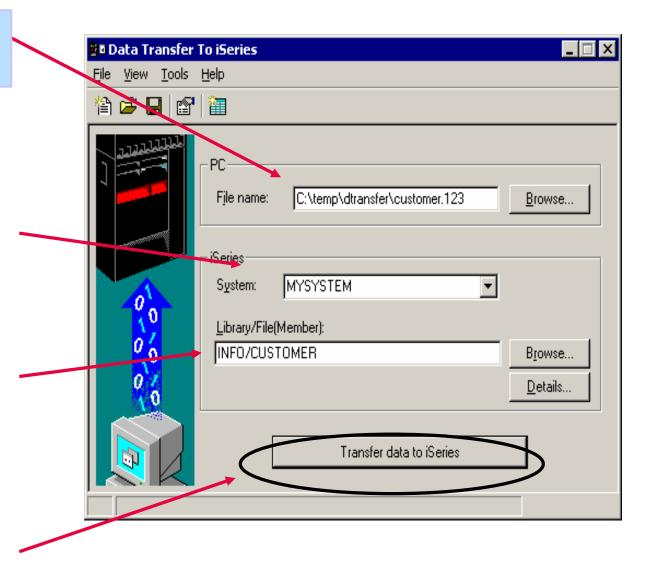
Create Data Transfer Upload Using GUI

The PC file name

The System i where the file was created

The Library/File name of our new file

Click to transfer data to your new file

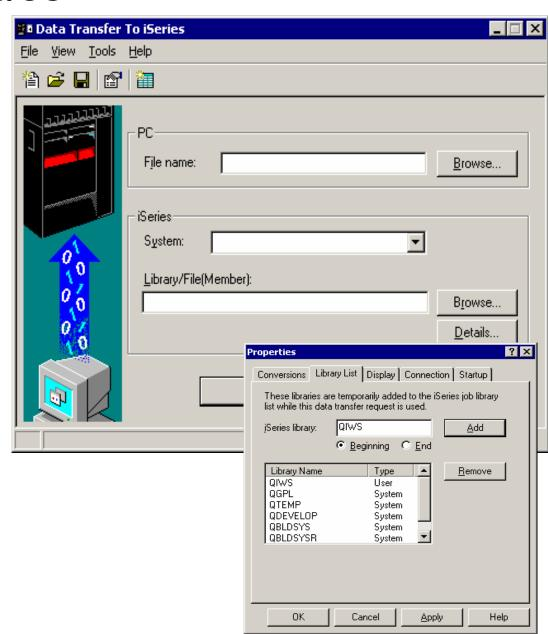




Transfer Data to DB2 for i5/OS

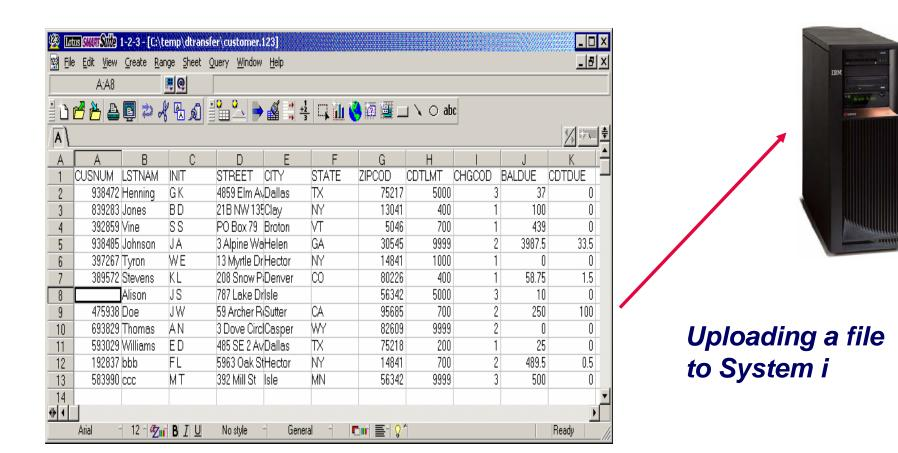
Step through the wizard's GUI panels and:

- Set up the library list
- Select the PC file that contains your data
- Select the PC file type
- Select the File Description File (FDF)
- Change Data Format Options (best to skip this panel)
- Scan PC File
- View results of the Scan PC
 File function
- View Field Details panel
- Select the System i Name





Creating a Basic Data Transfer



Library: INFO

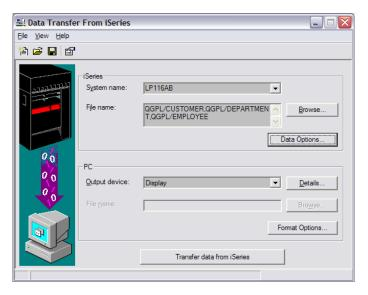
Table: CUSTOMER

i want an i.

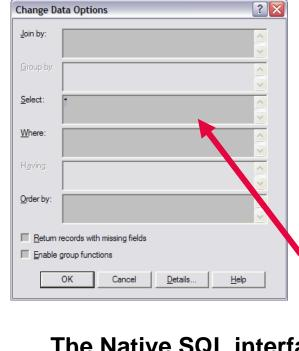


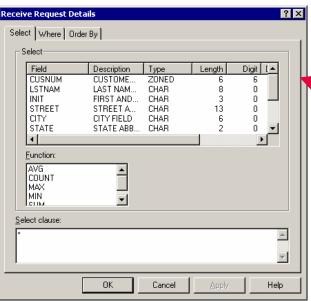
Data Transfer from DB2 for i5/OS

GUI for building SQL Queries



Click the Data Options button to start the Data Transfer Query Builder.





The Query Builder

- Lets you generateSQL queries without knowing SQL
- Can do Joins, Groups, and Conditional Grouping
- Builds SELECT statements

The Native SQL interface allows you to type in a free form SELECT statement.

A list of files and columns in those files are provided to help you build your statement



Microsoft Excel Add-in Support

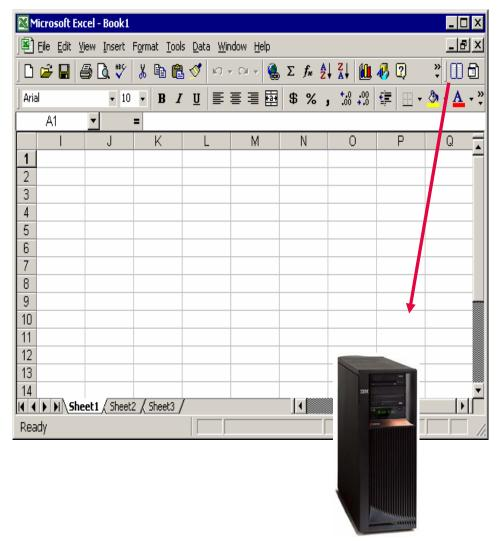
Add-ins are provided for both 'Downloading' and 'Uploading' data to/form Microsoft Excel spreadsheets and the DB2 for i5/OS database

Works with:

- Microsoft Excel 97
- > Excel 2000
- > Excel XP

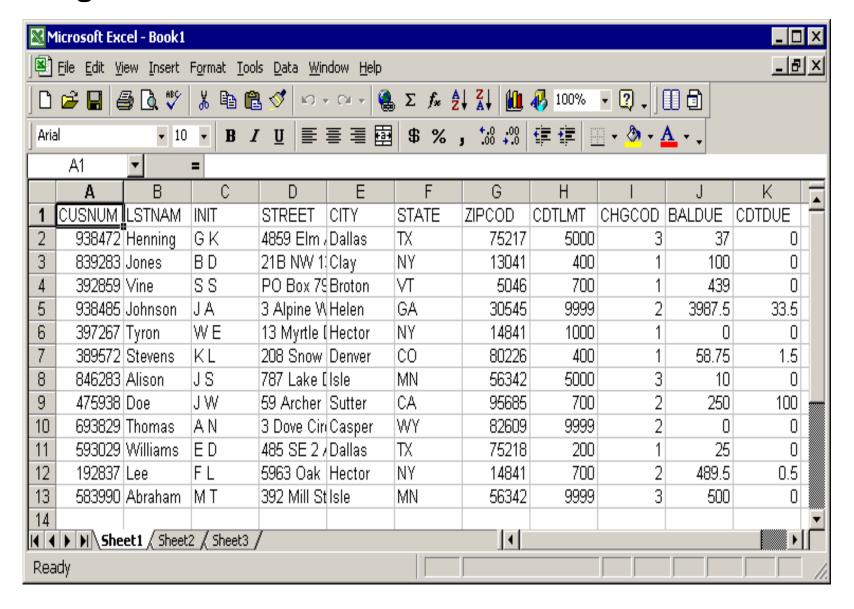
Use these add-ins by clicking on the Data Transfer upload or download buttons on the Excel toolbar







Viewing the results in Excel





Batch Transfer Command Interface

RTOPCB

Does batch data transfers from System i to PC

RFROMPCB

Does batch data transfers from PC to System i

RXFERPCB

- Does batch data transfers from System i to PC
- Does batch data transfers from PC to System i



RTOPCB Example

Data Transfer from DB2 for i5/OS: Batch transfer command interface

RTOPCB [/S] [[/I] [filename [/C] [...]] | [[I] /F list file]]

/S Show transfer statistics.

filename An iSeries to PC transfer request (.TTO or .DTF),

Rumba (.RTO), or Windows 3.1 (.DT) file transfer

request.

/C Process next file independent of previous file.

/I Ignore warnings.

/F Process files within list file (one filename per line).

list file A file containing a list of transfer files to process.

Examples:

RTOPCB c:\temp\test.tto

RTOPCB /S c:\temp\test.tto /C c:\temp\trans.dtf

RTOPCB /S /F c:\temp\transfer.dtf



RFROMPCB Example

Data Transfer to DB2 for i5/OS: Batch transfer command interface

RFROMPCB [/S] [[/I] [filename [/C] [...]] | [/I] [/F list file]]

/S Show transfer statistics.

filename A PC to iSeries file transfer request (.TFR or .DTT),

Rumba (.RTO), or Windows 3.1 (.DT) file transfer request.

/C Process next file independent of previous

file.

/F Process files within list file (one filename per line).

list file A file containing a list of transfer files to process.

Examples:

RFROMPCB c:\temp\test.tfr

RFROMPCB /S c:\temp\test.tfr /C c:\temp\trans.dtt

RFROMPCB /S /F c:\temp\transfer.dtt



RXFERPCB Example

Data Transfer between PC and DB2 for i5/OS: Batch transfer command interface

RXFERPCB request userID password

- request Fully qualified file name of any iSeries Access upload or download request of type .DTF, .DTT, .TTO, or .TFR.
- userID A valid i5/OS user profile for the system specified in the request.
- password A valid password for the specified user profile.

Examples:

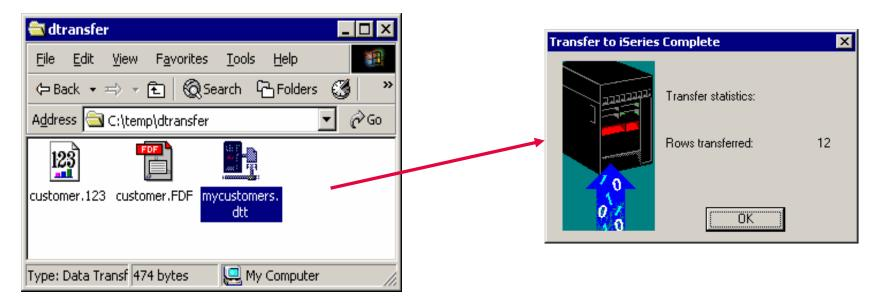
39

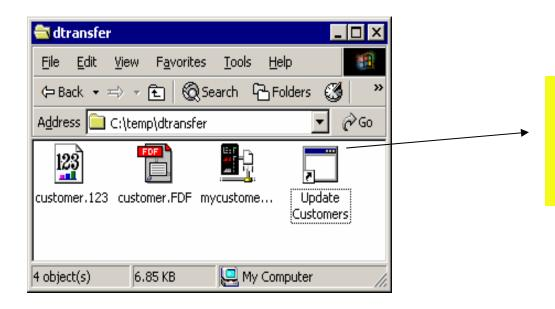
RXFERPCB c:\temp\upload.dtf myuserid mypassword RXFERPCB c:\temp\download.dtt myuserid mypassword



Run Data Transfer by Clicking an Icon

Double-click on an icon





Data can be uploaded with no prompt to user



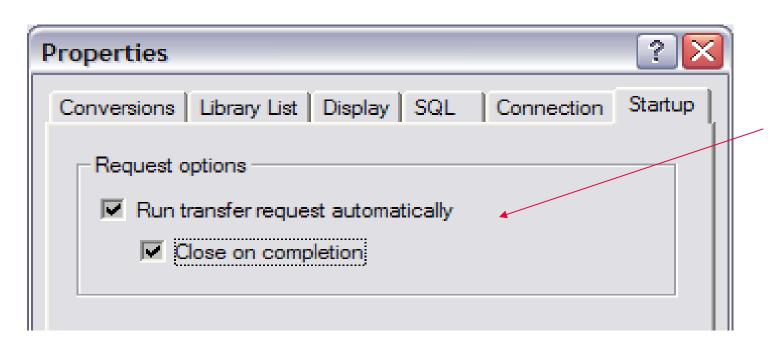
Auto-run/auto-close support

Use the Properties panel to set up Auto-Run and Auto-Close.

You get to it by getting into the Data Transfer program, then selecting File --> Properties

The options:

- Allow transfer requests to run automatically when opened
- Allow transfer requests to close after the transfer has completed



If you select both options, then it will run without user intervention

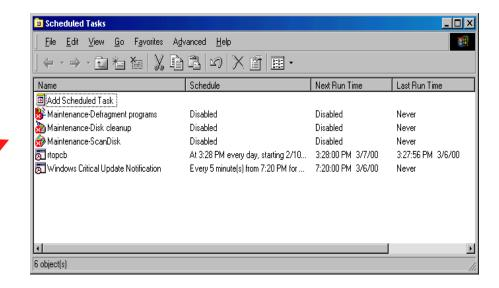


Scheduling a Data Transfer Request

- Use Access for Windows Batch Commands to create the appropriate Data Transfer request
- Using Microsoft Windows Scheduler, you could schedule iSeries Access for Windows Batch Transfers to run without user intervention

RTOPCB can now be scheduled to run at a given date and time







Data Transfer ActiveX Automation Objects



What are Active X Automation Objects?

- ActiveX Automations are re-usable objects that reside on your Windows PC.
- Many times they can be used to run an application by "remote" with a program or script.
- They work similarly to Object Linking and Embedding (OLE), used for things like inserting an Excel spreadsheet into a WordPad document. Not just cutting and paste, actually "linking" the spreadsheet into the document.
- ActiveX objects work much like this, except in the programming world.

What can they do for me?

- ActiveX automations can be used to quickly and easily perform many tasks with little or no user intervention.
- For example, a program may use the Automations for Microsoft Excel to perform various data calculations without ever bringing up the Excel interface.
- ActiveX automations can be used to create new custom interfaces over applications that have ActiveX automations.
- A few examples are Microsoft Office products, Internet Explorer, the PC5250 emulator, and various iSeries Access for Windows functions.



Data Transfer ActiveX Automation Objects

ActiveX automations are supported by many programming languages including:

- Visual Basic
- Visual Basic for Applications (used by Microsoft Office)
- Visual Basic Script (used in web pages and the PC5250 emulator)
- > C++
- Java
- Lotus Script
- Many other applications and development environments

You must write program code to use these objects. Or allow some development tool to write the code for you.

You can find information on the iSeries Access for Windows ActiveX automation objects in the iSeries Access for Windows Toolkit under the ActiveX section of the Database portion of the Toolkit documentation.

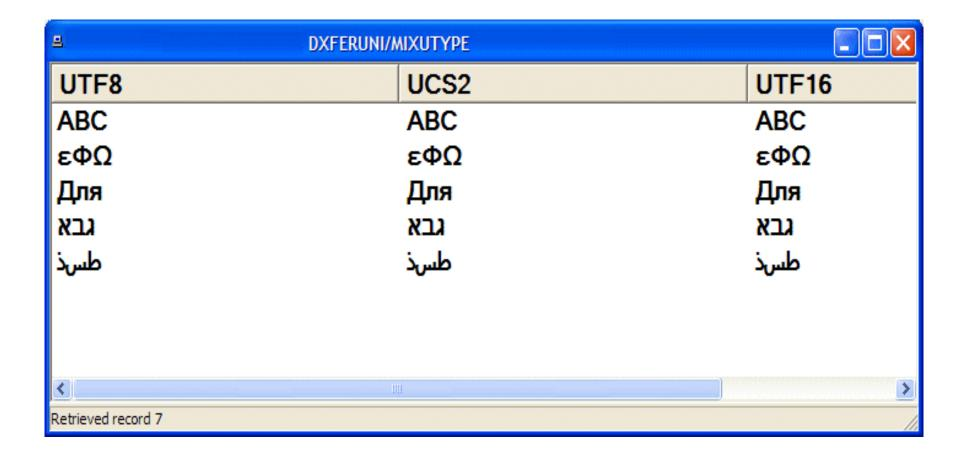


Data Transfer Enhancements – V5R4, V5R3, V5R2

V5R4	V5R3	V5R2
Enhancements	Enhancements	Enhancements
 Support MS Excel XML Spreadsheet format Support 128-byte column names Support PC selection of an independent auxiliary storage pool (IASP) Support creating and overwriting empty query result sets Improved support for delimited names (requires V5R4 SP1) 	 Unicode enablement / New Unicode text file type — Support UTF-8 and UTF-16 data in DB2 database tables Support larger decimal precision Support BINARY and VARBINARY SQL data types Support most recently used request list and last directory in Excel Add-in Date/Time fields recognized by Data Transfer and now stored on DB2 for iSeries as 'date or time' field. Option to convert numeric to character when transferring to iSeries DB Support data compression for faster transfers 	 Support for uploading more than 256 columns of data to a database file Add-ins for Excel to upload data directly from spreadsheet Support Excel V7 (BIFF7) and V8 (BIFF8) file formats. (Excel 97 and 2000 use V8 file formats) Support Lotus 123 V9 file format (with 65,536 rows) Support numeric cells within formula (Excel, Lotus 123) Support new i5/OS database functions



Example of Unicode Enablement – UTF8 and UTF16

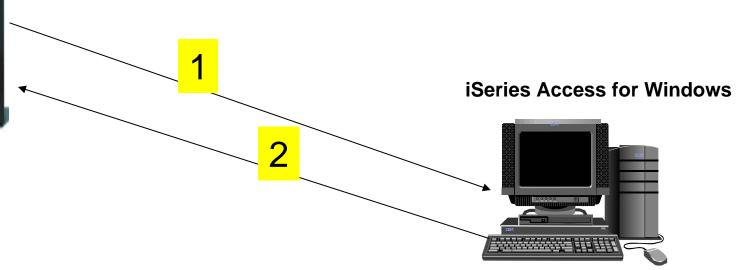




Incoming Remote Command (IRC)

➤ RUNRMTCMD is used to run a PC command from the i5/OS command line in a 5250 session

➤ Since it is a CL command RUNRMTCMD may also be run from a CL program running on a server



CWBRXD is the name of the program that provides and controls the Incoming Remote Command (IRC) function

- RXD in the name stands for Remote execution Daemon
- The terms CWBRXD and IRC are used interchangeably



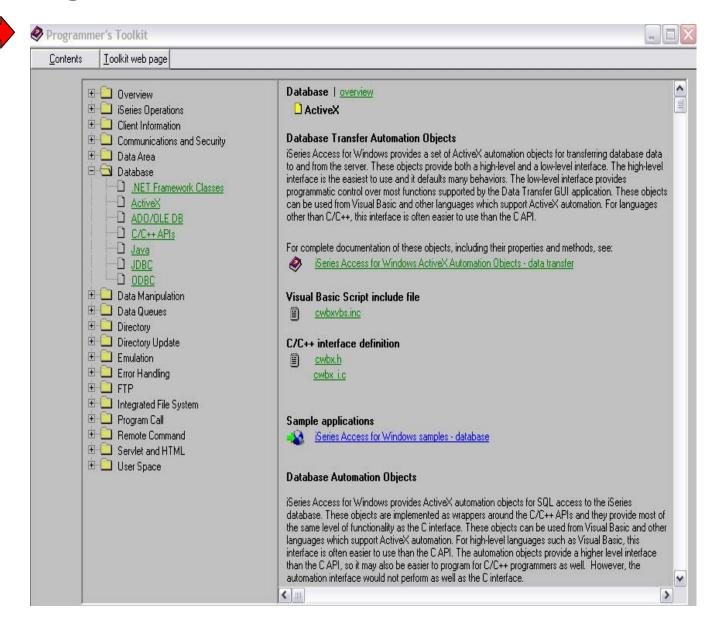
V5R4	V5R3
The remote	A new option: /loadprof
program interfaces	Allows commands to have access to the user-specific registry and environment variable settings while they are running
(CWBRC.H) that run on the PC have been changed to allow a more complete list of job messages to be returned.	 Some commands require setting this option in order to work properly
	 This option can be saved on the Incoming Remote Command tab of iSeries Access for Windows Properties, where it is called Load user profile when command run in user contex
	For further information regarding this new option, refer to the CWBRXD and Incoming Remote Command topic in the User's Guide (use this path: Start > Programs > IBM iSeries Access for Windows > User's Guide

- The Incoming Remote Command function runs a command on the Windows PC and then routes any text output that is generated by the command back to the requesting system.
- Commands are sent to the Windows PC in the format of commands that are typed on a Windows command prompt
- The output that would normally appear in that command prompt is sent back to the requesting system
- If the command produces no output, a no output message is sent instead.
- When a command is sent from a remote system, a message is logged in the iSeries Access for Windows
 history log. The message information that is logged identifies the system and user ID that sent the remote
 command, the text of the command that was sent, and whether or not the command could run. If no user ID is
 specified with the command, no user ID is logged.



iSeries Access - Programmer's Toolkit

- Installable option of Access for Windows
- Included in the icon group for Access for Windows
- Contains sample programs, and documentation
- Also contains links to header files and Windows Help files installed on your PC
- Has Internet links to more sample programs, documentation, and other helpful information






iSeries Access for Linux

Native Linux solution

- Runs on both Intel and Power PC or in System i logical partition (LPAR)
- 32-bit version
 - i386 and PowerPC
- 64-bit version
 - x86-64 and PowerPC
- Works with V5R1 and later

9,000+ downloads to-date



www.ibm.com/eserver/iseries/access/linux



Two different versions available

32-bit -

V1.14 - available May 11, 2006

- 5250 emulation
 - Kerberos and Single Sign-On (SSO).
 - Works with Linux Terminal Server Project (LTSP)
 - Work with Virtual Network Computing (VNC) via -STAND_ALONE command line option.
- ODBC driver (32-bit)
- Extended Dynamic Remote SQL (EDRS)
- New support for:
 - DBCS conversion updates
 - New DBCS ibm5250 command line option (-USE-CP5035)

64-bit -

V5R4 available July 7, 2006

- Requires the iSeries
 Access for Linux 32-bit
 product to be installed first.
- -ODBC driver (64-bit)
- Extended DynamicRemote SQL (EDRS)driver

Both versions include a new toolkit with header files for building custom applications.



Redbook 'Linux on i5 Implementation'

This IBM Redbook helps companies plan, configure, and install Linux on i5

- It discusses the migration issues of Linux from previous System i to i5.
- It covers various helpful topics of administrations, operations, and tips and techniques.
- It also covers iSeries Access for Linux (topics ODBC driver and 5250 emulation features, and iSeries Access for Web Download function).

Table of Contents

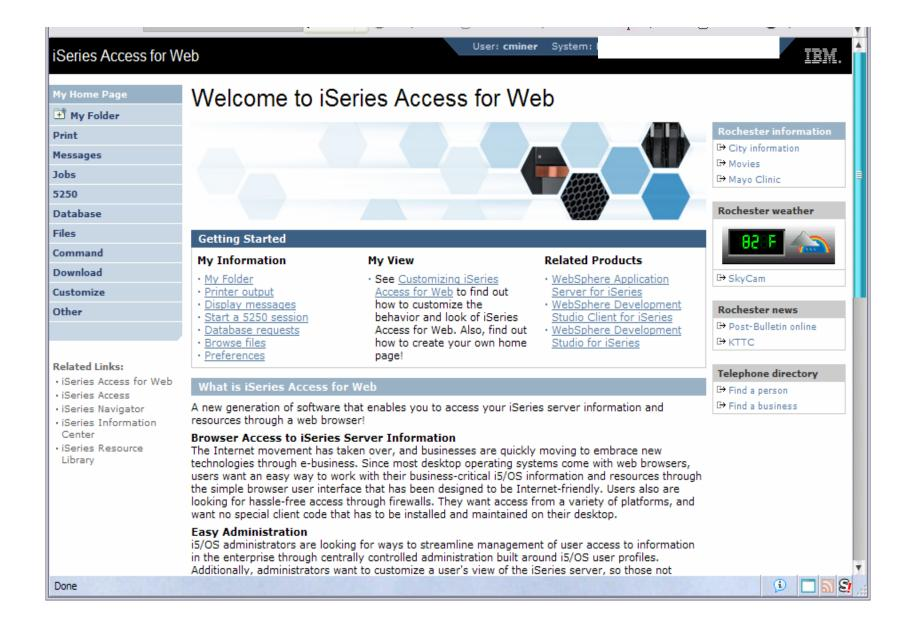
- -Chapter 1. Introduction to Linux on i5
- -Chapter 2. Linux partition planning guide
- Chapter 3. System configuration
- Chapter 4. Linux installation
- Chapter 5. Administration and operations
- -Chapter 6. Migrating your Linux partition to IBM i5
- Chapter 7. iSeries Access for Linux

New guide for shops looking to plan, configure, and install Linux on i5.

To obtain this Redbook, visit http://www.redbooks.ibm.com/abstracts/sg246388.html.



iSeries Access for Web - V5R4





Functions you can perform with iSeries Access for Web 5722-XH2, V5R4

Print

- Printer output
- PDF Printer output
- Printers
- PDF Printers
- Internet Printers
- Internet Printer Shares
- Printer shares
- Output Queues

5250

- Active Sessions
- Start 5250 Session
- Configured Sessions
- Bypass Sign-on

Files

- Browse Files
- File Shares

Messages

- Display Messages
- Send Messages
- Sametime
- Operator Messages
- Message Queue

Database

- Tables
- My Request
- Run SQL
 - Open Office Formats
- Copy Data to Table
- Import Requests
 - iSeries Access for Windows
 - Query Manager
 - Query/400
- Extract Server Data

Download

My Personal Folder

Jobs

- User Jobs
- Server Jobs

Customize

- Preferences
- Policies
- Settings

Commands

- Run commands
- My commands
- Search

Other

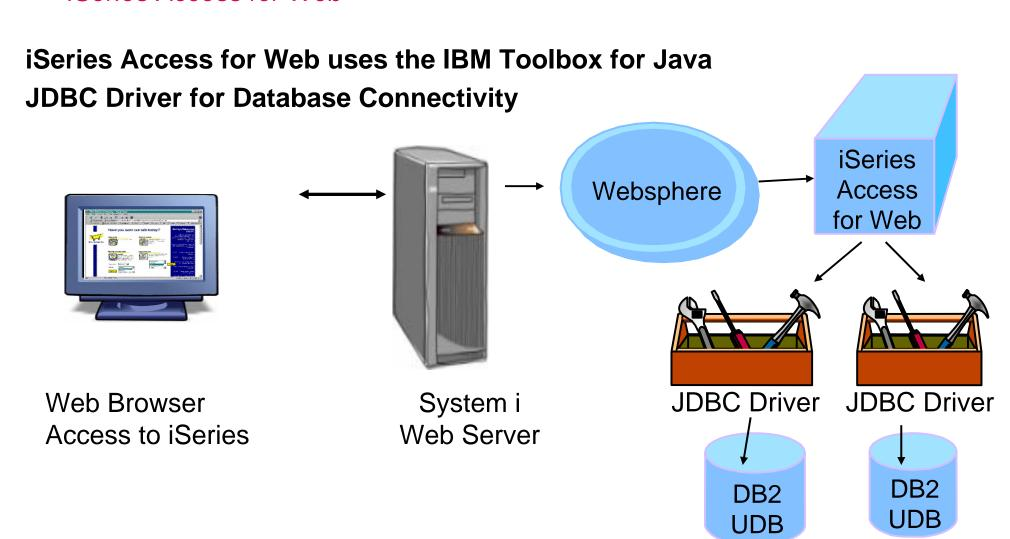
- Bookmarks
- Change Password
- Connection Pool
- Status
- Trace



Database Overview

iSeries Access for Web

55





iSeries Access for Web – Database Functions

Access database tables on your iSeries server with iSeries Access for Web.

Tables

- View a list of database tables on your iSeries server.
- Perform actions on these tables without having knowledge of SQL and its syntax.
- View the contents of a table in a paged list, using the Quick view action.
- Add and update records in a table using the Insert and Update actions.
- Create your own customized SQL request for a table using the Run SQL action.
- Create your own customized copy data request for a table using the Copy data to table action.

My requests

- · View a list of previously saved requests.
- Run or Edit requests from this list.
- . Manage lists using the Copy, Delete, and Rename actions
- Create and manage shortcuts to requests

Run SQL

- Run SQL statements dynamically.
- View output as a paged list or in a popular file format, like Microsoft Excel or Lotus 1-2-3. (Output
 format depends on how you have your browser configured and whether the browser can locate a
 plug-in for the output type you choose.)
- Customize how data is returned by setting options specific to the output type.
- Build SELECT statements using an SQL Wizard.
- Save requests for repeated use.

Copy data to table

- Copy existing data files from your PC to a database table on your iSeries server.
- These data files can be in many popular file formats, including Microsoft Excel and Lotus 1-2-3.
- Replace the contents of a table or add data to an existing table.
- Create a new database table based on the contents of a workstation file.
- Save requests for repeated use.

Import request

- Import Client Access Data Transfer upload and download requests into iSeries Access for Web copy data and SQL requests.
- Imported requests are automatically converted to iSeries Access for Web format.
- Run and edit converted requests on your iSeries server just like other copy data and SQL requests.

Import query

- Import queries generated by Query for iSeries and DB2 UDB for iSeries Query Manager.
- Imported queries can be saved into iSeries Access for Web database requests.
- Run and edit converted queries on your iSeries server just like iSeries Access for Web SQL requests.

Extract server data

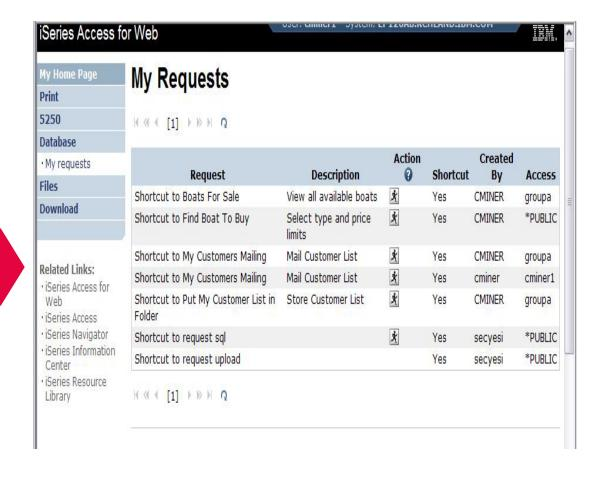
• Extract server object information into a database table.



My Requests

Administrator creates queries or upload requests for end users to run.

- Selected Users are then given access to run these selected data requests
- They're only given access to run those necessary to perform their job



These are called Shortcuts

i want an i.



Static Requests

Run a pre-built query or upload

 Example is a Query that is set up to display up to 500 entries

This query could be set up to:

- Be viewed in the browser
- Converted to a spreadsheet format, HTML, plain text....
- Converted to .PDF

58

Saved in IFS or Personal Folder

iSeries Access fo					=====
My Home Page	SOL	Output			
My Folder		Output			
Print	14 44 4	[1] > >> Q			
Messages					
Jobs	BCOST	BYEAR BTYP		BFEET	BNT01
5250	2975000	1996 P	Monterey Marine Custom	80	-Located in Stuart, FL
Database	1588000	2005 P	Fairline Squadron	58	Motor yacht with flybridge, 3 staterooms,
·Tables			·		diesel
· My requests	1000000	1979 C	Poole Boat Co Aluminum	80	-Located in S. Diego, CA
· Run SQL	750000	1995 P	Spandau Houseboat	720	8 cabins, 12 berths, 4 toilets, Volvo MD 2040
· Copy data to table	45000	4000 0			engine
· Import request	450000	1990 S	Merlin's Magic	54	-Designed by Dutch naval architect Ernst Van Derlaan.
Import query Extract server data	450000	2000 A	Seacamper 795	72	2 cabins, 4 berths, 1 toilet, wheel-rudder
Files			Houseboat		steering, diesel fuel
Command	269500	1989 S	Seafinn 411 Motorsailer Ketch	41	-Silver anodised spars by Selden of Sweden. Main and
Download	249000	1944 T	Miki Miki Original Tug	126	-Located in Seattle, WA.
Customize Other	185000	2000 P	Baveria 50 Yacht	50	5 cabins, 3 showers, Volvo TMD22 78PS engine
Other	179500	1993 S	Fountaine Pajot Antigua	37	-Fiberglass hull and deck with a vacuum bagged core.
Related Links:	179000	1989 S	Nauticat 40	40	-All hand laminated fiberglass construct layers of mat
Web iSeries Access	159900	1981 S	Shannon 50 ketch	50	-Walter Shulz design ketch built by Shannon Boat Co. Inc.
iSeries Navigator iSeries Information Center	149000	1985 S	Brandlmayr 48	48	-An 8" aluminum extrusion, oval mast and $3/8$ ' galvanized
· iSeries Resource Library	80000	1974 S	Garden Design Porpoise Ketch	51	-The hull is carvel planked teak.
•	69950	1994 S	Corsair 27	27	-Equipped for cruising and racing

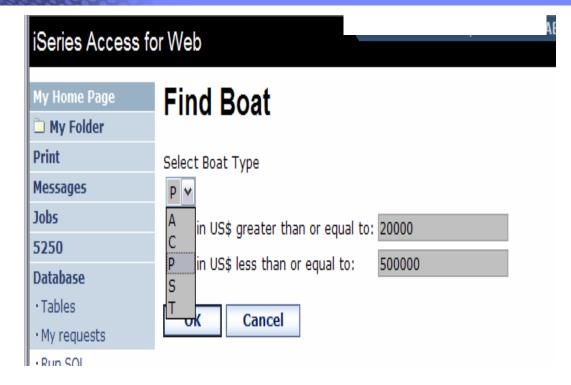


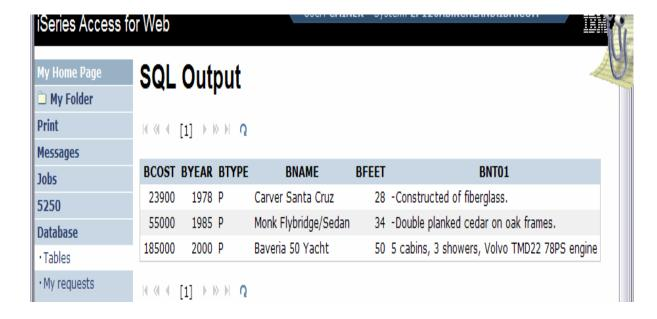
Dynamic Query

Example has 2 conditions the end user can set:

- 1. Type of boat (Power, Sailing, etc)
- 2. Price limits (lower / upper)

Query brings back only database entries meeting conditions







How to work with the database features

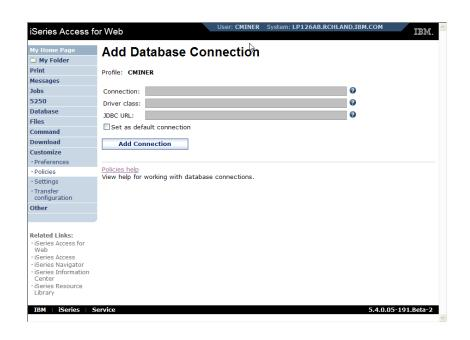


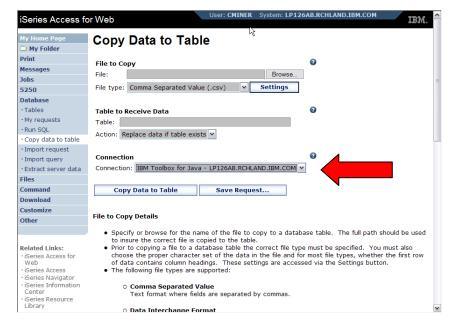


When using 'Database' functions

You can connect to other multiple different systems and databases with iSeries Access for Web

- Simply add other database connections to your list
 - Easiest way to do this is to copy the default one, then modify it and save it.
 - It will then appear as an option in the Connection pulldown
- The default IBM Toolbox for Java is for DB2 for i5/OS, but you could use other driver managers to connect to other systems







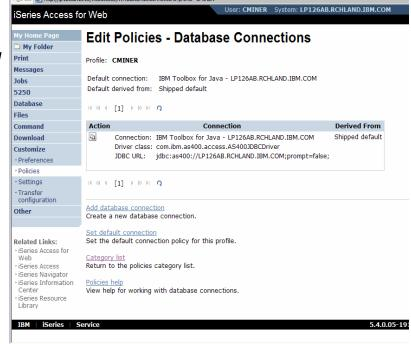
Database – use WAS data sources (new in V5R4)

Servlet version

WAS data sources are pooled and managed by WAS and should scale better than our original database connections

Two types of connection definitions are supported:

- Driver manager connections require a driver class and a JDBC URL
 - Specify the JDBC driver class name to use for this database connection, ie, the IBM Toolbox for Java JDBC Driver
- Data source connections require a data source name.
 - Specify the JNDI name of the data source to use for this connection. Must have a component-managed authentication alias set if it is used in a single sign-on environment.



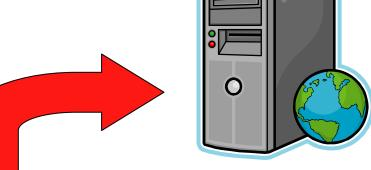


Data Source connections enable many different applications running under WebSphere to use the same data source connection



Upload PC data to DB2 for i5/OS





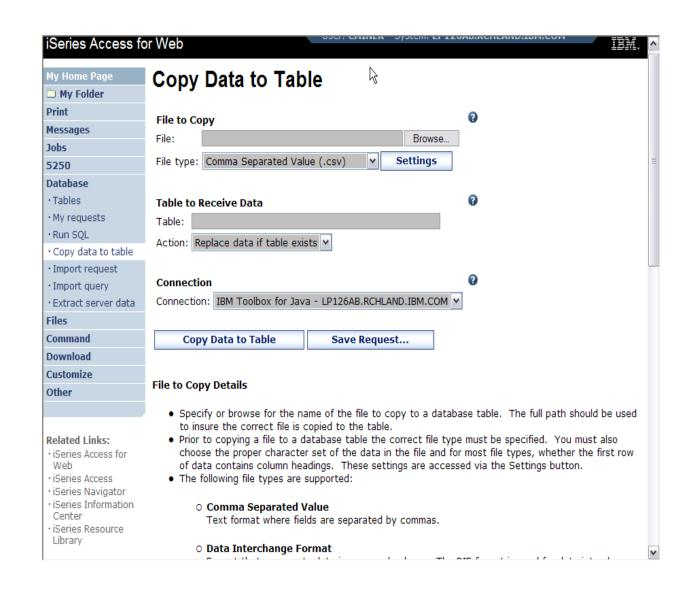


Copying Data to DB2 for i5/OS

Copy data to table function allows you to copy PC data into a DB2 for i5/OS table

Specify:

- File name
- File type
- File settings
- Table name
- Replace or append records to table
- Connection





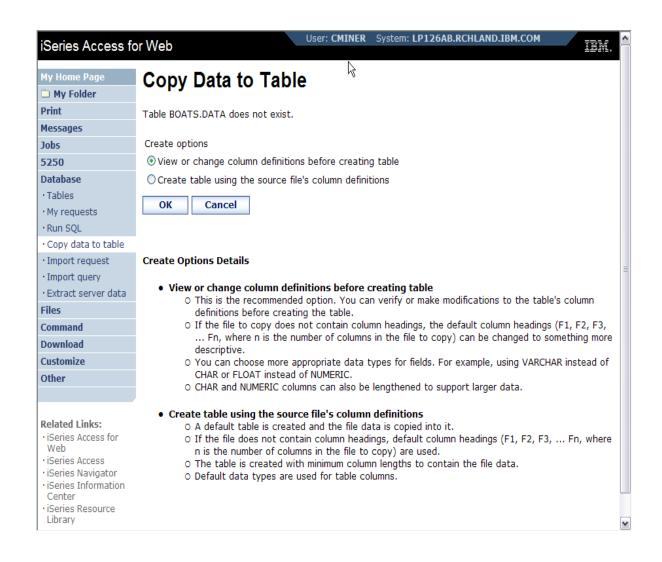
Creating a new table

Copy data to table will create a new table if one does not exist

Choose to view or change the table definition

or

To simply create the table using the default definition determined by iSeries Access for Web



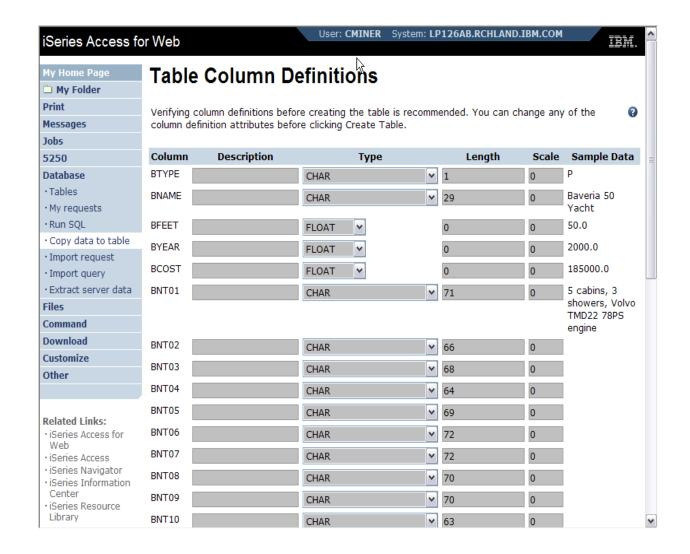


Creating a new table

Verify Column Definitions for A New Table

From this panel you may add a description, change data types, column length, and scale

Click Create Table to create the new table and copy your data to the new table



67



Query DB2 for i5/OS



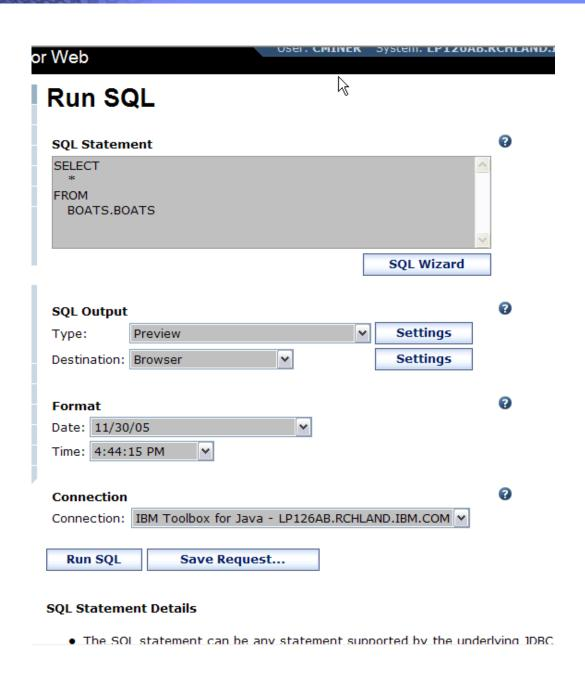
i want an i. © 2007 IBM Corporation



Run SQL

The Run SQL function allows you to type in a free-form SQL Statement

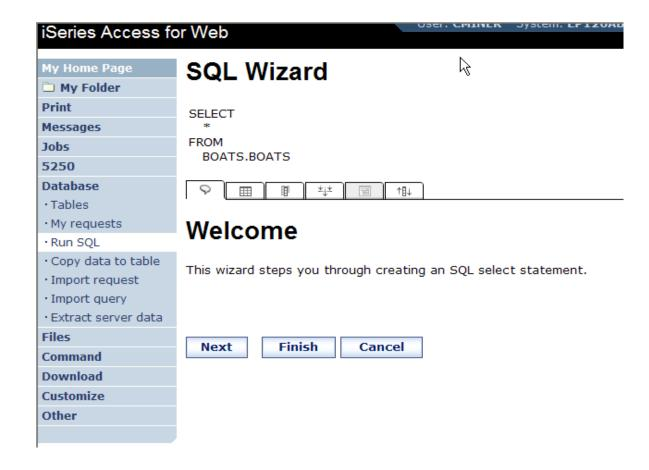
- If you do not know SQL, then use the SQL Wizard to help you generate an SQL SELECT statement
- Select from a variety of output formats, including:
 - Preview
 - PDF
 - .XLS (Excel)
 - XML
 - HTML
 - ...





The SQL Wizard

The SQL Wizard helps you generate a single table SELECT statement



i want an i.



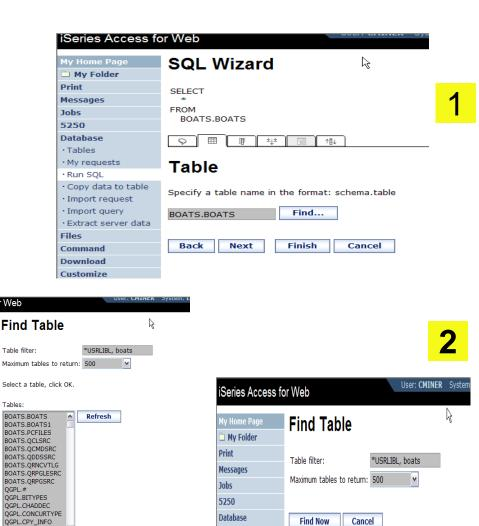
Identify the DB2 for i5/OS database table

Step 1:

Choose a table

Type in a table filter to help narrow your search. Many schemas (libraries) may be specified by putting them in a comma separated list

Select a table and click OK to use it to generate the SELECT statement



·Tables

My requests

· Copy data to table Import request Import query

· Run SQL

Tables

QGPL.#

GPL.DAVE

Cancel

OK

iSeries Access for Web

5250

Database

Tables

Run SOL

Other

Related Links:

iSeries Access for

iSeries Access

My requests

Copy data to table



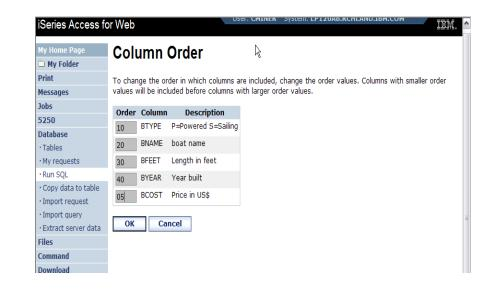
Select your Output Columns

Step 2:

Choose columns

- Check the boxes next to the columns to include them in the statement
 - If you check none, you get all columns
- Click the column order button to change the order output
 - Changed Price from 50 to 05 so it would be first







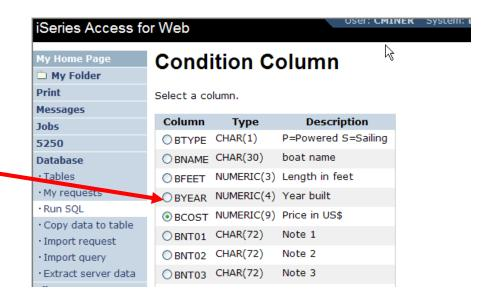
Specify Conditions

Step 3:

Adding conditions

- Conditions allow you to select records that meet certain criteria.
- Click Add New Condition to specify a condition.
- Select the column to use in the condition and click Next







Choose the operator type

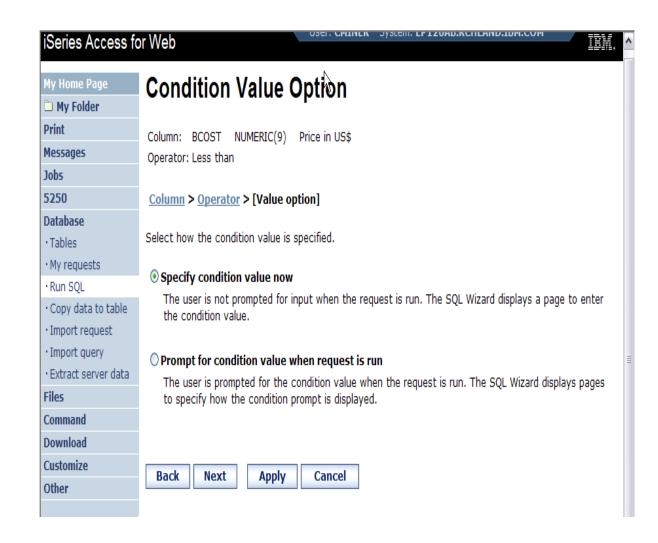
- The SQL wizard allows you to choose the operator to use in the condition
- The condition shows up both in the SQL and in a condition list. You may edit or delete the condition.
- You may also add additional conditions.





Choose static versus dynamic

- The SQL wizard allows you to choose if the condition value is specified in the request, or is prompted for when the request is run.
- Static or Dynamic



i want an i. © 2007 IBM Corporation

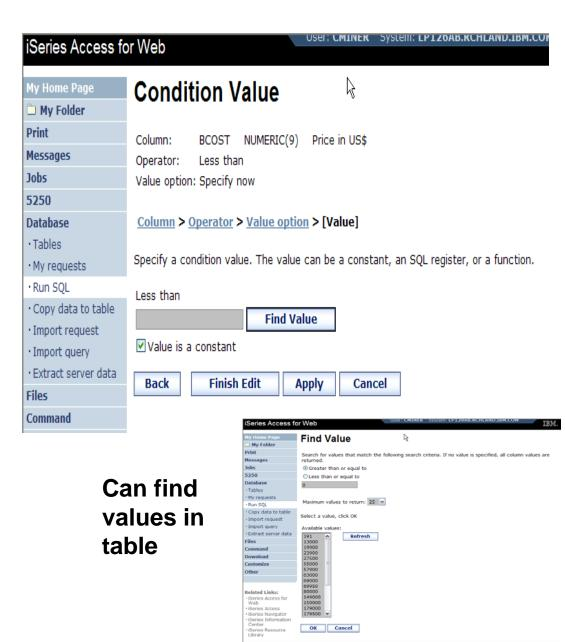


Specifying a Static Value

The SQL wizard allows you to specify the value for the condition.

The value can be:

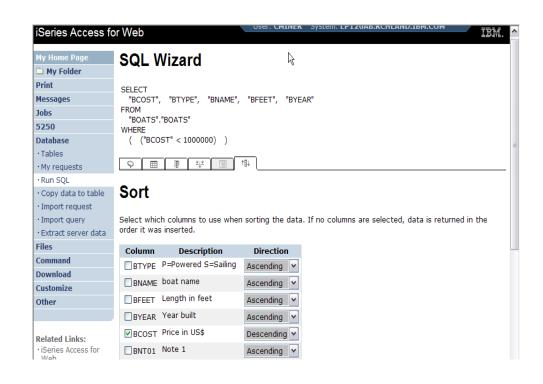
- A value,
- Constant or
- Other specific function

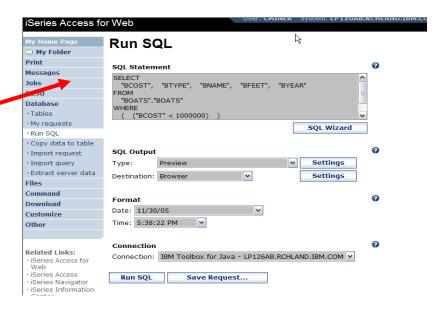




The statement is complete!

- The statement is now complete.
- Click the Finish button (not shown) on the bottom of the SQL Wizard page to return to Run SQL
- The SELECT statement you generated is available for use in Run SQL







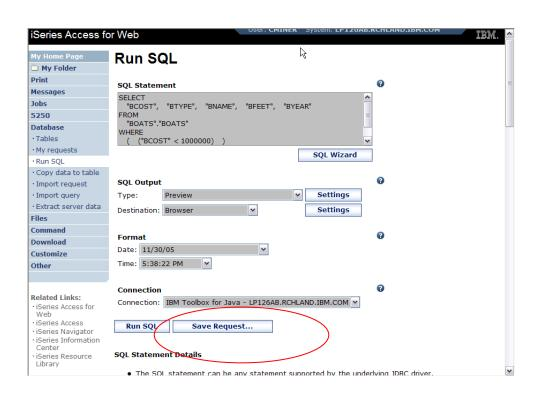
Save the SQL Request

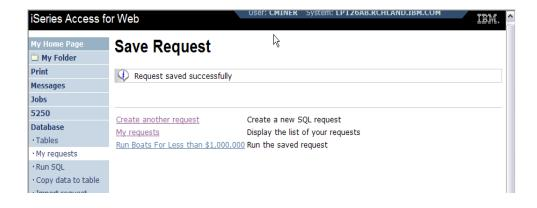
After creating a statement, by hand or with the Wizard you also have the option to store the statement for later use

Can Run it now

Or

Run it later from "My Requests"

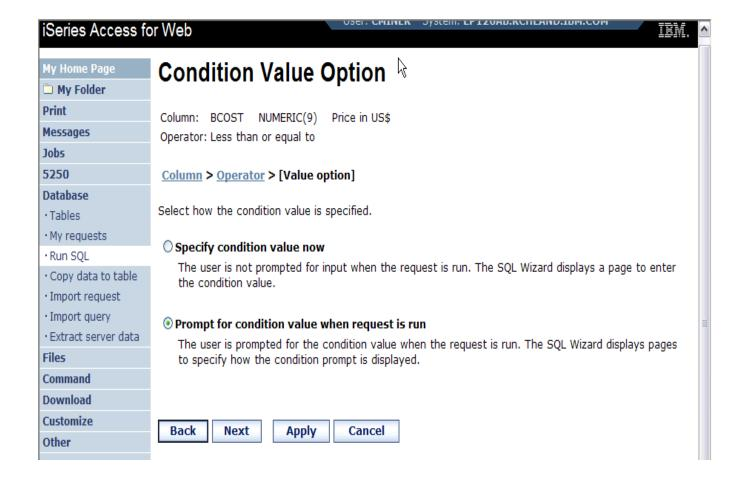






Dynamic Query – condition value

Select to prompt for values when the request is run

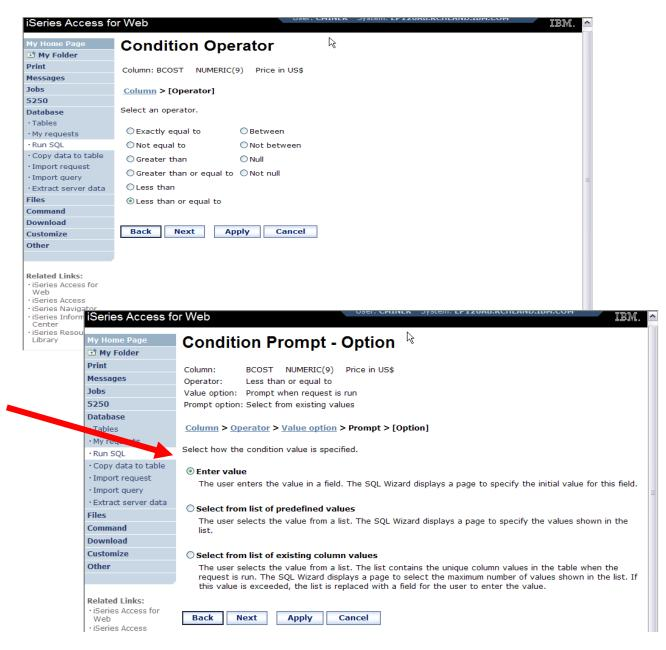




Chose Operator and Prompt Type

 Choose a comparison operator just like we did in the static query example

 Select how the user will be prompted for the values

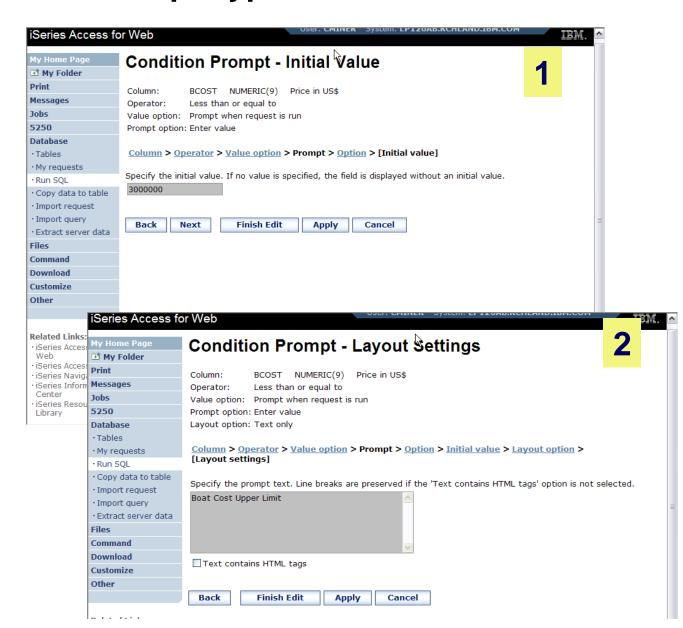




Chose Operator and Prompt Type

- Setting Initial
 Value that Boats
 can cost equal to
 or less than
 \$3,000,000
- Adding Text to explain to user what to enter in this column
- User can then change value

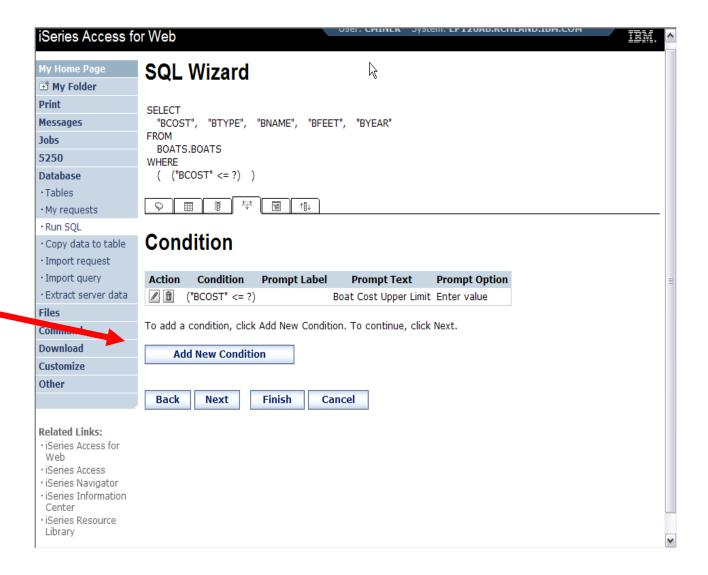
80





Can Include Multiple Conditions on Dynamic SQL Requests

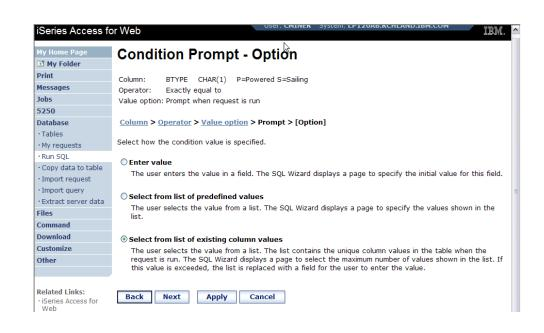
 Let's add another condition to this Dynamic SQL Request



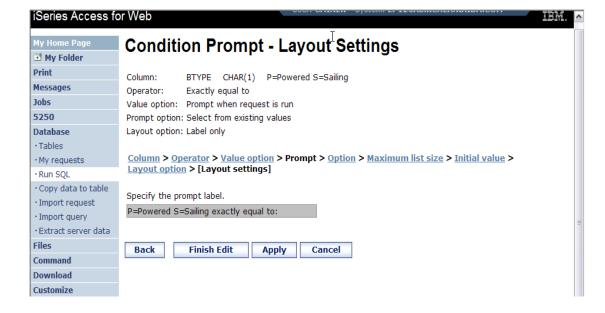


Setting up Additional Operator and Prompt Type

 For 'Type of Boat', we will select from list of Types in our Database File



 Two (2) types of boats in the database file





Set Display Order and See Conditions Set

 Will display information based on 'Boat Cost' in descending order

 Shows how SQL has been written based on 2 Conditions





User Runs Dynamic Query built with 2 Conditions

User selects

- Maximum cost of boat
- Type of Boat

The SQL Output was set up to show in Descending Order by Boat Cost





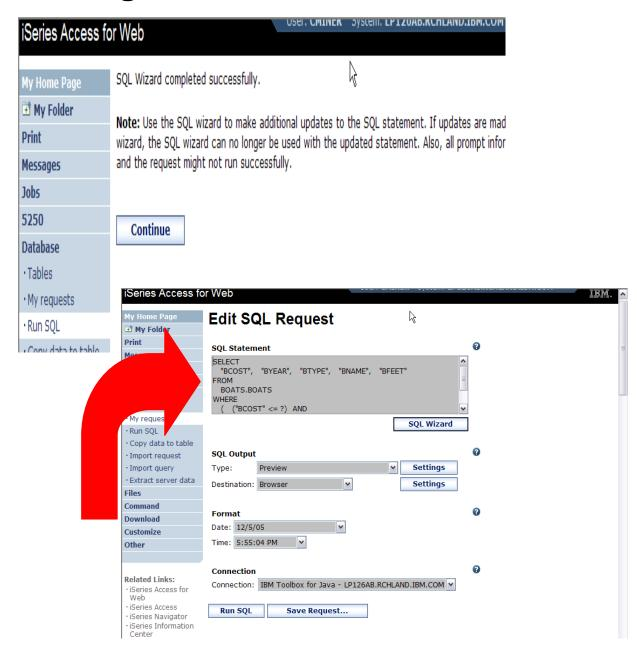
84



Dynamic query – wizard warning

 Dynamic queries generated by the wizard can only be modified using the wizard

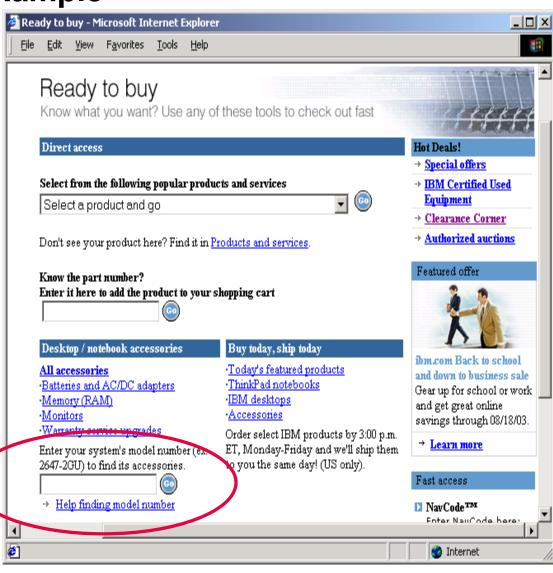
 If you wish to create your own you will need to manually add parameter markers directly into the SQL statements





Dynamic Query – Form Example

- Want to use different button style
- Want button next to prompt control, not underneath it
- Form element:
 - <FORM name=accessories action="http://server/webacces s/ iWADbExec" method="get">
- Hidden element:
 - <input type="hidden"
 name="request" value="req" />
- Entry field:
 - <input type="text"</p>
 - name="iwaparm_1" value="" />



Great way to add Database requests to your existing web pages





SQL Output Destinations







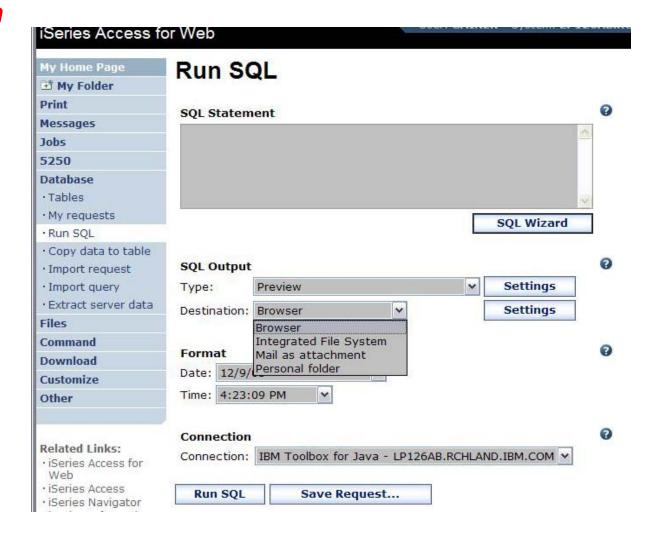
SQL Output Destinations

Choosing a destination

Choose from 4 different output destinations:

- Browser
- Email
- Personal folder

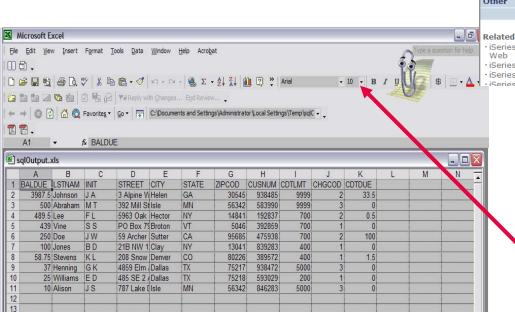
V5R4 Integrated File System

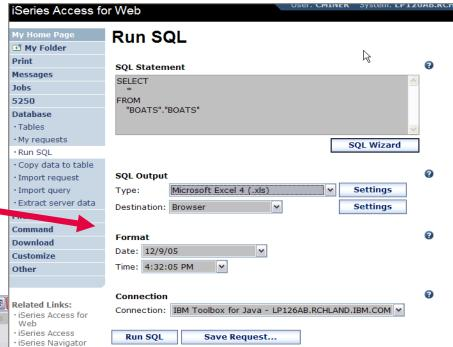




Run SQL – Output Browser

The SQL statement is built indicating that Output Type is Microsoft Excel.





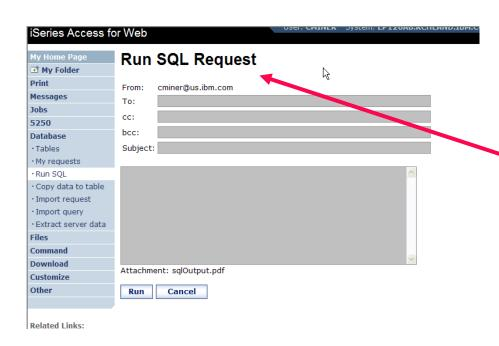
Browser sees the .xls format type and automatically starts Excel on the desktop, and puts results in a spreadsheet

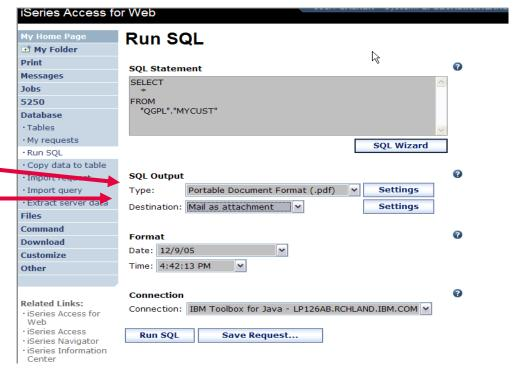


Run SQL – Destination EMAIL

The SQL statement is built indicating that:

- Output Type is PDF
- Destination is EMAIL





Access for Web converts SQL output to .PDF and attaches it to an email.

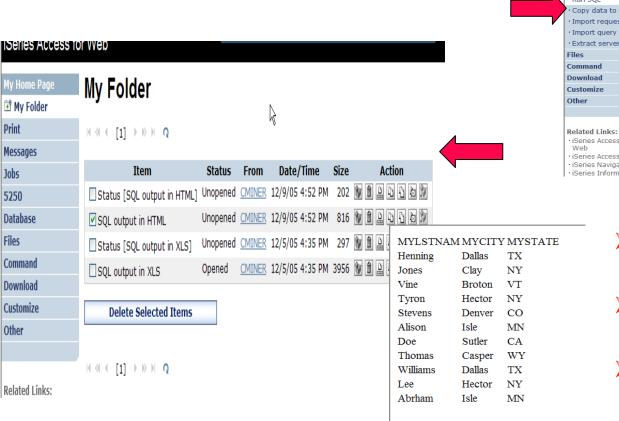
Note: my email address has been filled in for me



Run SQL – My Personal Folder

The SQL statement is built indicating that:

- Output Type is HTML
- Destination is My Folder





iSeries Access for Web

- Click on <u>My</u> <u>Folder</u> link
- Select the SQL Output
- Shown to me in HTML

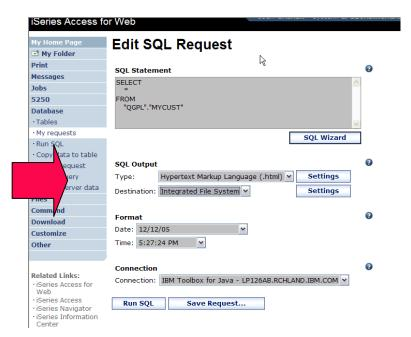


Run SQL – Integrated File System

The SQL statement is built indicating that:

- Output Type is HTML
- 2. Destination is Integrated File System
- 3. Next screen select 'CMINER' directory





- 4. Click on 'Files' tab
- 5. Open CMINER directory
- 6. Click on File Name
- Results shown in HTML

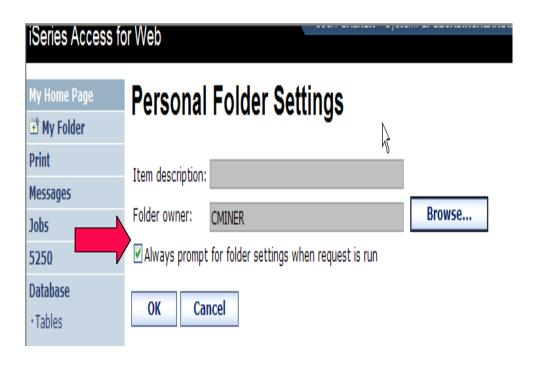
MYLSTNAM MYCITY MYSTATE		
Henning	Dallas	TX
Jones	Clay	NY
Vine	Broton	VT
Tyron	Hector	NY
Stevens	Denver	CO
Alison	Isle	MN
Doe	Sutler	CA
Thomas	Casper	WY
Williams	Dallas	TX
Lee	Hector	NY
Abrham	Isle	MN



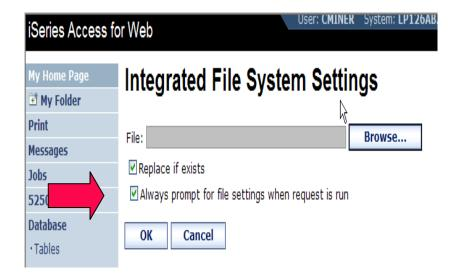
Destination Settings

You can specify the folder and mail settings before the request is run

Or you can wait until the request is run









Shortcuts

Give users access to upload/download requests you have created





Shortcuts

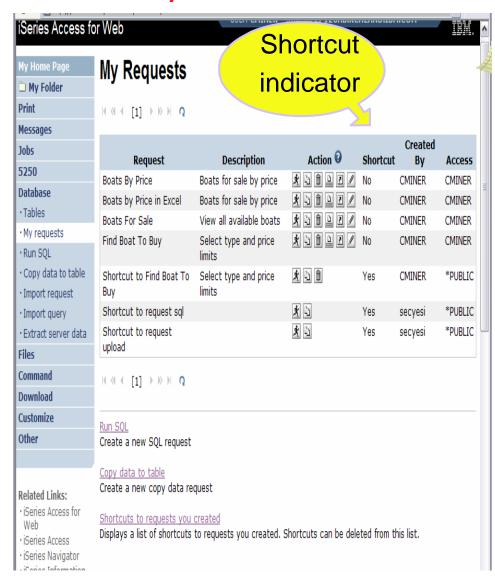
Policies work on i5/OS User Profiles – Users and Groups

*SECADM special authority or an iSeries Access for Web user given administrator privileges by *SECADM can work with "Policies".

Decide who can:

- Create and modify requests
- Run only previously defined shortcuts
- Who gets access to shortcuts

If the Predefined Request changes, the Shortcut is automatically changed for users too





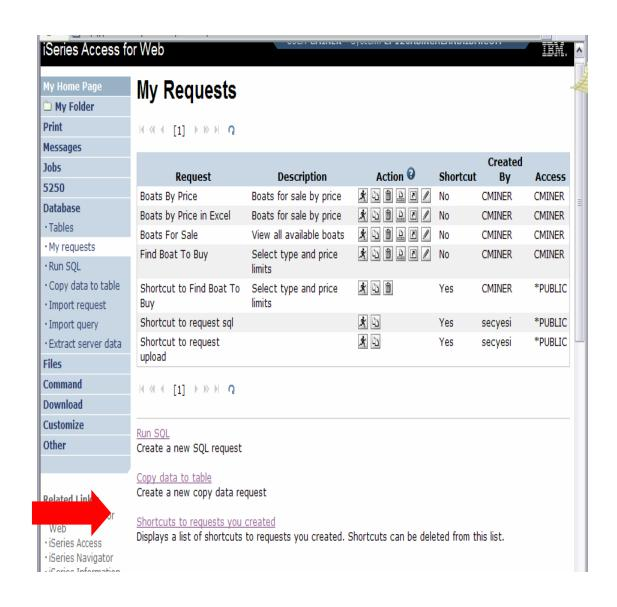
Shortcuts – working with, managing

Under "Action" column, you can:

- Create shortcuts
- Edit your shortcuts

At bottom of screen, you can:

 Delete shortcuts to existing users or groups





Import Requests and Import Queries

iSeries Access fo

My Home Page

My Folder

Print

Messages

Jobs

5250

Database

- · Tables
- · My requests
- · Run SQL
- Copy data to table
- · Import request
- · Import query
- Extract server data

Files

Command

Download

Customize

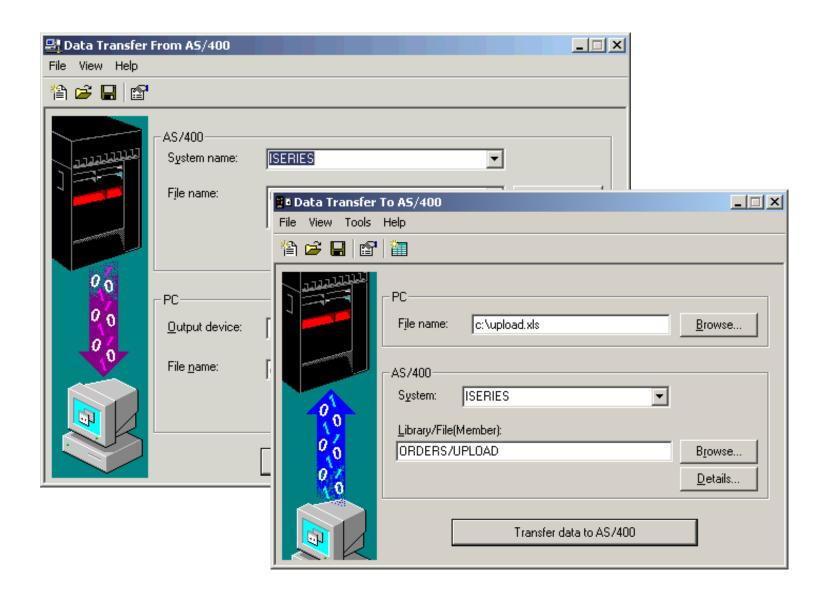
Other





Importing Client Access Data Transfer Requests

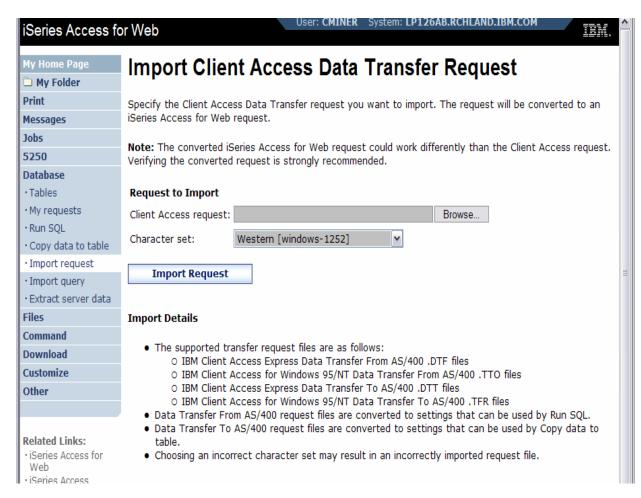
Import your existing iSeries Access for Windows and Client Access Data Transfer requests into iSeries Access for Web!





Import Function

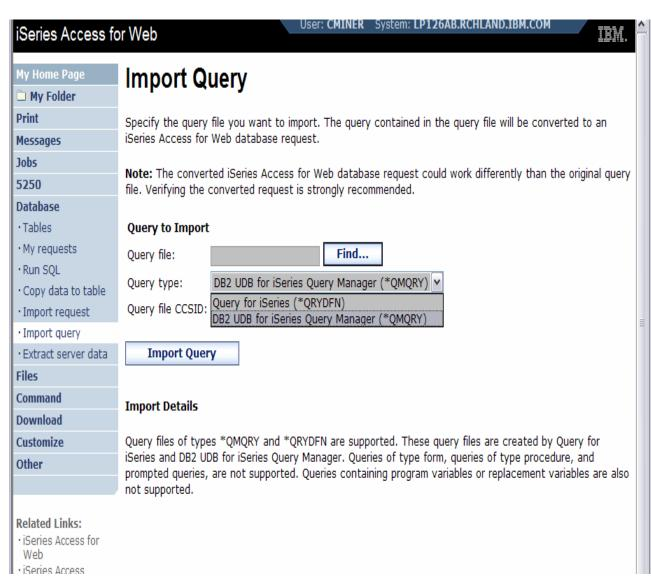
- Don't lose your investment in already built Data Transfer requests
- Import them into iSeries
 Access for Web
- The imported transfer request may be run or saved as an iSeries Access for Web request
- Then users can run them from their browsers!





Import Query Requests

- Bring your existing queries to a browser environment
- Use the Import
 Query tool to bring
 them into iSeries
 Access for Web
 - IBM Query for iSeries (5722-QU1)
 - DB2 QueryManager (5722-XT1)



*QMQRY and *QRYDFN are the query file types supported



Extract Server Data

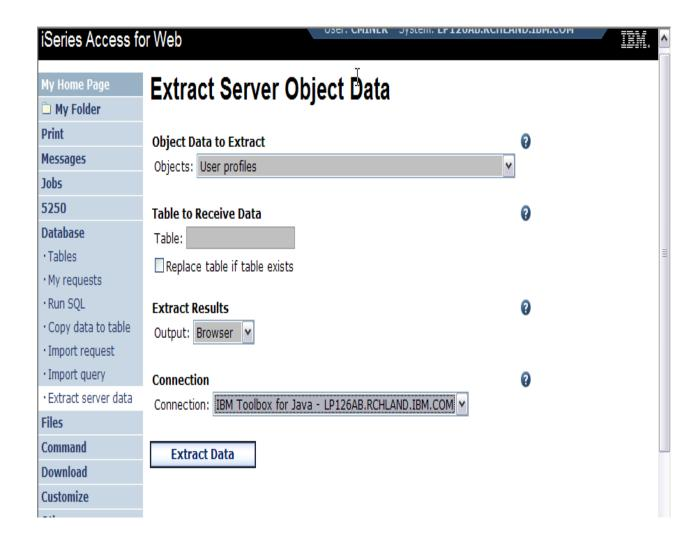
iSeries Access f My Home Page My Folder Print Messages Jobs 5250 Database · Tables · My requests · Run SQL · Copy data to table · Import request · Import query · Extract server data Files Command **Download** Customize





Extract Server Data

- Extract i5/OS
 object
 information into
 a database table
 or tables.
- Then use Tables or Run SQL functions to retrieve relevant data.



i want an i.



Extract Server Data

Extract Server Data can be used to retrieve information about objects on the iSeries server, and then store the results in a database table


- General object information can be retrieved for any iSeries object type.
- Object specific information can also be retrieved for the following object types:
 - Directory entries
 - Messages
 - Software fixes
 - Software products
 - System pool
 - User profiles



- You could easily build a query:
 - To find out what users have used more than 100 MB of storage in the IFS
 - Or you might want to know what users have had more than 2 invalid sign-on attempts in the past three months.
- This very powerful capability lets you look at your iSeries information in any manner that is of importance to you.

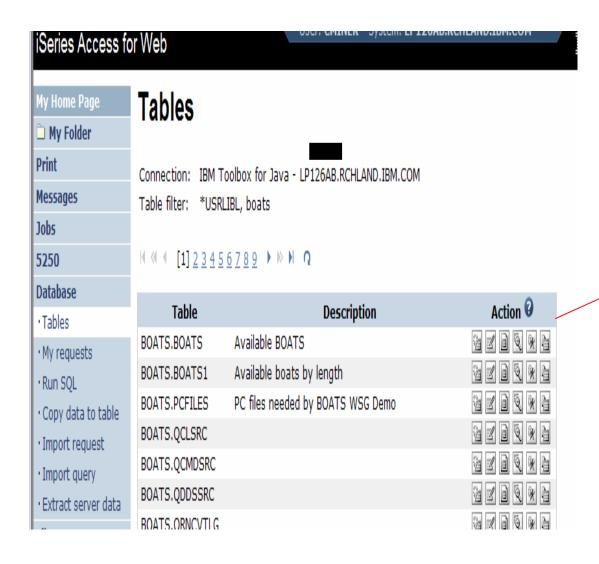


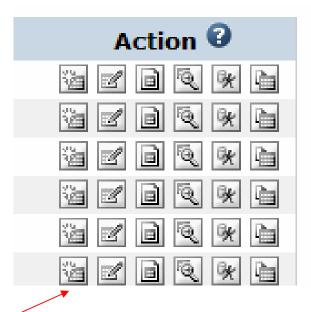
GUI to work directly with DB2 for i5/OS Table data





Tables – work with iSeries database information

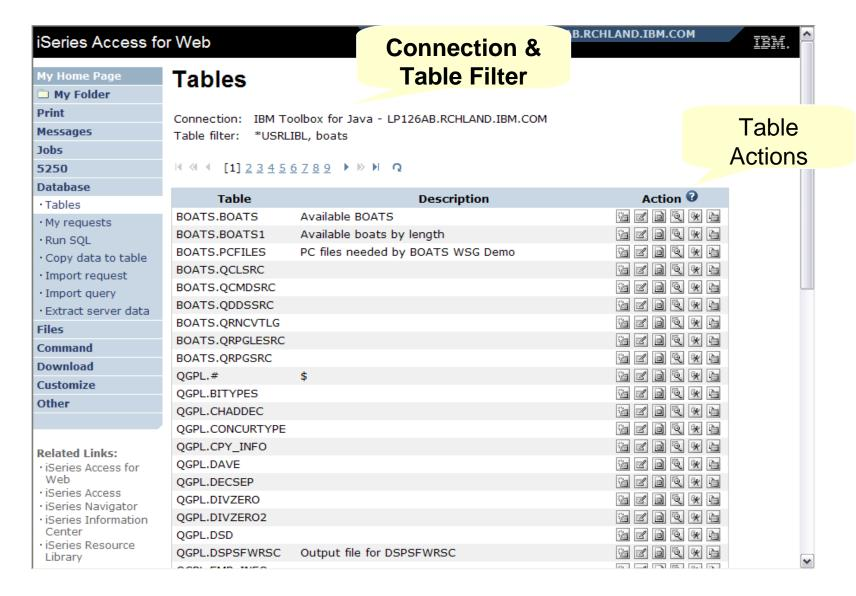




- Insert
- Update
- Quick View
- Find
- Run SQL
- Copy Data To Table



Working with Tables



i want an i.



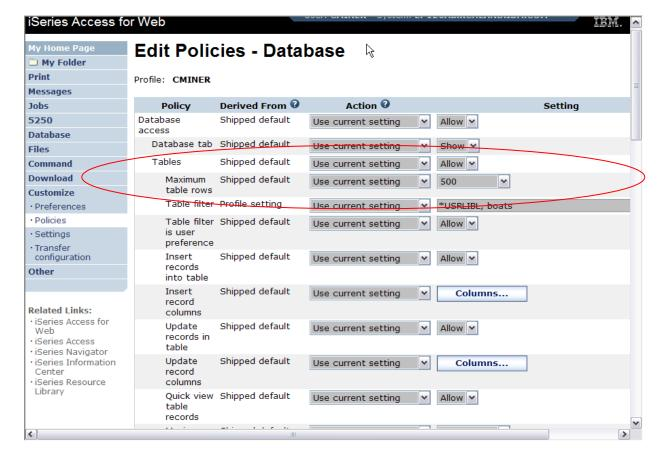
Table Filter

Used to control the tables displayed in the Tables list

Comma-separated list of

- schemas
- schema filters
- tables
- table filters

The % character is used as a wild card character.



*USRLIBL is a special value to identify all tables in the user portion of the library list.



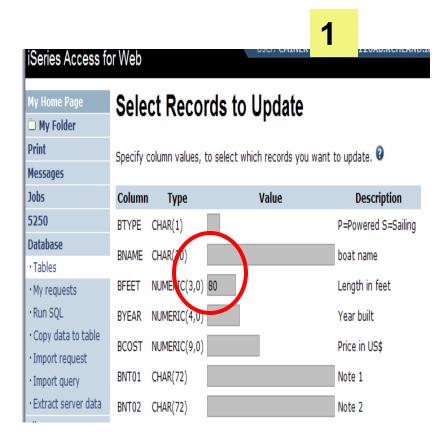
Tables → Find Record

- If you don't want users 'updating', 'inserting' or 'deleting' records,
- then let them use only the Find function



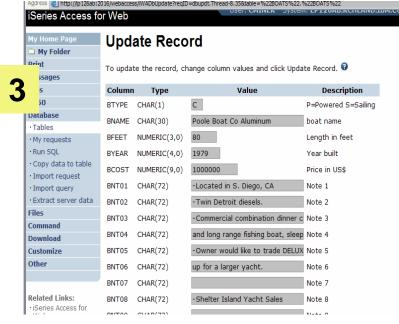


Tables → **Update Function**



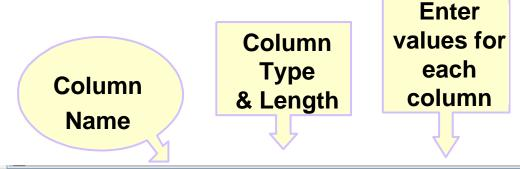
Wildcards may be used in the selection

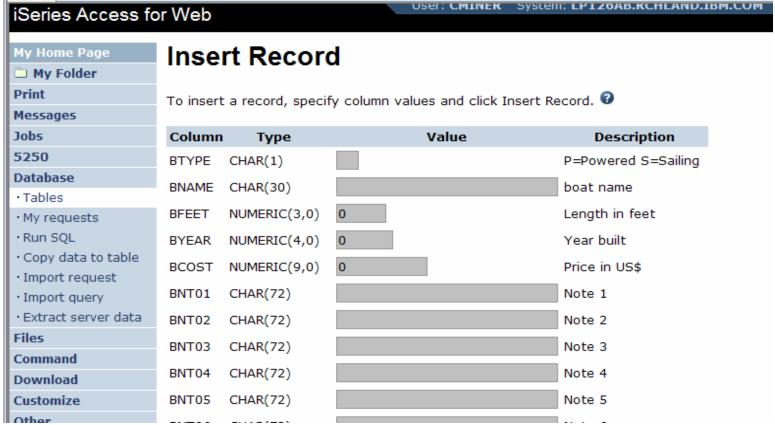






Inserting New Records into A Table







Appendix A: Comparisons: Similarities / Differences

- **iSeries Access for Windows**
- **iSeries Access for Web**



i want an i. © 2007 IBM Corporation



Comparison of Database Capabilities

Feature / Function	iSeries Access for Windows	iSeries Access for Web	iSeries Access for Linux
ODBC driver	Yes	No	Yes
OLE DB provider	Yes	No	No
.NET provider	Yes	No	No
From an iSeries, start programs/commands on PC			
 Incoming Remote Command 	Yes	No	No
GUI to find, add, update, delete selected records in an iSeries database Table	No	Yes	No
GUI to convert query results to .PDF format	No	Yes	No
GUI to e-mail query results in one step	No	Yes	No
Wizard to import Query/400 SQL requests	No	Yes	No
Wizard to import Query Manager SQL requests	No	Yes	No
Wizard to import iSeries Access for Windows Data Transfer requests	No	Yes	No
Programming Support			
 ActiveX automation Objects 	Yes	No	No
 Limited support using java.net.URL and the documented URL Interfaces 	No	Yes	No



Comparison of Data Transfer and Access for Web Database

Feature / Function	iSeries Access for Windows	iSeries Access for Web
 All SQL Statements Supported Wizards to build SELECT statements and convert to PC format 	Yes Yes	Yes Yes
Can build SELECT statements with group, having, and join support	Yes	No
 Can create dynamic queries (prompted for input at time of running) 	No	Yes
Access to members other than the default member	Yes	No
 Wizards to upload PC data to iSeries DB2 Support for Source Physical Files 	Yes Yes (sequence and data generated on uploads is not returned by default)	Yes No (treated the same as other Table Values)
 Upload data directly from Excel Excel dates/times handled as dates/times 	Yes Yes	No No, handled as character strings
 Can run predefined saved requests Schedule requests to run silently Can Share requests amongst users Can run multiple requests simultaneously (batch) 	Yes Yes No, put on shared drive Yes (RTOPCB, RFROMPCB)	Yes No Yes, via Shortcuts No
 Asynchronous Processing (ie, control returned before request completes) 	No	Yes (except for Browser option)



Request Types

	iSeries Access for Web		iSeries Access for Windows
Da	tabase Requests From iSeries	Data Transfer From iSeries	
1.	Requests are saved by User name, extension types are not displayed	1.	.DTF - New request type used by iSeries Access for Windows
2.	An "Import" Facility (*) can be used to convert iSeries Access for Windows	2.	.TTO - Request type used in 5763-XD1 and DOS Extended clients
	Data Transfer requests to iSeries Access for Web requests	3.	.DT - Request type used in Windows 3.1 client
		4.	.RTO - Rumba transfer request file
Da	tabase Requests To iSeries	Data Transfer To iSeries	
1.	Requests are saved by User name, extension types are not displayed	1.	.DTT - New request type used in iSeries Access for Windows
2.	An "Import" Facility (*) can be used to convert iSeries Access for Windows	2.	.TFR - Request type used in 5763-XD1 and DOS Extended clients
	Data Transfer requests to iSeries Access for Web requests	3.	.DT - Request type used in Windows 3.1 client
		4.	.RTO - Rumba transfer request file

(*) RTO files are not supported by Import Facility in iSeries Access for Web



Supported File Formats

Supported file formats	iSeries Access for Web Database (servlets)	iSeries Access for Windows Data Transfer
Comma Separated Variable	Yes	Yes
Data Interchange Format	Yes	Yes
 Extensible Markup Language (XML) 	Yes	Yes
 Hyper Text Markup Language (HTML) (on downloads) 	Yes	Yes
No conversionASCII Text	No Yes	Yes Yes
Text – Tab delimited		
Basic Random	Yes No	Yes Yes
Basic Sequential	No	Yes
DOS Random	No	Yes
 DOS Random Type 2 	No	Yes



Supported File Formats (continued)

Supported file formats	iSeries Access for Web Database (servlets)	iSeries Access for Windows Data Transfer
 Preview (on downloads) 	Yes	Yes
 Portable Document Format 	Yes	No
(PDF) (on downloads)		(can send to PC printer by selecting 'Print' as output device)
 Microsoft Excel Version 3 	Yes	Yes
 Microsoft Excel Version 4 	Yes	Yes
 Microsoft Excel Version 5 	No	Yes
 Microsoft Excel Version 7 	No	Yes
 Microsoft Excel Version 8 	No	Yes
Microsoft Excel XML	Yes	Yes
• Lotus 123	No	Yes
 Lotus 123 Version 1 	Yes	No
 Lotus 123 Version 4 	No	Yes
 Lotus 123 Version 9 	No	Yes



Microsoft Excel Support

What is significance of various Microsoft Excel formats supported?

- Microsoft Excel XML is the newest type supported by Excel and Word, and it is a defined format that is easy to parse programmatically.
- 2. For iSeries Access for Web, the Microsoft Excel XML file type is the only "native" Excel file type that is supported for working with very large amounts of rows.
- 3. iSeries Access for Windows enables you to work with large amounts of rows using BIFF5, BIFF7, BIFF8 file types.

Supported file formats	iSeries Access for Web Database (servlets)	iSeries Access for Windows Data Transfer
 Microsoft Excel Version 3 	Yes	Yes
 Microsoft Excel Version 4 	Yes	Yes
 Microsoft Excel Version 5 	No	Yes
 Microsoft Excel Version 7 	No	Yes
 Microsoft Excel Version 8 	No	Yes
Microsoft Excel XML	Yes	Yes





Overall Strengths – database function

iSeries Access for Windows Data Transfer

- Runs natively on Windows; can also run on a Windows web server
- Provides an SQL-like interface to allow full file SELECT or customized queries including joins, sorting, and record grouping. Can run advanced queries.
- Transfer source physical files and data physical files to PC file types
- Transfer PC file types to the source and data physical files on System i.
- Transfers may be run interactively, in batch mode, and programmatically
- Can run requests by clicking an icon
- Can schedule data transfers
- Has Excel Add-ins
- Has ActiveX Automation Objects

iSeries Access for Web Database:

- Runs on System i web server; sends
 HTML to browser
- You can work directly with Tables, including Find, Insert, Updating, Delete, and Add. You may also view the entire table.
- -Can run any SQL statement
- Supports both Dynamic and Static queries
- SQL Wizard helps you build SELECT statements.
- Can email results in many data formats
- Can convert results to PDF
- Can create Requests and give to other users to run
- Can Import Client Access Data Transfer requests; and IBM Query for iSeries (5722-QU1) and DB2 Query Manager SQL requests.

119



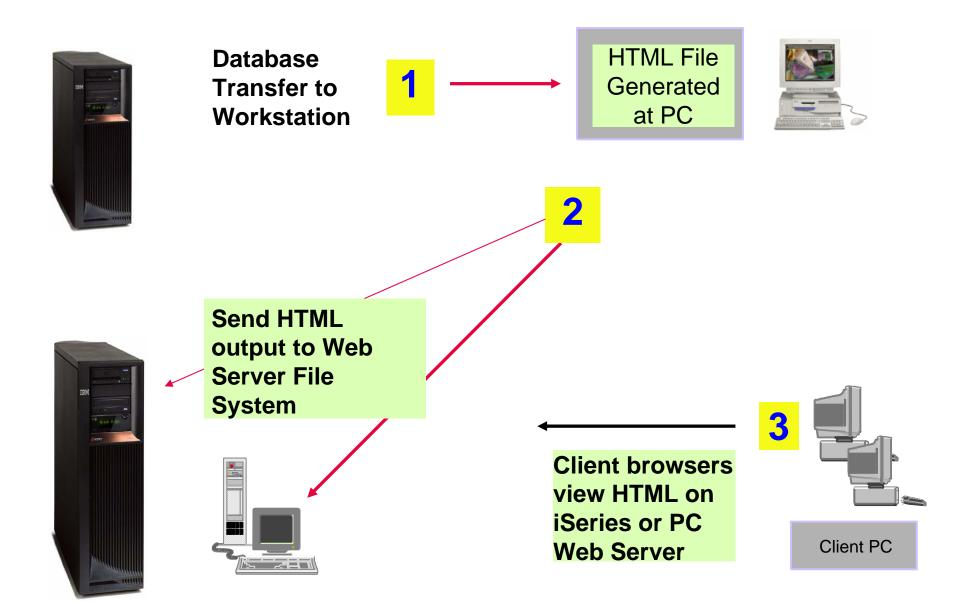
Appendix B. HTML Output Types

Comparison of HTML support in

- ☆ iSeries Access for Windows Data Transfer
- ☆ iSeries Access for Web



Use HTML File support Updating a Web server



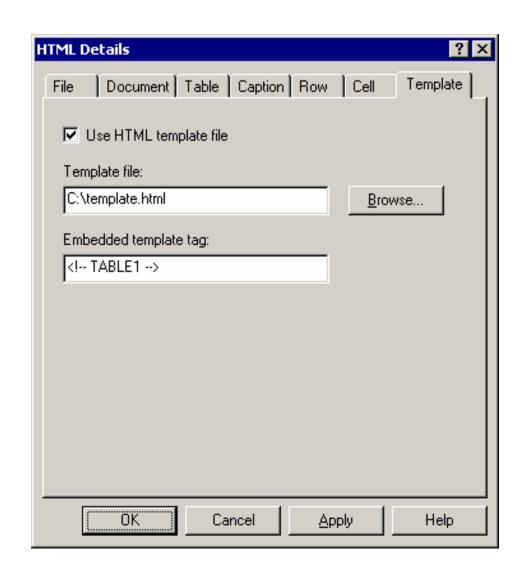


HTML Template support - enhancing web pages

HTML Template allows iSeries tabular data to be inserted into a pre-formatted HTML document at a specified location.

The location is defined by an embedded template tag.

The template document may contain graphics, links, frames, and any other HTML elements you provide.

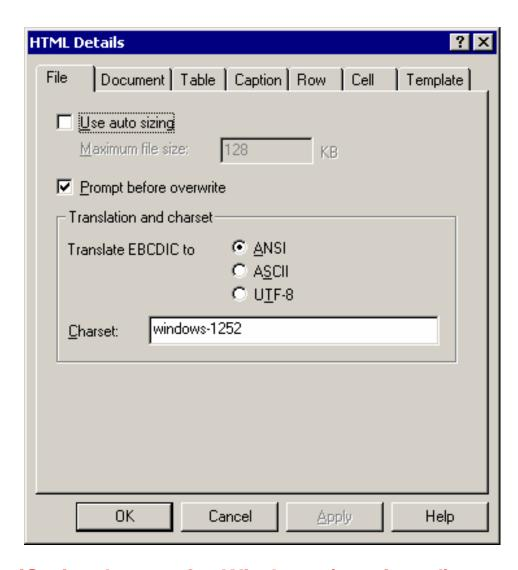


iSeries Access for Windows



Setting HTML properties

- File
- Document
 - Specify a title and timestamp
- Table
 - Specify spacing,
 alignment, and other table
 properties
- Caption
 - Specify whether to add a caption for your table
- Row
- Cell
- Template



iSeries Access for Windows (continued)



Notes: Using Data Transfer with a Web server

```
<hr/>
<HTML>
<HEAD>
<TITLE>Sample HTML Code</TITLE>
</HEAD>
<BODY>
<H1>Customer Data</H1>
<!-- TABLE1 -->
</BODY>
</HTML>
```

When the transfer is run, the template file will be used as a base for the new HTML file. When data is received from the iSeries, the data will be formatted and will inserted in place of the <!-- TABLE1 --> tag.



DATALINK data type support

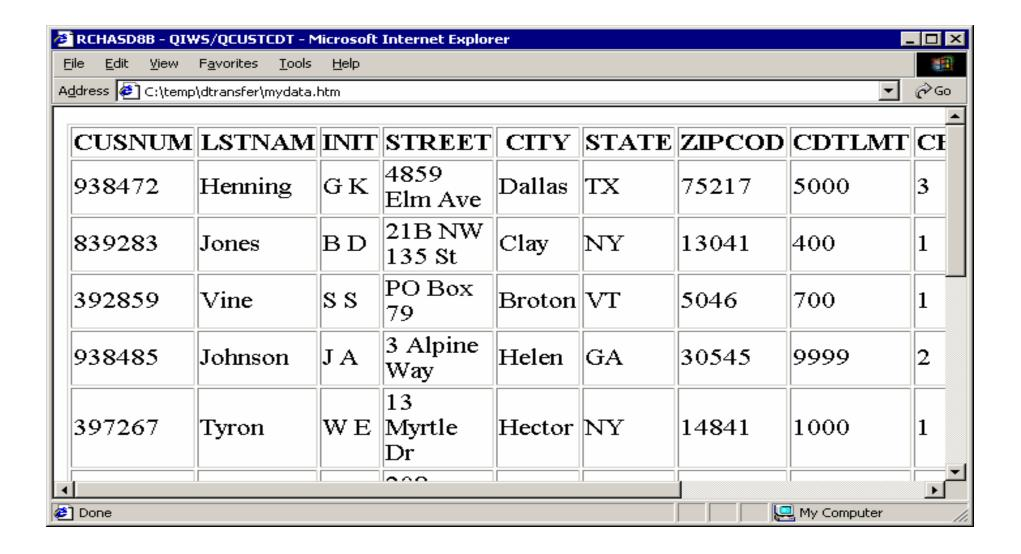
Transferring the DB2 UDB for iSeries DATALINK type to a HTML file will produce active links within your HTML File.

CUSTNAM	ADDRESS	PHONE	WEBSITE
IBM iSeries	Rochester, MN	800-426-3333	//www.ibm.com/eserver/iseries/inde x.html
COMMON	Chicago, IL	800-270-8223	//www.common.org/index.html

iSeries Access for Windows (continued)



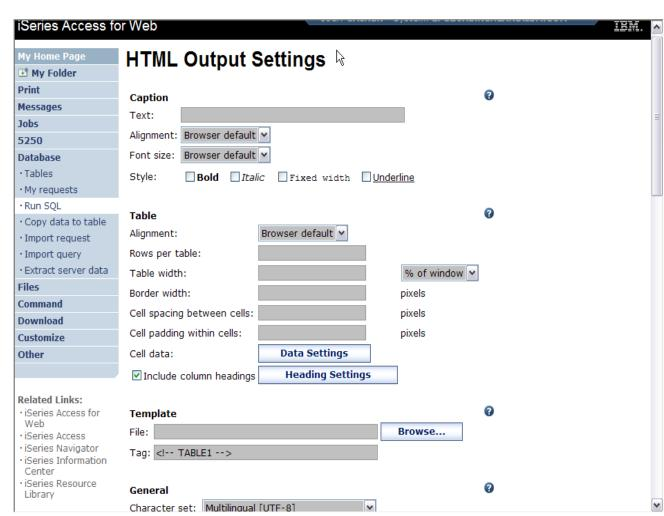
Viewing Datalink Results





HTML Output Settings

- Many settings from:
- Caption
- Table
- Cell data

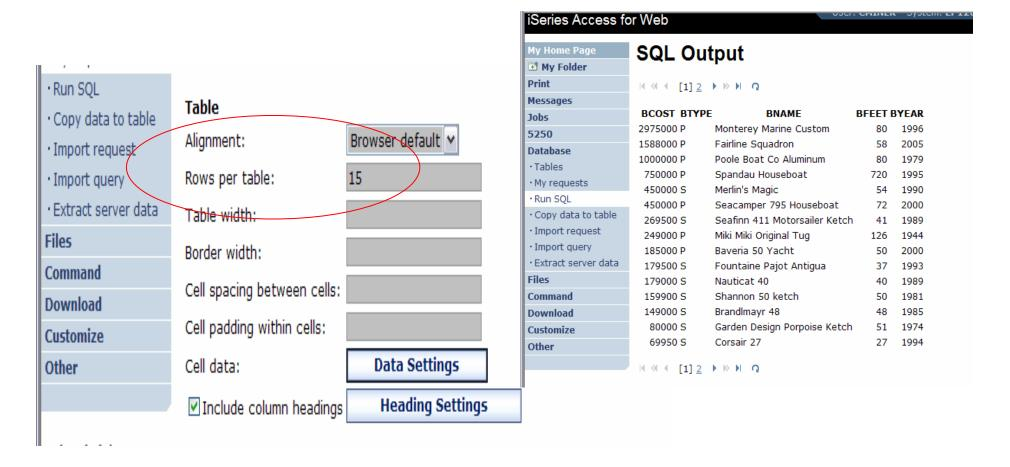


iSeries Access for Web



Displaying output in a paged list

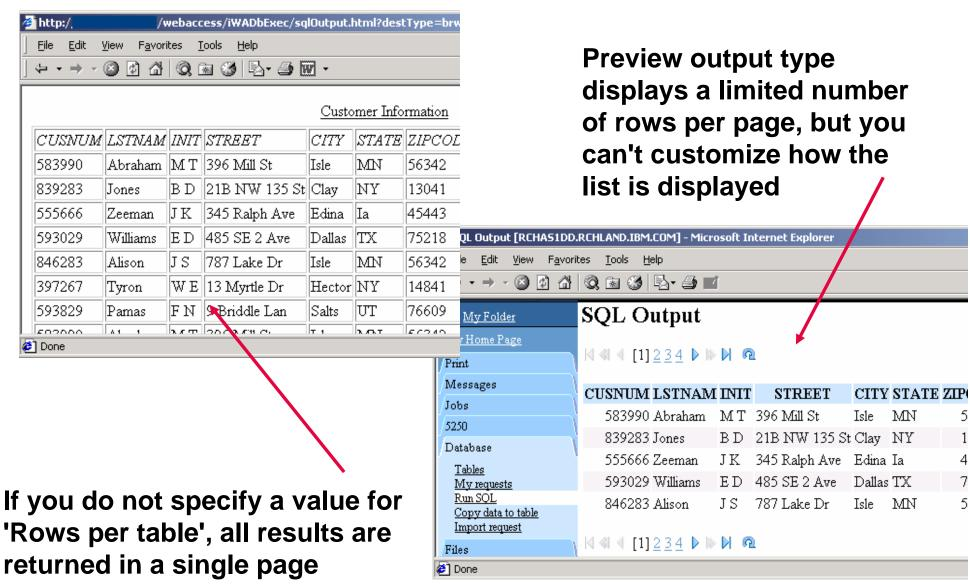
iSeries Access for Web (continued)



 Specify a value for 'Rows per table' to limit the number of rows displayed on a page



Contrasting other layouts

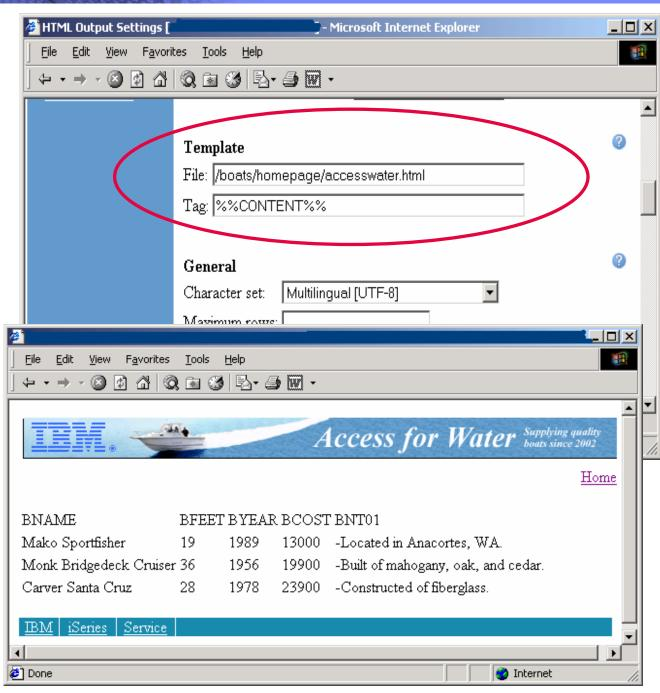


iSeries Access for Web (continued)



A template file can be used to display custom content before and after the statement results

The template file must have previously been placed in the Integrated File System (IFS) on the iSeries server



iSeries Access for Web (continued)



Example of template file

```
<HTML>
<BODY>
<img SRC="boathead.gif" height=43 width=614>
<a href="/webaccess/iWAHome">Home</a>
 <br
%%CONTENT%%
<br
<BODY>
</HTML>
```

iSeries Access for Web (continued)

130

131



Appendix C. Programmer Toolkits



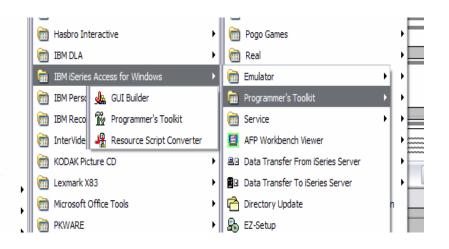
i want an i. © 2007 IBM Corporation



Programming Toolkits

The following ship with iSeries Access for Windows and are separately installable options:

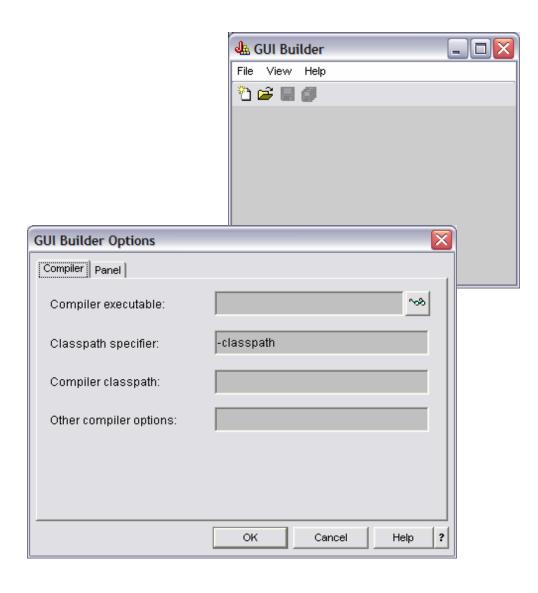
- IBM® Toolbox for Java™ is a set of Java(TM) classes that allow you to use Java programs to access data on your iSeries™ servers. You can use these classes to write client/server applications, applets, and servlets that work with data on your iSeries. You can also run Java applications that use the IBM Toolbox for Java classes on the iSeries Java virtual machine (JVM).
- The GUI Builder is a WYSIWYG visual editor for creating Java dialogs, property sheets and wizards.
- The Resource Script Converter converts
 Windows resource scripts into an XML
 representation that is usable by Java
 programs. These converted files can then
 be edited with the GUI Builder.



The iSeries Access Programmer's Toolkit should be used as the primary source of information about iSeries Access for Windows application development. This includes programming with iSeries Access for Windows ActiveX Automation Objects, ADO/OLE DB, .NET, and Java. The Programmer's Toolkit contains links to header files, sample programs, and complete documentation.



GUI Builder

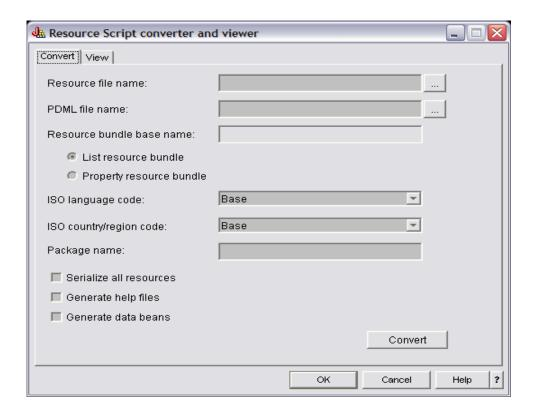


The GUI Builder is a WYSIWYG visual editor for creating Java dialogs, property sheets and wizards

- With the GUI Builder you can add, arrange, or edit user interface controls on a panel, and then preview the panel to verify the layout behaves the way you expected.
- The panel definitions you create can be used in dialogs, inserted within property sheets and wizards, or arranged into splitter, deck, and tabbed panes.
- The GUI Builder also allows you to build menu bars, toolbars, and context menu definitions.
- You can also incorporate JavaHelp in your panels, including context sensitive help.



Resource Script Provider



The Resource Script Converter converts Windows resource scripts into an XML representation that is usable by Java programs.

- With the Resource Script Converter you can process Windows resource scripts (RC files) from your existing Windows dialogs and menus.
- These converted files can then be edited with the GUI Builder. Property sheets and wizards can be made from RC files using the resource script converter along with the GUI Builder.



Trademarks and Disclaimers

- 8 IBM Corporation 1994-2007. All rights reserved.
- References in this document to IBM products or services do not imply that IBM intends to make them available in every country.
- The following terms are trademarks of International Business Machines Corporation in the United States, other countries, or both:

AS/400	e-business on demand	OS/400
AS/400e	IBM	i5/OS
eServer	IBM (logo)	
@ server	iSeries	

Rational is a trademark of International Business Machines Corporation and Rational Software Corporation in the United States, other countries, or both.
 Java and all Java-based trademarks are trademarks of Sun Microsystems, Inc. in the United States, other countries, or both.
 Microsoft, Windows, Windows NT, and the Windows logo are trademarks of Microsoft Corporation in the United States, other countries, or both.
 Intel, Intel Inside (logos), MMX and Pentium are trademarks of Intel Corporation in the United States, other countries, or both.
 UNIX is a registered trademark of The Open Group in the United States and other countries.
 SET and the SET Logo are trademarks owned by SET Secure Electronic Transaction LLC.
 Other company, product or service names may be trademarks or service marks of others.

Information is provided "AS IS" without warranty of any kind.

All customer examples described are presented as illustrations of how those customers have used IBM products and the results they may have achieved. Actual environmental costs and performance characteristics may vary by customer.

Information concerning non-IBM products was obtained from a supplier of these products, published announcement material, or other publicly available sources and does not constitute an endorsement of such products by IBM. Sources for non-IBM list prices and performance numbers are taken from publicly available information, including vendor announcements and vendor worldwide homepages. IBM has not tested these products and cannot confirm the accuracy of performance, capability, or any other claims related to non-IBM products. Questions on the capability of non-IBM products should be addressed to the supplier of those products.

All statements regarding IBM future direction and intent are subject to change or withdrawal without notice, and represent goals and objectives only. Contact your local IBM office or IBM authorized reseller for the full text of the specific Statement of Direction.

Some information addresses anticipated future capabilities. Such information is not intended as a definitive statement of a commitment to specific levels of performance, function or delivery schedules with respect to any future products. Such commitments are only made in IBM product announcements. The information is presented here to communicate IBM's current investment and development activities as a good faith effort to help with our customers' future planning.

Performance is based on measurements and projections using standard IBM benchmarks in a controlled environment. The actual throughput or performance that any user will experience will vary depending upon considerations such as the amount of multiprogramming in the user's job stream, the I/O configuration, the storage configuration, and the workload processed. Therefore, no assurance can be given that an individual user will achieve throughput or performance improvements equivalent to the ratios stated here.

Photographs shown are of engineering prototypes. Changes may be incorporated in production models.