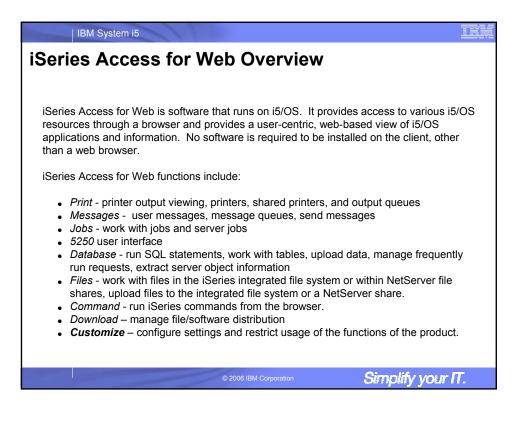
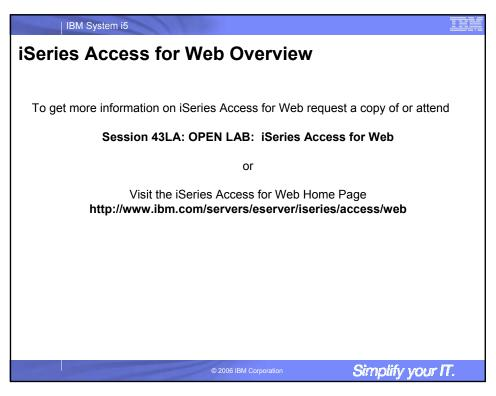
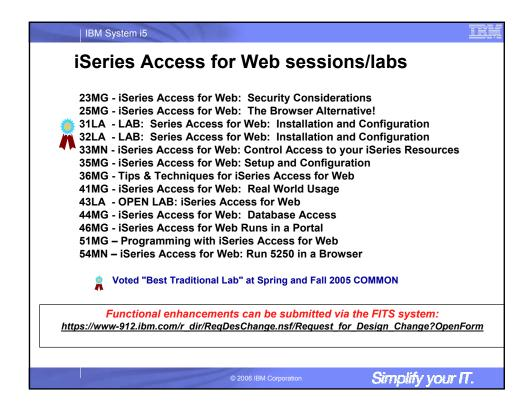


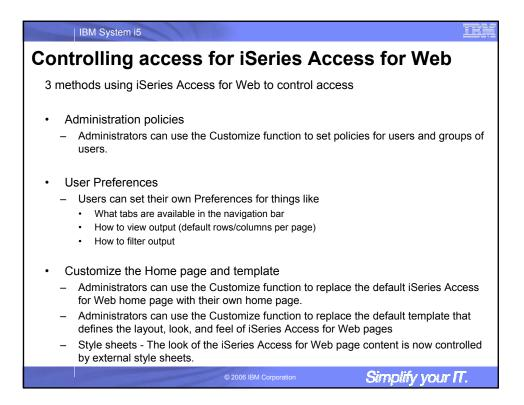
IBM System i5	IBM
Agenda	
 iSeries Access for Web Overview Methods and Strategies for Customization Administrator Examples for Database and 5250 User Preferences Email Configuration New for V5R3 and V5R4 Page customization Home page Template for all iSeries Access for Web pages Cascading style sheet usage Demo 	
© 2006 IBM Corporation Simplify you	rП.

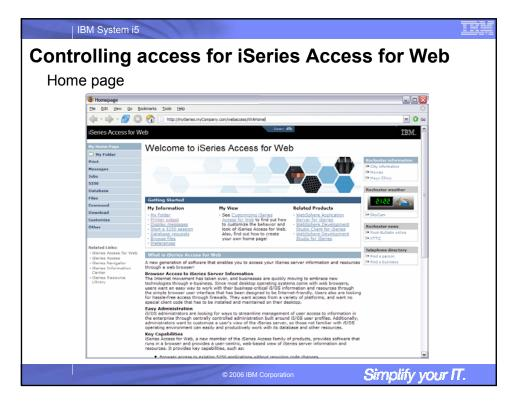


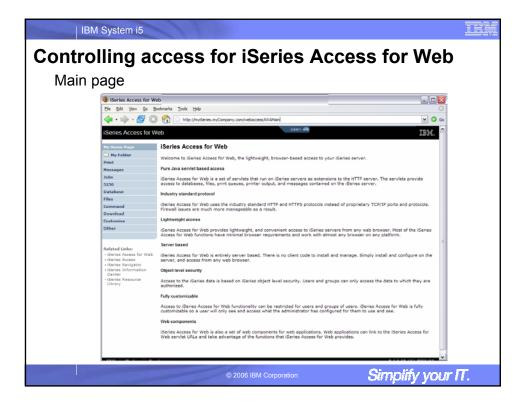


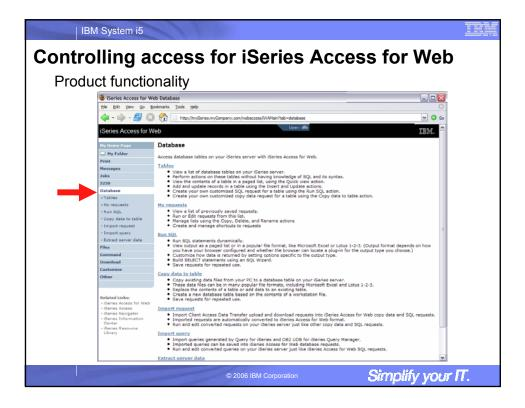


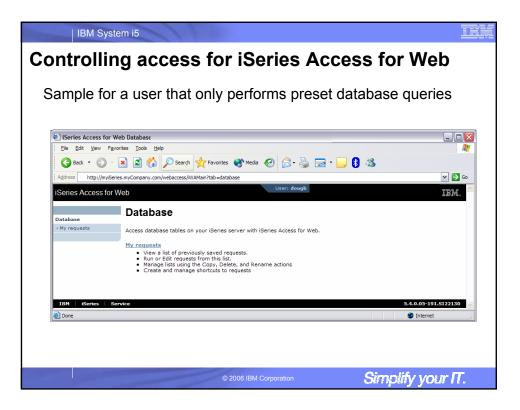
ry out Access for	r Web for yourself!
•	nnect to the following web site: om/webaccess/iWAHome (case sensitive)
User ID = WUSER Password = DEMO2PWD	This shows the basic look of Access for Web as we ship it. You can try various functions including working with printer output, creating database requests, etc. Click on the 5250 tab, sign onto i5/OS, then start an RPG application called BOATS and run it.
User ID = BOATADMIN Password = DEMO2PWD	This is an example of how a customer might design a web page for their use. You will see that an end user could start the same BOATS application by clicking on the 5250 session or they could have used WebFacing to run the application. You will also see other links that would let a user work with spoolfile information, work with IFS, run database requests, etc



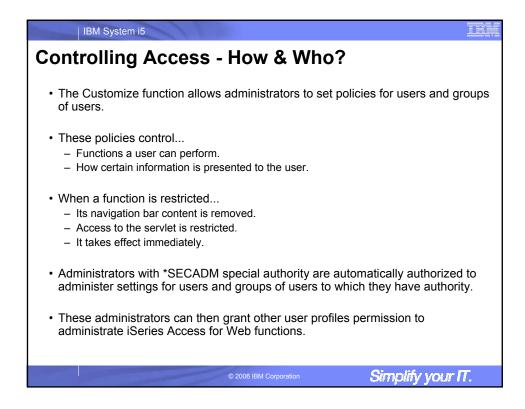




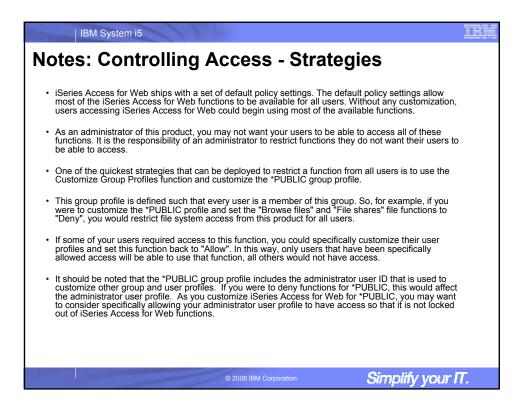








IBM System i5	
Controlling Access - Strategies	
iSeries Access for Web ships with a set of default policy	settings.
These default policy settings allow most functions to be a	available for all users.
As an administrator, you may not want users to access a	all functions.
 A quick strategy to restrict a function from all users First, grant an administrator to have access to all functions Use the Customize Group Profiles function and customize Every user is a member of this group. You could "Deny" a function for all users to restrict access. You could then "Allow" specific users access to some function Only users that have been allowed access will be able to 	the *PUBLIC group profile.
© 2006 IBM Corporation	Simplify your IT.



Action	user & group profiles Description					
Edit	This action is always available. Use this option to create or modify policy settings for the specified user or group profile.					
View all policies	Select this action to view all of the policy settings currently being used for the profile.					
View group membership	Select this action to display the Group Membership page that lists the group and supplemental group profiles (by name) the user profile has been assigned membership.					
View group members	Select this action to display the Group Membership page that lists the user profiles (by name) that are currently members of the group profile.					
Сору	This action is only available when the user or group profile currently has specific policy settings. It allows you to copy all of the policy settings from this profile to one or more other profiles.					
Reset	This action is only available when the user or group profile currently has policy settings. It allows you to remove all of the policy settings specific to this profile.					
	Finder Finder					



Policies -				
Ele Edit View Go Bo	ookmarks <u>T</u> ools	Help		0
4.4.50	A D http:	p://myiSeries.myCompany.com/webaccess/WACustomizeList?action=	- marel	▼ () Go
iSeries Access for W	/eb		User: dlb	IBM. ^
My Home Page	Policies -	User Profiles		
D My Folder				
Print	Profile filter:	G Filter List		
Messages	Filter by:	Profile Opescription		
Jobs		ACTESTORIA NON D		
5250	A (A A [1]	2345678910 · · · · · ·		
Database	Profile	Description	Action 😧	=
Files	ACBARRON	Alma Carolina Barron Perez - GDL T/L 877-5656		
Command	ACN	Ali Nelson 3-6874		
Download	ADSIERRA	Alma Delia Sierra/Mexico/Contr/IBM@IBMMX		
Customize	AGUEDA	Agueda Martinez Hernandez Magro/Mexico/IBM@IBMMX		
Preferences	AHANSON	Andrew Hanson 3-5571		
Policies Settings	AHOMIKE	Mike Aho/Rochester/IBM@IBMUS		
Transfer configuration	ALEJ	Alejandro Bascuas/Rochester/IBM@IBMUS		
Other	ALICIAM	Alicia Martinez Cruz/Mexico/Contr/IBM@IBMMX		
	ALITEST			
	ANDREWS	Greg Andrews/Rochester/IBM@IBMUS		
Related Links:	ANTARES	'Elias Ricardo Castellanos/Mexico/Contr/IBM@IBMMX		
 ISeries Access for Web ISeries Access 	ARABIC	Gilberto Martinez Cortes/Mexico/Contr/IBM@IBMMX		
 iSeries Navigator 	ATCLARK	Adam Clark, 3-3941		
iSeries Information Center	ATOMKO	Ana Tomko Sanchez/Mexico/Contr/IBM@IBMMX		
iSeries Resource	BAZEY	John Bazey (3-7108)		
Library	BEACH	Mark Beach/Rochester/IBM@IBMUS		
	BECKYD	Rebecca K Dimock/Boulder/IBM@IBMUS		_

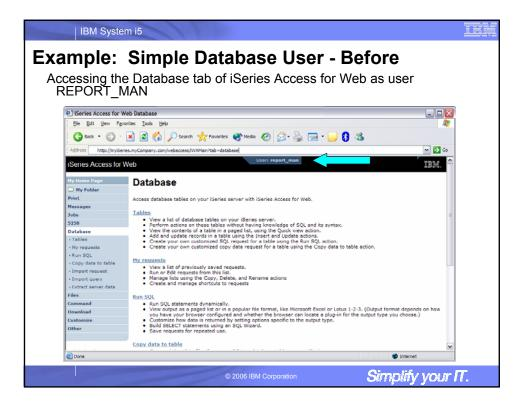
Action	Description
Jse current setting	This is the default action that is pre-selected. If the setting is not modified, no action is performed. If the setting is modified, it will be added to the user or group profile record in the iSeries Access for Web policies file.
Apply setting to profile	Select this action to add the current setting to the user or group profile record in the iSeries Access for Web policies file. The setting will be written to the user or group profile record, even if it was not modified. You would use this action to ensure the user or group profile gest this setting. This is because a different policy setting may be used based on the user profile being a member of one or more i5/OS group profiles.
Reset to default	Select this action to remove the setting from the user or group profile record in the iSeries Access for Web policies file. This option is only available if the user or group profile record currently contains a specific setting for this policy.

	m" column (displayed when editing policy and preference settings) e the policy setting that will be used for this user profile was found.
Action	Description
Profile setting	Indicates the setting is currently specific to the profile being customized. The setting had previously been applied to this profile.
Group – (groupName)	Indicates the setting is not specific to the profile being customized, but is being derived from the specified i5/OS group profile and the user is a member of this group.
PUBLIC setting	Indicates the setting is not specific to the profile being customized. No setting was found in any IS/OS group profile memberships. The setting is being derived from the 'PUBLIC group settings. This is a special group profile available to iSeries Access for Web administrators. All user profiles are automatically members of this special group profile. Administrators can modify this group profile to easily apply settings to all iSeries Access for Web users.
Shipped default	Indicates the setting is not specific to the profile being customized, no setting was found in any i5/OS group profile memberships, or the special "PUBLIC group profile. The setting is being derived from a shipped default value.
Parent policy	Indicates the function is a sub-function of a higher level category, and its policy setting is being controlled by a top level policy setting. For example, Tables is a sub-function of Database. If Database is restricted, Tables will be restricted as well and would show its being controlled by a parent policy.

Simplify your II.

ontrolli	ng Ac	cess -	Settin	g po	licie	S (continu	ed)
😼 Edit Policies - Databa	ise						
<u>File Edit View Go Bo</u>	ookmarks <u>T</u> ools <u>H</u> elp						<.>
🦕 • 📦 • 🛃 🔞	http://myiSi	eries.myCompany.com/we	baccess/iWACustomizeData	base?profile=DLB			🕶 🔕 Go
iSeries Access for W	/eb			User: dlb	1		IBM. ^
My Home Page	Edit Policies - [Database					
D My Folder			~	~			
Print	Profile: DLB						
Messages	Policy	Derived From 🚱	Action			Setting	
Jobs	Database access	Shipped default	Use current setting	Allow 💌]		0
5250	Database tab	Shipped default	Use current setting	Show 🗸	1		0
Database	Tables	Shipped default	Use current setting	Allow 💌	1		0
Files Command	Maximum table rows	Shipped default	Use current setting	▼ 500			0
Download	Table filter	Shipped default	Use current setting	V *USRLIBL			0
Customize • Preferences	Table filter is user preference	Shipped default	Use current setting	Allow 🗸			0
Policies Settings	Insert records into	Shipped default	Use current setting	Allow 💌]		0
Transfer configuration Other	table Insert record columns	Shipped default	Use current setting	Column	s		0
Related Links:	Update records in table	Shipped default	Use current setting	Allow 💌]		0
· ISeries Access for Web · ISeries Access · ISeries Navigator	Update record columns	Shipped default	Use current setting	Column	5		Ø
 iSeries Information Center 	Quick view table records	Shipped default	Use current setting	Allow 💌			Ø
 iSeries Resource Library 	Maximum quick view rows	Shipped default	Use current setting	▼ 1000	*		0
	Order	Shipped default	Use current setting	No No			0 1

IBM System i5
Example: Simple Database User
 The following screen shots step through setting the policies so a specific user only has the ability to run preconfigured database queries to generate reports.
 This example shows the "Before" picture of what DB functions a user can perform with no customization of iSeries Access for Web
 the specific database policies to set to restrict our user named REPORT_MAN what general policies need to be set to restrict use of non-DB related functions by REPORT MAN
 The "After" picture of what REPORT_MAN can do
When the policy is set, it takes effect immediately.
© 2006 IBM Corporation Simplify your IT.



	M System i5	TBM
Exam	le: Simple Database User - Policies	
 Polie 	es - the starting point for customization of a specific user or group.	
• ms	s a new browser session, where we signed on as an administrator	•
😻 Poli		
	Vew Go Boolmarks Tools Heb	
the s		
- 🗣	A State of the second	
iSerie	access for Web IBM.	
No. March	Policies	
CI MY		
Print	Specify the profile you want to edit.	
Messag	Profile: REPORT_NAN Browse	
Jules		
5250	Edit Policies	
Databa	They pupilies	
Files	Work with the user profiles you are authorized to customize.	
Commi	Grown profiles	
Downlo	Work with the group profiles you are authorized to customize.	
Custom	Import policies	
· Prefe	En Import policies from a file into iSeries Access for Web.	
+ Paliei	Export policies	
• Il-ettir	Export policies from iSeries Access for Web to a file.	
1	configuration Policies help	
Other	View help for working with policies.	
20230		
Related	kar biotage and a second s	
+ 15 artis	1488	
	wigator formation	
Cente		
+ ISerie Librar	eseurce	
IDM	Service 5.4.0.05-191.5122130 👱	
	© 2006 IBM Corporation Simplify you	Ir I
	Ciripity you	



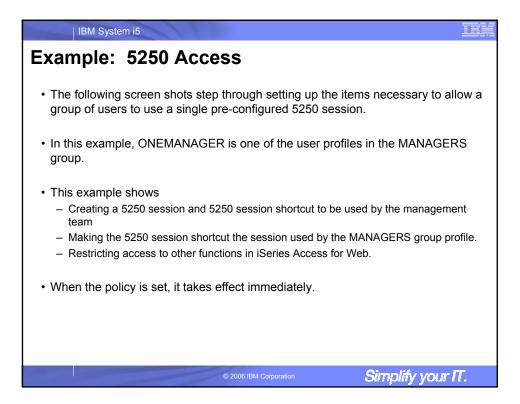
IBM Syste					
molor	Simple D	ataba		r Oth	or
inpie.	Simple D	αιανα	26 U26	r – Oui	lei
	- 				
urn off the c	other non-Datab	ase funct	tions. Set to	op level to L	eny.
anaat for or	ach category, of	bor than	Databasa		
epear ior ea	ach calegoly, of		Dalabase		
Edit Policies - 5250					
	okmarks Tools Help				
📥 . 🗠 . 쯶 👩	http://myiSeries.myCompany	/.com/webaccess/RWACus	itomize5250?profile=REPORT_M	AN	Y 🔮 Go
iSeries Access for W	eb		User: dlb		IBM.
My Home Page	Edit Policies - 5250				
Hy Folder	Profile: REPORT_MAN				
Print			Ô		
Messages	Policy 5250 access	Derived From V Shipped default	Action 🔮	Settin	
Jobs 5250				Allow V	0
5250 Database	5250 tab	Shipped default	Use current setting	Deny	0
Files	Start non-configured sessions	Shipped default	Use current setting	V Allow V	0
Command	Prompt when starting non-configured sessions	Shipped default	Use current setting	Yes Y	0
Download	Show server name in title	Shipped default	Use current setting	Yes Y	0
Customize · Preferences	Show configured session name in title	Shipped default	Use current setting	V No V	0
Policies	Maximum active sessions	Shipped default	Use current setting	No maximum	0
Settings	Inactive session timeout	Shipped default	Use current setting	V 24 hours V	0
Transfer configuration	Active sessions list columns	Shipped default	Use current setting	Columns	0
Other	Configured session to use for defaults	Shipped default		User defaults	
	Save settings as user defaults	Shipped default	Use current setting	Allow V	0
Related Links: • iSeries Access for Web • iSeries Access	Load settings from user defaults	Shipped default		V Allow V	0
ISeries Access ISeries Navigator ISeries Information	Load settings from shipped defaults	Shipped default	Use current setting	V Allow V	0
Center - iSeries Resource Library	Switch between Web/Traditional views	Shipped default	Use current setting	Allow 💌	Θ
arardfy.	Edit active session settings	Shipped default	Use current setting	Allow 💌	0
	Bypass signon	Shipped default	Use current setting		0 -

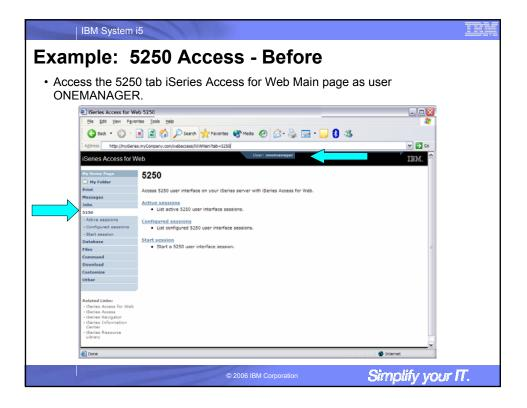
			_			
ample: S	Simple	e Data	abase	U	ser	
• Allow access t	•					
Allow access i	0 Dalaba	se iuncu	011.			
Set Tables pol	licy to De	ny.				
Edit Policies - Databa	-					
	okmarks Iools Help					
👍 • 📩 • 👧 🔘	http://my/Se	ries.mvCompany.com/w	ebaccess/WACustomizeDatz	hase?re	stURL = "NONESprofile = REPORT_MA	N Y Q Go
				User		
iSeries Access for W	eb					IBM.
My Home Page	Edit Policies - [Database				
Hy Folder	Profile: REPORT_M	AN				
Print Messages	Policy	Derived From 😡	Action 😡		Sat	ting
Jobs	Database access	Shipped default	Use current setting	V	Allow	0
5250	Database tab	Shipped default	Use current setting	~	Show M	0
Database	Tables	Profile setting	Use current setting	~		e e
Files	Maximum	Shipped default	Use current setting		Allow	0
Command	table rows		Use current setting		Deny	-
Download	Table filter	Shipped default	Use current setting		*USRLIBL	0
Preferences	Table filter is user	Shipped default	Use current setting	(v)	Allow M	Θ
Policies	preference	Shipped default				0
Settings	Insert records into	ampped detault	Use current setting		Allow 💌	0
Transfer configuration Other	table Insert record	Shipped default	Use current setting	v	Columns	0
other	columns					
Related Links:	update records in table	Shipped default	Use current setting	•	Allow M	0
ISeries Access for Web ISeries Access ISeries Navigator	Update record columns	Shipped default	Use current setting	(•)	Columns	Ø
iSeries Information Center	Quick view table records	Shipped default	Use current setting	w	Allow M	0
- iSeries Resource Library	Maximum quick view rows	Shipped default	Use current setting	•	1000	0
	Order	Shipped default	Use current settion		No M	0 M

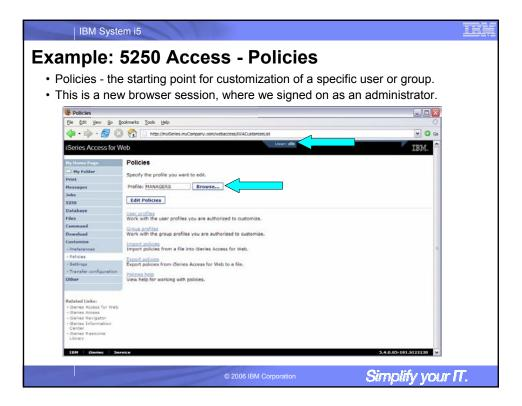
mple:	Simp	le Da	tabase	U	lser	
•	•				DB request (Run	request)
•		s ability t		Ju		
Edit Policies - Databa						
	okmarks Tools Help				a annan coul	
🜳 • 🌳 • 🛃 😡	00		webaccess/WACustomizeData			✓ Ø G
	Requests Run request	Shipped default Shipped default	Use current setting	~	Allow M	0
		Shipped default Shipped default	Use current setting	v	Allow V	0
	Delete	Shipped default	Use current setting	~	Deny V	ő
	Rename	Shipped default	Use current setting	~	Deny V	9
	request			_		_
	Edit request	Shipped default Shipped default	Use current setting	M	Deny M	0
	List request	Shipped default	Use current setting	•	Deny 💌	0
	shortcuts		Use current setting	M	Deny M	-
	Create request shortcut	Shipped default	Use current setting	~	Deny M	Ø
	Copy request shortcut	Shipped default	Use current setting	~	Deny 💌	0
	Delete request shortcut	Shipped default	Use current setting	~	Deny 💌	Ø
	Rename request shortcut	Shipped default	Use current setting		Deny 💌	0
	Request list columns	Shipped default	Use current setting	~	Columns	0
	Run SQL requests	Shipped default	Use current setting	~	Deny M	0
	Run statements other than guery	Shipped default	Use current setting	•	Deny 💌	0
	Copy data to table	Shipped default	Use current setting	~	Deny M	0
	Create new tables	Shipped default	Use current setting	[Allow M	0

IBM System	n i5			Ī
Example:	Simple Da	tabase U	ser	
Turn off the aSave the char	bility to perform th nges	ne remaining da	tabase function	S
😻 Edit Policies - Databa	ise	_		
Ele Edit Yew Go Bo	ookmarks Tools Help			¢
💠 - 🏟 - 🛃 😣	http://my/Series.myCompany.com	webaccess/WACustomizeDatabase?profile	REPORT_MAN	💌 🔕 Go
	Request list Shipped default columns	Use current setting	olumns	0
	Run SQL Shipped default requests	Use current setting 💌 De	any 💌	0
	Run statements Shipped default other than query	Use current setting M De	any 💌	Θ
	Copy data to Shipped default table	Use current setting 🖉 De	any 💌	0
	Create new Shipped default tables	Use current setting 💌 All	low 💌	0
	Append data Shipped default to tables	Use current setting 🖌 All	low 💌	0
	Replace data Shipped default in tables	Use current setting 💌 All	low 💌	0
	Import request Shipped default	Use current setting M De	ny M	0
	Import query Shipped default	Use current setting 💌 De	eny 💌	0
	Extract server Shipped default object data	Use current setting M De	any 💌	0
	Default Shipped default connection	Use current setting M 18	M Toolbox for Java	
	Default Shipped default connection is user preference	Use current setting	any 💌	•
	Add IBM Shipped default Toolbox for Java to connection list	Use current setting	any 💌	θ
	Save Cancel Apply			
IBM iSeries Serv	Policies help View help for editing policies.			5.4.0.05-191.5122130
		© 2006 IBM Corporation	Sir	nplify your IT.

My Requests	Favorites Tools Help						
🕒 Back 🔹 🍙		rch 🤺 Favorites 🜒 Media 🧭	-	🥹 🥅 •			~
Address http://mv	iSeries.myCompany.com/webacces			30 			🗸 🏓 Co
iSeries Access fo			report_m	an			TRM.
ISelles Access I	JI WED						18M.
	My Request	ts					
• My requests							1
- my requests	≪ ≪ [1] ▶ ≫ ⊨	Q					
	Request	Description	Action		Created By	Access	L
	Accounts receivable	Who owes us money	×	Yes	dlb	report_man	
	Find employee record		×	Yes	dlb	*PUBLIC	
	Low inventory	Items below inventory threshold	×	Yes	dlb	report_man	
	Weekly production	Production numbers for the week	<u>x</u>	Yes	dlb	report_man	
	≪ ← [1] → ≫ >	Q					
							~





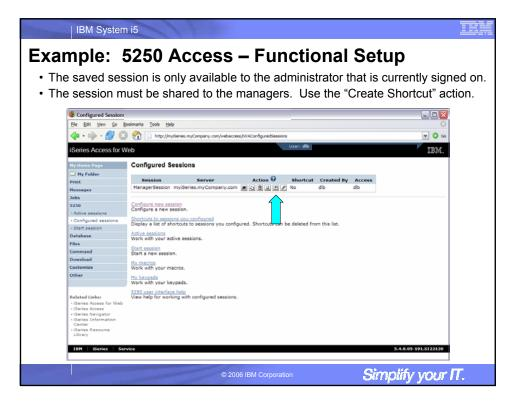


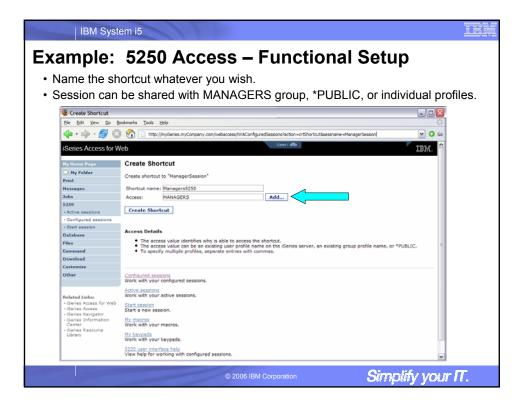
etermine v	whic	ch categor	ies need to be restricted/modi	fied.		
Policies		-			-0	×
Ele Edit yew Go Bo	okmarks	Iools Help			10000000000	Ċr.
🍐 · 🖒 · 🔗 🖸	80	http://mylSeries.myCompar	ry.com/webaccess/IWACustomize?profile =MANAGERS		. 0	Go
	CD -		Useri dlb	V		~
Series Access for W	eb				IBM.	
Ny Home Page	Policie					
Hy Folder						
Print Pointer	Profile:	MANAG				
Messages	Action	Category	Description	Access 0		
Inhs	1	5250	5250 user interface custom settings.	Allowed		
5250	1	Command	Run batch command custom settings.	Allowed		
Database	1	Customize	Preferences and policy administration custom settings.	Allowed		
ides	1	Database	Database tables, requests, and run SQL custom settings.	Allowed		
Command	1	Database connections	Create and edit database connection definitions.	Allowed		
Download	1	Download	Download packages custom settings.	Allowed		
Customize	1	Files	Integrated file system and file share custom settings.	Allowed		1
Preferences	1	General	Page layout, language and character set custom settings.	Allowed		
Policies	1	Jobs	Work with jobs custom settings.	Allowed		
Settings Transfer configuration	1	Heil	Send mail custom settings.	Allowed		
Other	1	Messages	Display messages, send messages, and message queue custom settings.	Allowed		
	1	My Folder	My Folder custom settings.	Allowed		
		Print	Printer output, printers, printer shares and output queue custom settings.	Allowed		
Related Links:	1	Sametime	Lotus Sametime custom settings.	Allowed		
ISeries Access for Web ISeries Access	1	Other	Change password and other miscellaneous custom settings.	Allowed		
 iSeries Navigator 	-					
 iSeries Information Center 	View cur	rent policy settings for all	I categories.			
- ISeries Resource Ubrary		sup members				
	View cur	rent members of this gro	up profile.			
		helo				~

mple [.] F	5250 Access	- Oth	er		
irn off the of	ther non-5250 function	ons. Set to	op level to D	eny.	
				•	
epeat for ea	ch category that sho	ulu be resi	inclea for th		RS gi
E c m o m i c o					
Edit Policies - Comma					
Ele Edit View Go Bo	okmarks Icols Help				
🤏 • 🕪 • 🚰 😡	http://myiSeries.myCompany.com/webacci	ess/IWACustomizeCommand?n	etURL=http%3a%2f%2fp016a	b.rchland.ibm.com%3a2016%2fv	et 🚩 💟 G
iSeries Access for W	eb	User	: dlb		IBM.
My Home Page	Edit Policies - Command				
Print	Profile: MANAGERS				
Hessages	Policy	Derived From 🕡	Action 🕜	Setting	
Jobs	Command access	Profile setting	Use current setting		
5250	Command tab	Shipped default	Use current setting	Allow	0
Database	My commands	Shipped default	Use current setting	Allow V	0
Files	Prompt commands	Shipped default	Use current setting	Allow M	0
Command Download	Retrieve commands	Shipped default	Use current setting	Allow M	0
Customize	Delete commands	Shipped default		Allow M	0
Preferences	Maximum commands user can save	Shipped default		No maximum	0
Policies	My commands list columns	Shipped default		V Columns	0
Settings	My commands sort column	Shipped default		V Name V	õ
Transfer configuration Other	My commands sort order	Shipped default		Marrie Marrie	0
	Maximum characters to display in Command column	Shipped default		No maximum	0
Related Links:	Run commands	Shipped default	Use current setting	Allow M	0
ISeries Access for Web ISeries Access ISeries Navigator	Number of previous commands remembered	Shipped default	Use current setting	v 20	0
 iSeries Information 	Search for commands	Shipped default	Use current setting	Allow M	0
Center iSeries Resource	Default search library	Shipped default	Use current setting	 "LIBL 	0
Library	Search for commands by	Shipped default	Use current setting	Command name	0

IBM Syste	m i5
Example:	5250 Access – Functional Setup
	ator goes to the Configured Sessions link on the 5250 tab. Select new session" link.
Sconfigured Sessions	
	colwarks Tools Help
A	
📥 . 🖄 . 🔯 🖉	
iSeries Access for W	/eb User; dlb IBM.
My Home Page	Configured Sessions
Hy Folder	
Print	Session Server Action 🚱 Shortcut Created By Access
Messages	
Jobs	
5250	Configure a new session.
Active sessions	Shortcuts to esserions you configured Display a list of shortcuts to sessions you configured. Shortcuts can be deleted from this list.
- Configured sessions	
- Start session	Active residence work why your active sessions.
Database	Start session
Files	Start a new session.
Command	My macros
Download	Work with your macros.
Customize	Mr. Keypada Mindu ubu anya keypada
Other	Work with your keypads.
	S2S0 user interface help View help for working with configured sessions.
Related Links: - Geries Access for Web - Series Access - Series Navigator - Geries Information - Genter - Series Resource - Ubrary	
18M iSeries Ser	vice 3.4.0.05-191.5122130
	© 2006 IBM Corporation Simplify your IT.

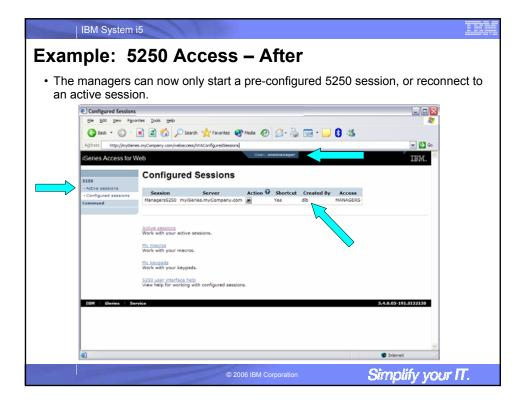
mpie: =		e e Europetie me	
	JZJU ACCes	ss – Functiona	al Setup
administrat	or configuras the	E2E0 accesion acttings t	to be used by the man
auministrat	or configures the	5250 session settings t	to be used by the man
inas include	the server to con	nnect to, color schemes	and many other option
Configure New Session	in		🛛 🔀
Ele Edit View Go Bo	ookmarks Tools Help		0
🌰 • 💩 - 🔗 🔘	http://my/Series.myCompany.com/v	webaccess/WAConfigSession	M 🖸 Go
~ ~ > =	0	User: dlb	
iSeries Access for W	eb	0101:010	IBM.
	Confirmer New Consist		
My Home Page	Configure New Session		
Hy Folder	General		
Print	Session: ManagerSession		
Messages	Default view: Web		1
Jobs	Initial macro:		
5250		×	
Active sessions	Bypass signon		
Configured sessions	Display HTML data in fields		
Start session	Enable advanced JavaScript function	ns	
Database			
Files	Server	0.	
Command	Server: myiSeries.myCompany.com	m	
Download	Port: 23		
Customize	Code page: 37 M		
Other	coso poger en lan		
	Workstation ID	Ø	
	O Use user ID	•	
Related Links	Specify workstation ID		
iSeries Access for Web iSeries Access			
 iSeries Navigator 	Avoid duplicates for this user		
iSeries Information Center	Avoid duplicates with other users		
- iSeries Resource			
Library	View	0	
	Web	Traditional	
	Show navigation bar	Show navigation bar	
	Chaw action links	Chaw action links	×

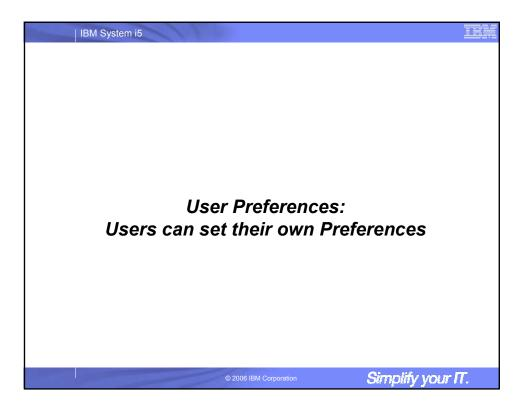




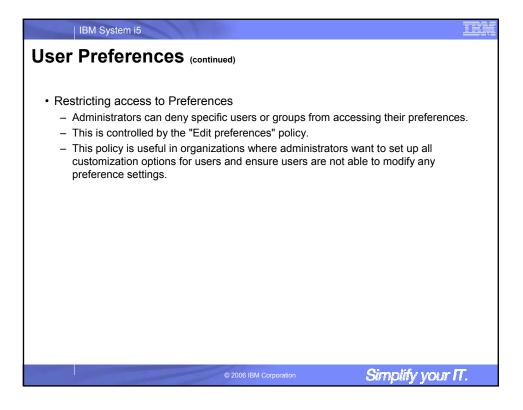
IBM System	n i5					
•	5250 Acces					
 Select the sho 	rtcut to use as the to lock MANAGE	e default s	session se	etti	ngs for the	MANAGERS.
Edit Policies - 5250	okmarks Tools Help					
🦛 • 📩 • 👧 🕅	http://mySeries.myCompany.com/web	access////AC) istomize \$25	D?monfile =MANAGERS			
iSeries Access for W	Co la rente de		User: dlb			IBM.
Ny Home Page	Edit Policies - 5250					
🗀 Hy Folder	Profile: MANAGERS					
Print			<u>_</u>			1
Messages	Policy	Derived From 😧	Action 😧		Setting	
Jobs	5250 access	Shipped default	Use current setting	M	Allow M	0
5250 Database	5250 tab	Shipped default	Use current setting	×	Show 💌	0 _
Files	Start non-configured sessions	Shipped default	Use current setting	*	Deny M)
Command	Prompt when starting non-configured sessions	Shipped default	Use current setting	v	Yes 💌	0
Download	Show server name in title	Shipped default	Use current setting	×	Yes M	0
Customize	Show configured session name in title	Shipped default	Use current setting	v	No 🛩	0
Preferences	Maximum active sessions	Shipped default	Use current setting	~	No maximum M	0
Policies Settings	Inactive session timeout	Shipped default	Use current setting		24 hours	o
Transfer configuration	Active sessions list columns	Shipped default	Use current setting		Columns	e.
Other	Configured session to use for defaults	Shipped default	Use current setting		User defaults	
	Save settings as user defaults	Shipped default	Use current setting		User defaults	
Related Links:	Load settings from user defaults	Shipped default	Use current setting	~	Managers5250 for MANAG Allow	iers 0
· iSeries Access for Web	Load settings from shipped defaults	Shipped default	Use current setting		Allow 💌	õ
ISeries Access ISeries Navigator	Switch between Web/Traditional views	Shipped default	Use current setting	×	Allow M	õ
iSeries Information Center	Edit active session settings	Shipped default	Use current setting		Allow M	0
iSeries Resource Library	Bypass signon	Shipped default		_	Allow M	0
Uorary	Display HTML data in fields	Shipped default	Use current setting	×		0
	Adverted In a Carlet attac	Chinesed default	Use current setting	×	Allow 💌	· ·
		© 2006 IBM Co	orporation		Sim	plify your IT.

		R 4			0.0.44		
ple: 5250 A		— IVI	ore 52	:5	u Sett	ings	
•						•	
II 5250 policies to D	eny, excep	ot Conf	figured Se	ssi	ions and S	Start Co	ont
ions			0				
may also want to all	ow them to	acces	s wy key	ра	ds and My	/ Macro	S.
Edit Policies - 5250						_ 0	X
Je Edit Vew Go Bookmarks Tools Help							ँ
🛊 • 📦 - 🔗 💿 🚷 🗋 http://my5eri	es.myCompany.com/webacces	s/WACustomize525	07retURL=http%3a%2f%2f	0016ab	rchland.ibm.com%3a2016%	2fwebacce 🛩 🚺	Go
Configured session	ns Prof	file setting	Use current setting	v	Allow M		^
Create configur		oped default	Use current setting		Deny M	0	
Start configured	I session Ship	oped default	Use current setting		Allow M	0	
Copy configure	d session Ship	oped default	Use current setting	~	Deny M	0	
Delete configur	ed session Ship	oped default	Use current setting		Deny M	0	
Rename configu	red session Ship	oped default	Use current setting	~	Deny M	0	
Edit configured	session Ship	oped default	Use current setting	~	Deny M	0	
List configured	session shortcuts Ship	pped default	Use current setting	~	Deny M	0	
Create configur	ed session shortcut Ship	pped default	Use current setting	×	Deny M	0	
Copy configure	d session shortcut Ship	pped default	Use current setting	~	Deny M	0	
Delete configur	ed session shortcut Ship	pped default	Use current setting	~	Deny M	0	
Rename config	ired session shortcut. Ship	pped default	Use current setting	~	Deny M	0	
Configured ses	sions list columns Ship	pped default	Use current setting	-	Columns	0	
My keypads	Ship	pped default	Use current setting	•	Allow M	0	
My macros	Ship	pped default	Use current setting	-	Allow 💌	0	
Record macro		pped default	Use current setting	•	Allow M	0	
Play macro		pped default	Use current setting	•	Allow will	0	1
Play initial mac		pped default	Use current setting	•	Allow M	0	
Copy macro		pped default	Use current setting	~	Allow 💌	0	
Delete macro		pped default	Use current setting	~	Allow M	0	1
Rename macro		pped default	Use current setting	~	Allow M	0	
Edit macro		pped default	Use current setting	~	Allow M	0	
List macro shor	touts Ship	pped default	Use current setting	~	Allow 💌	0	v

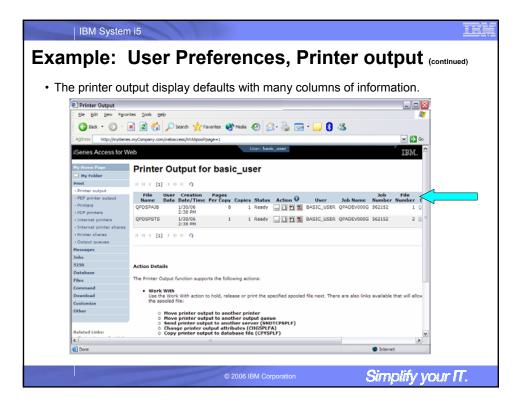


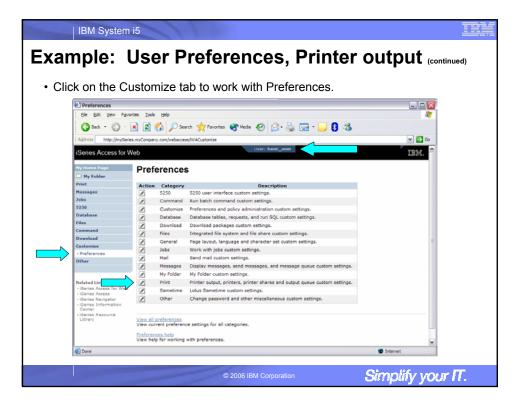


 User Preferences The Preferences function allows users to customize iSeries Access for Web settings to meet their needs. By default, all users are allowed to modify their preferences. 	
settings to meet their needs.	
 By default, all users are allowed to modify their preferences. 	
,,,	
• Preferences are a subset of the complete list of available policy settings.	
 Users can set the following types of preferences Column inclusion and ordering for functions that display output in columns. Number of rows per page to display on output. Show or hide navigation bar tabs. Preferred language and character set. Database table filters and default database connection. Number of commands to save in the run command history. 	
© 2006 IBM Corporation Simplify your IT.	



IBM System i5	
Example: User Preferences, Printer o	utput
 The following screen shots step through setting a user pref output. 	erence for Printer
 This example shows the default printer output page for user BASIC_USER. what settings the user can modify to change the printer output the printer output page after user BASIC_USER modifies the 	
 When the policy is set, it takes effect immediately. 	
	Cimetif
© 2006 IBM Corporation	Simplify your IT.

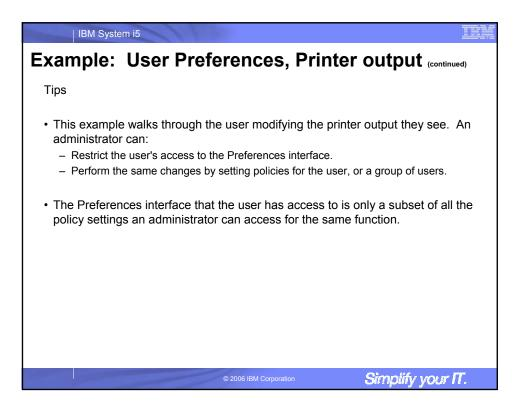




IBM System	i5						
nple: l	User Prefe	erenc	es, Pr	ir	nter ou	ıtpu	t (continue
ck on the Dr	int category.						
	0,						
ck on the Co	olumns button fo	r the "Pri	nter outpu	ıt li	ist column	s" Pre	ference.
				_			
Edit Preferences - Pri Edit Preferences - Pri							
Ele Edit View Favori							
🌀 Dack 🔹 🕥 🗉	🔺 📓 🏠 🔎 Search 🤺 Favorite	is 🔮 Media 🥝	🖉 • 🌺 🗔 • 🚺	. 8	3 🚳		
Address http://mvSeries	s.myCompany.com/webaccess/WACustomizePri	10				- D	Go
			asic_user				
iSeries Access for W	/eb	open a				IBM.	
Hy Home Page	Edit Preferences - F	Print					
Hy Folder							
0.111							- 1.0
Print	Preference	Derived From 😡	Action 📀		Setting		
Messages	Preference Print tab	Derived From Shipped default	Action Use current setting	~	Setting	0	
Messages Jobs				×		Ø	
Messages Jobs 5250	Print tab Printer output Preferred format to preview AFP			~		0	
Messages Jobs	Print tab Printer output Preferred format to preview AFP output	Shipped default	Use current setting	¥	Show M	0	
Messages Jobs 5250 Database	Print tab Printer output Preferred format to preview AFP output Preferred format to preview SCS output	Shipped default Shipped default Shipped default	Use current setting	_	Show M		
Messages Jobs 5250 Database Files	Print tab Printer output Preferred format to preview AFP output Preferred format to preview SCS	Shipped default	Use current setting	¥	Show M	0	
Messages Jobs 5250 Database Files Command	Print tab Printer output Preferred format to preview AFP output Preferred format to preview SCS output	Shipped default Shipped default Shipped default	Use current setting Use current setting Use current setting	¥	Show W PNG W PNG M	0	
Messages Jobs 5250 Database Files Command Download	Print tab Printer output Preferred format to preview AFP output Preferred format to preview SCS output Printer output list columns	Shipped default Shipped default Shipped default Shipped default	Use current setting Use current setting Use current setting Use current setting	>	Show M PNG M Columns	0	
Messages Jobs 5250 Database Files Command Download Customize	Print tab Printer output Preferred format to preview AFP output Preferred format to preview SCS output Printer output list columns Use Infoprint Server if installed	Shipped default Shipped default Shipped default Shipped default Shipped default	Use current setting Use current setting Use current setting Use current setting Use current setting	> >	Show M PNG M PNG M Columns	0	
Messages Jobs 5250 Database Files Command Domhoad Customize - Drafarances	Print tab Printer output Preferred format to preview AFP output Preferred format to preview SCS output Printer output list columns Use Informit Server if insalled PDF output settings prompt mode	Shipped default Shipped default Shipped default Shipped default Shipped default Shipped default	Use current setting Use current setting Use current setting Use current setting Use current setting Use current setting	× × ×	Show w PNG w Columns Yes w Basic w	0	
Messages Jabs 2530 Database Files Command Download Costomize - Orderances Other	Print tab Printer output Preferred format to preview AFP output Output Printer output fat columns Use Inforprit Server if installed PFP output satings promet Default PDP output settings	Shipped default Shipped default Shipped default Shipped default Shipped default Shipped default	Use current setting Use current setting Use current setting Use current setting Use current setting Use current setting	× × ×	Show w PNG w Columns Yes w Basic w	0	
Messages Jabs 5250 Database Files Command Download Coutomize - Orderances Other Related Licks: - Idense Access for Web	Print tab Printer output: Preferred format to preview APP output Preferred format to preview SCS output Printer output list columns Use Infoprint Server if installed PDP output settings prompt mode Default PDP output settings PDP printer output	Shipped default Shipped default Shipped default Shipped default Shipped default Shipped default	Use current setting Use current setting Use current setting Use current setting Use current setting Use current setting	M M M M	Show w PNG w PNG ov Columns Yes w Basic w Settings	0	
Nessages John 5250 Database Files Command Devenload Castomize - Orderances Other	Print tab Printer output Prefered format to preview AFP Prefered format to preview SCS output Printer output list columns Use Informit Server # installed PDP output settings promet mode Default PDP output settings PDP printer output PDP printer output list columns	Shipped default Shipped default Shipped default Shipped default Shipped default Shipped default	Use current setting Use current setting Use current setting Use current setting Use current setting Use current setting	M M M M	Show w PNG w PNG ov Columns Yes w Basic w Settings	0	
Messages Jahs 5250 Database Files Command Download Castomize - Shafarances - Shafaranc	Print tab Printer output Preferred format to preview APP output Printer output list columns Use Infoprint Server if installed PDF output settings promot mode Default PDF output settings PDF printer output list columns PDF printer output list columns PDF printer output list columns	Shipped default Shipped default Shipped default Shipped default Shipped default Shipped default Shipped default	Use current setting Use current setting	N N N N	Show W PNG W PNG W Ves W Basic W Settings FALL	0	
Hessages Jabs 5250 Database Files Command Download Coutomize Conto	Print tab Printer routout Meterset format to preview APP output Priferred format to preview SCS output Printer output list columns Use Informat Server if installed PDP output settings prompt mode Default PDP output settings PDP printer output list columns Printers Printers filter	Shipped default Shipped default Shipped default Shipped default Shipped default Shipped default Shipped default	Use current setting Use current setting	N N N N N N N N N N N N N N N N N N N	Show W PNG W PNG W Columns Yes W Basic W Settings *ALL Basic W		
Nessages Jobs 5250 Database Files Command Download Costomize - Ibrafennas Other - Gafes Ravigator - Gafes Ravigator - Gafes Ravigator - Gafes	Prints tab Printer output: Preferred format to preview AFP output Printer output last columns Use Informit Server il installed PFD eutput satings promet mode Default PDP output settings PFD printer output PCP printer output last columns Printers Printers Printers list view Printers list columns - basic	Shipped defauk Shipped defauk Shipped defauk Shipped defauk Shipped defauk Shipped defauk Shipped defauk Shipped defauk Shipped defauk	Use current setting Use current setting	N N N N N N N N N N N N N N N N N N N	Shor W PNG W PNG W Columns Columns Columns FALL Basic W Columns Columns Columns Columns		
Hessages Jabs 5250 Database Files Command Download Coutomize Conto	Print lab Printer routuit Meteroped format to preview APP output Printer output list columns Use Informit Server if installed PDF output settings promet mode Default PDF output settings PDF printer output list columns Printers Printers Titer Printers Titer Printers Titer Printers Titer Printers List view Printers List view Printers List columns - Basic Printers List columns - Advanced	Shipped default Shipped default Shipped default Shipped default Shipped default Shipped default Shipped default Shipped default	Use current setting Use current setting	N N N N N N N N N N N N N N N N N N N	Show W PNG W PNG W Columns Yes W Basic W Settings *ALL Basic W		
Hessages Jabs 5250 Database Files Command Download Coutomize Conto	Print lab Printer output Preferred format to preview AFP Printer output Printer output is columns Use Informat to preview SCS Output Printer output list columns Use Informat Server if installed Default PDF output settings Prof output settings Printer output PDF printer output Printers Ist columns - Basic PDF printers Printers Ist columns - Basic Printers Ist columns - Managed PDF printers	Shipped default Shipped default Shipped default Shipped default Shipped default Shipped default Shipped default Shipped default Shipped default	Use current setting Use current setting	X X X X X X X X X X X X X X X X X X X	Shor W PNG W PNG W Columns Columns Columns Columns Columns Columns Columns Columns	0 0 0 0 0 0 0 0 0 0 0 0 0 0 0 0 0 0	
Hessages Jabs 5250 Database Files Command Download Coutomize Conto	Print lab Printer routuit Meteroped format to preview APP output Printer output list columns Use Informit Server if installed PDF output settings promet mode Default PDF output settings PDF printer output list columns Printers Printers Titer Printers Titer Printers Titer Printers Titer Printers List view Printers List view Printers List columns - Basic Printers List columns - Advanced	Shipped defauk Shipped defauk Shipped defauk Shipped defauk Shipped defauk Shipped defauk Shipped defauk Shipped defauk Shipped defauk	Use current setting Use current setting	N N N N N N N N N N N N N N N N N N N	Shor W PNG W PNG W Columns Columns FALL Basic W Columns Columns Columns Columns Columns Columns Columns		

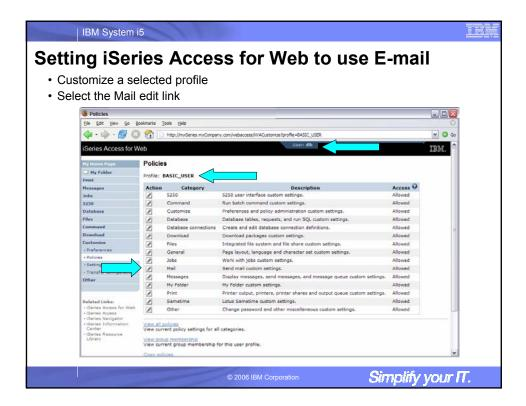
IBM System i5				
mple: U	ser Pr	efei	ences, Prin	ter output (continued)
			oggled off/on by cheo mediately save the c	-
Columns - Printer Outp	ut			
Ele Edt Vew Favorite				<u> </u>
A	A A Orach	An Environment	😢 Meda 🥝 🔗 - 🌺 🖂 - 📒 🕄	
😋 Back - 🐑 - 📕	Search	7 revorites	🕰	
Agdress http://myiSeries.m	yCompany.com/webaccess/IN	ACustomizePrint		¥ 🛃 60
iSeries Access for Web	6		User: basic_user	IBM. 🚔
My Home Page	Columns - Pr	inter Ou	tput	
Hy Folder			-	
Print Messages	Select which columns to d	isplay.		
Jobs	Column	Order		
5250	🕑 File Name	V		
Database	User Data	AV		
Files	Creation Date/Time	AV		
Command	Pages Per Copy	A V		
Download Customize	Copies	AV		
Preferences	Status			
Other	Action			
Related Links:	User User			
iSeries Access for Web	Job Name			
iSeries Access iSeries Navigator	Job Number			
iSeries Information Center	File Number			
iSeries Resource Library	 Output Queue 	A Y		
Library	Priority	AY		
	 Form Type 			
	Printer			
ane Done				Internet
		C	2006 IBM Corporation	Simplify your IT.

IBM System	i5
Example:	Jser Preferences, Printer output (continued)
 The printer out 	put display now only has a few columns.
Printer Output Je gat yew Paro Sac • • • • • • • • • • • • • • • • • • •	🖹 🖻 🕎 🔑 Search 🔆 Favorites 🛞 Meda 🤣 😥 - 🌺 🖂 - 📙 🕃 - 🍇 smyCompany.com/webaconse/WASpool
- Internet printer shares - Pinter shares - Output courses - Output courses - Stabs - Stabs - Stabs - Stabs - Counsmand - Coun	Action Details The Printer Output function supports the following actions: Work With Use the Work: With action to hold, release or print the specified spooled file next. There are also links available that will allow you to perform the following actions on the spooled file: O Move printer output to another printer O move printer output to another server (SNOTOPSPUF) O Change printer output attributes (CRISEPLA).
Related Links: - Garies Access for Web - Chains Access for Web - Done	Copy printer output to database file (CPYSPLF) View Use the View action to view the printer output. Output Determet Output Out





IBM System i5
E-mail Customization
 iSeries Access for Web allows you to e-mail – Database query results, printer output PDFs, command completion notifications, etc.
 E-mail notifications can also be sent when items are placed into personal folders.
 Using the Mail function Users must first have an email address configured for their user profile. The administrator may configure this or allow users to configure their own email address in the Mail settings.
 The administrator must also specify the name of the SMTP mail server to be used by the user profile or group.
 If the user has an SMTP user ID and SMTP domain defined in an i5/OS directory entry, those values will be used, unless other values are entered into the iSeries Access for Web configuration.
 Individual users may be restricted from using the Mail function using the Mail Preferences function.
© 2006 IBM Corporation Simplify your IT.



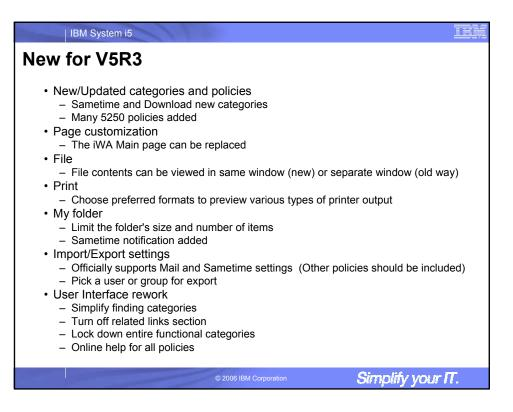
IBM Syste	em i5					
Setting iSer	ies Access	s for We	b to us	е	E-mail (continue	d)
					_	
Enter SMTP	mail server nar	me, enter E	z-mail addr	es	S	
😻 Edit Policies - Mail						_ 🗆 🔀
Elle Edit View Go Bo	ookmarks Tools Help					0
🦛 • 🔿 😒	http://myiSeries.myComp	any.com/webaccess/iWACus	stomizeMail?profile=BASIC_U	JSER		🛩 🔕 Go
iSeries Access for W	/eh		User: dlb	3		IBM.
Identes Access for M						
My Home Page	Edit Policies - Mail					
D My Folder	Profile: BASIC_USER					
Print	_	0	0			
Messages	Policy Mail access	Derived From Shipped default	Action 🚱		Setting	0
Jobs			Use current setting	4	Allow M	0
5250 Database	Send mail	Shipped default	Use current setting	Y	Allow M	0
Files	SMTP mail server	Shipped default	Use current setting	~	mySMTP.com	
Command	E-mail address	Shipped default	Use current setting	~	basic_user@mySMTP.com	
Download	E-mail address is user	Shipped default	Use current setting	¥	Allow M	0
Customize	preference					
Preferences	Save Cancel Apply					1
Policies						
Settings	Policies help View help for editing policies.					
Transfer configuration						
Other						
Related Links:						
· iSeries Access for Web						
ISeries Access ISeries Navigator						
 iSeries Information 						
Center iSeries Resource						
Library						
18M Series Ser	uize.				54005	191.SI22130 M
ton Genes Ser					5.410.050	
		@ 2000 IDA	1.0		Cimplify	A MEAN PROFILE
		© 2006 IBN	A Corporation		Simplify	yourn.

a iSeri	es Access	s for W	Veh to	119	se F-mail	(continued
9 10011				u.		(continueu
ect My Fol	der link from m	nain Cust	omize cat	teq	ories page	
-						
get notified	when items ar	re added	to Person	nal	folder, enable	e it and a
ress						
1633						
Edit Policies - My Fol	Ider					_ 🗆 🔀
	ookmarks Tools Help			-		
4	A D hitselfestades on Barray	u con la character dura d	stomizeMyFolder?profile =8A3		ED.	Y () 60
	in the state of the second sec	iy contraction and a constraint action	User: dlb	010.000	DA	
iSeries Access for W	/eb		User: did			IBM.
Ny Home Page	Edit Policies - My Folder					
D Hy Folder						
Print	Profile: BASIC_USER					
Messages	Policy	Derived From 😡	Action 😡		Setting	
Jobs	My Folder access	Shipped default	Use current setting	M	Allow M	0
5250	My Folder tab	Shipped default	Use current setting		Show 💌	0
Database	Create folder items	Shipped default	Use current setting	~	Allow M	0
Command	Rename folder items	Shipped default	Use current setting	~	Allow 💌	0
Download	Copy folder items	Shipped default	Use current setting	~	Allow M	0
Customize	Copy folder items to file	Shipped default	Use current setting	~	Allow M	0
Preferences	Mail folder items	Shipped default	Use current setting	M	Allow M	0
Policies	Mark folder items	Shipped default	Use current setting	M	Yes M	0
Settings Transfer configuration	opened/unopened My Folder notification	Shipped default	Use current setting	×	E-mail and Sametime	1
Other	Notify on new folder items					0
	Notify on folder items	Shipped default	Use current setting		Yes M	ő
	threshold		use current secong			•
+ iSeries Access for Web	Folder items threshold	Shipped default	Use current setting	v	100 🛩 %	Ø
iSeries Access iSeries Navigator	Notify on folder size threshold	Shipped default	Use current setting		Yes 💌	0
 iSeries Information 	Folder size threshold	Shipped default	Use current setting	V	100 💌 %	1 0
Center ISeries Resource	E-mail address to notify	Shipped default	Use current setting		basic_user@mySMTP.com	
Library	Sametime user to notify	Shipped default	Use current setting	v		0

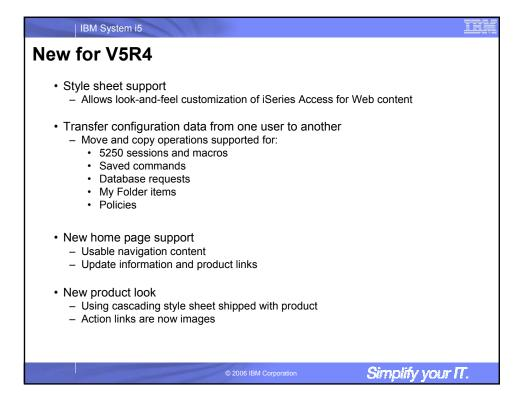
IBM Syste		h and F west	
ng i Serie	es Access for We	eb and E-mail	
-		1.5	
	abase function, the Exce		m the Run SQL fund
an be e-mai	led when the query comp	oletes.	
😻 Run SQL			
	ookmarks Tools Help		
Ele Edit Yew Go			
4 · · · · · ·	http://mytSeries.myCompany.com/webaccess/WADb	RunSQL	2 Q Go
iSeries Access for V	Veb	Users elle	IBM.
Hy Home Page	Run SQL		
D Hy Fulder	inter out		
Print	SQL Statement	0	
Hessages	SELECT * FROM QIW5.QCUSTCDT		
Jobs			
5250 Database			1.00
• Tables			
Tables My requests			
+ Run SQL		SQL Wizard	
- Copy data to table			
· Import request	SQL Output	0	
+ Import query	Type: Microsoft Excel XML (.xml)	Settings	
Extract server data	Destination: Browser		
Files	Browser		
Command	Integrated File System	9	
Download	Format Mail as attachment Date: 1/31/Personal folder		
Customize			
Other	Time: 6:50:13 AM		
	A CONTRACTOR AND	-	
CONTRACTOR AND	Connection		
Related Links:	Connection: IBM Toolbox for Java - LP016AB.RCHLA	ND.IBM.COM	
ISeries Access for Web ISeries Access			
- iSeries Navigator	Run SQL Save Request		
Series Information Center			1.1
Section Barrows	SOL Statement Details		×
		M Corporation	Simplify your IT.



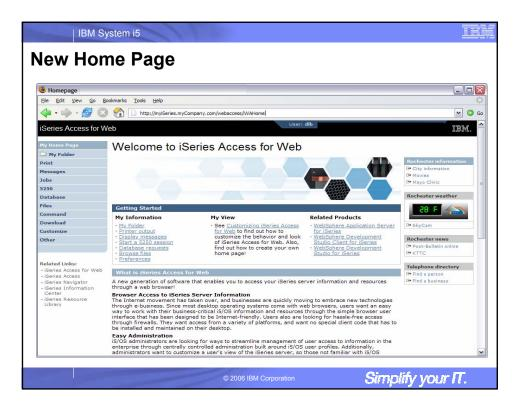




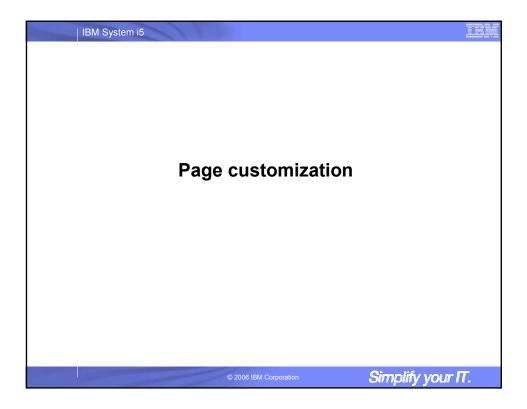
/ TAP 1/5	D 3				
/ for V5	NJ	(continue	ed)		
eries Acces ommunity se nly administ	erver,	etc.)			time intervals, ports,
Settings					
	gookmarks Io	ois gelp			0
4 · · · · ·	3 🔗 🕞	http://my/Series.my	Company.com/webaccess/WAS	iettood	V Q 60
W W	0	the free to a link	and the street of the street o	Users allh	
iSeries Access for V	Neb			Contract and	IBM.
Print Western Print Prin	Settings				
Hy Home Page	Settings				
Print	Settings	apply to all users	of this instance of iSeries	Access for Web.	
Messages	Action	Category	Descri	ption	
Jabs		5250	5250 user interface sett		
3250		Connection pool	iSeries Access server jo	bs connection settings.	
Database		Sametime	Lotus Sametime server	settings.	
Files	1000				
Command					
Download					
Customize					
Preferences					1
· Policies					
- Settings					
Transfer configuration					
Other					
Related Links:					
deries Access for Web Geries Access					
+ iSeries Navigator					
+ iSeries Information Center					
+ iSeries Resource					
Library					
1000					



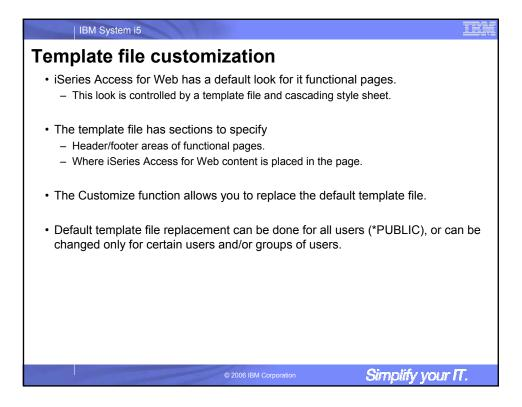
	ion Data		
Eile Edit View Go E	ookmarks Tools Help		Q
🗣 • 🔶 - 🥵 🗵	http://myiSeries.myCompan	ny.com/webaccess/iWATransferCfg	💌 💽 Go
iSeries Access for V	/eb	User: dlb	
			LDM.
My Home Page	Transfer Configuration D	Data	
D My Folder	Profiles		
Print	From profile:	Browse	
Messages			
Jobs	To profile:	Browse	
5250	Action to Perform	0	
Database	Copy	U	
Files	O Move		
Command	Move		
Download	Data to Transfer	Ø	
Customize	5250 sessions	•	
Preferences	5250 macros		
Policies			
Settings			
Transfer configuration	Database requests		
Other	Folder items		
	Policies		
Related Links:			
· iSeries Access for Web	Transfer Data		
iSeries Access	Transfer configuration data help		
iSeries Navigator iSeries Information	View help for transferring configur	ration data.	
Center • iSeries Resource			



	stem i5											
lew Pro	duct	Loo	k									
			-									
If you don't l	ike the	new loc	ok									
• Use Cus	tomizo	to chong			omt	omn	lato/style	ch	oot			
								: 511	eel			
 Change 	to use t	ext inste	ad of im	nades fo	or ac	tion I	inks					
0				•								
 These set 	ettings a	are in Ge	neral se	ection o	t pol	icies						
	-				•							
-												
Printer Output												
Elle Edit View Go Bo	okmarks <u>T</u> ools	Help										
🖕 • 🛶 · 🛃 🔘	😭 🗋 htt	tp://myiSeries.my0	Company.com/w	ebaccess/iWASp	lood							~ 0
C	- 1-					User	dlb.					
Series Access for W	eb											IBM.
My Home Page	Printer O	utput for d	b									
My Folder	14 24 4 FT		-									
Print	-	IZ K W K										
Printer output	File Name	User Data	Creation Date/Time	Pages Per Copy	Copies	Status	Action 😧	User	Job Name	Job Number	File	Out
PDF printer output Printers	QPJOBLOG	IMBLDJAVA	7/30/04	3		Ready		DLB	IMBLDJAVA	198284	1	\$BLDJA
PDF printers	OPRINT		8:14 AM 10/10/05	1	1	Ready		DIB	OIIASRV	413821	1	OUSRS
Internet printers			11:59 AM	-								
Internet printer shares	QPRINT		10/10/05 11:59 AM	1	1	Ready	🗅 🛍 🖾	DLB	QIIASRV	413837	1	OUSRS'
Printer shares	QPRINT		10/10/05	1	1	Ready	🗋 🔁 ଅ	DLB	QIIASRV	413827	1	OUSRS
Output queues	OPRINT		11:59 AM 10/14/05	1	1	Ready		DIB	QIIASRV	417733	1	OUSRS
lobs			9:42 AM	-								
5250	QPJOBLOG	QPADEV000G	1/11/06 7:15 AM	3	1	Ready	🗋 🛍 🎇	DLB	QPADEV000G	530816	1	OUSRS'
Database	QPJOBLOG	QPADEV000G	1/11/06 10:34 AM	2	1	Ready	🗅 🖻 🛍	DLB	QPADEV000G	530882	1	QUSRS
Files	QPRINT		10:34 AM 1/18/06	1	1	Ready	🗋 🛍 🛍	DLB	QPRTJOB	546623	1	QUSRS
			6:55 AM						-			
	QPRINT		1/18/06 6:55 AM	1	1	Ready	🗅 🛍 🖾	DLB	QPRTJOB	546623	2	OUSRS'
Download			1/18/06	1	1	Ready	🗅 🖻 🔳	DLB	QPRTJOB	546623	3	OUSRS
Download Customize	QPRINT					Ready		DLB	QPRTJOB	546623	4	OUSRS
Download Customize	QPRINT QPRINT		6:57 AM 1/18/06	1	1	Ready						
Download Customize Other	QPRINT	ORADEVORDO	1/18/06 6:58 AM						OBADEVOOOG		4	OUGDEN
Download Customize Other Related Links: • (Series Access for Web	QPRINT QPJOBLOG	QPADEV000G	1/18/06 6:58 AM 1/24/06 6:29 AM	2	1	Ready	🗅 🖻 🖾	DLB	QPADEV000G	553698		OUSRS'
Command Download Customize Other Related Links: · Saries Access for Web · Saries Access	QPRINT QPJOBLOG	QPADEV000G QPADEV000G	1/18/06 6:58 AM 1/24/06 6:29 AM		1			DLB	QPADEV000G QPADEV000G	553698		OUSRS'



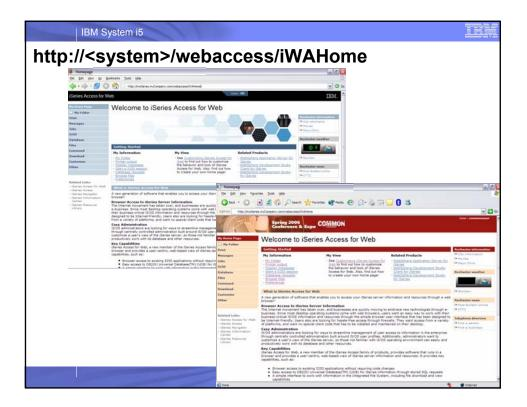
IBM System i5	IHK
Home Page Customization	
 A default home page is displayed when the iWAHome servlet is invoked. http://<mysystem.mycompany.com>/webaccess/iWAHome</mysystem.mycompany.com> It's a starting point to highlight functions. It's an example of how to build your own home page or pages that access iSeries Access for Web functionality. 	
The Customize function allows you to replace the default home page.	
 Default home page replacement can be done for all users (*PUBLIC), or can be changed for only certain users and/or groups of users. 	
Demo coming up!	
 Great article - example "Build a quick and easy Web site with iSeries Access for Web" - Janet Weber <u>http://www.ibm.com/servers/eserver/iseries/access/pdf/build_website_article.pdf</u> iSeries 400 Experts Journal 	
© 2006 IBM Corporation Simplify your IT	




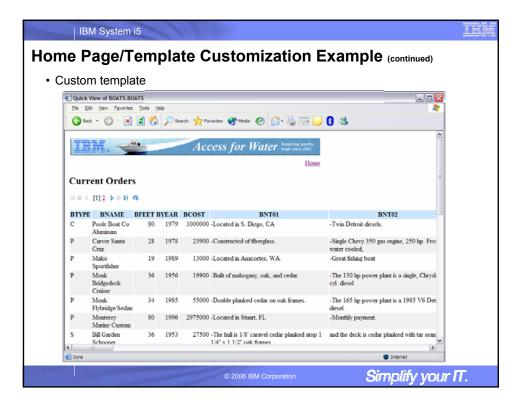
IBM System i5	
Special tags	
 Within the home page and template .html files When these tags are encountered by the iSeries the appropriate content. 	
Special tags	Replaced with
- %%CONTENT%%	functional content for the page, separates the header/footer
 %%include section=file%% 	HTML section/fragment to include
– %%MENU%%	navigation bar
– %%STYLESHEET%%	default style sheet
– %%STYLESHEET_CLASSIC_COLORS%%	default style sheet prior to V5R4
– %%TITLE%%	title of the page
– %%SYSTEM%%	name of iSeries being accessed
– %%USER%%	i5/OS user profile used to access the server
– %%VERSION%%	version of iSeries Access for Web
For detailed information on these special tags	
 V5R4 iSeries Access for Web Info Center Connecting to iSeries->iSeries Access->iSeries A 	ccess for Web->iSeries Access for Web in a web
	s Access for Web->Default page content->Home page
 iSeries Access for Web Open Lab has an exerc 	5 1 5
 Demonstration information later in this presenta 	tion.
© 2006 IBM Cor	poration Simplify your IT.

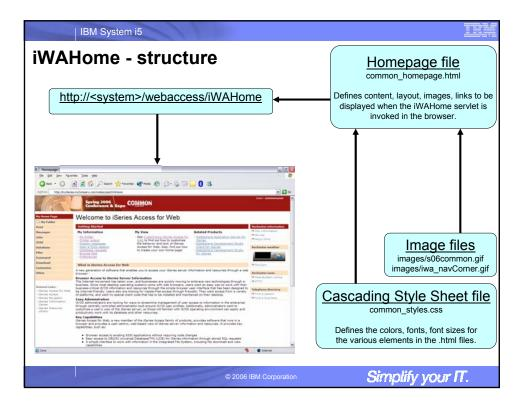


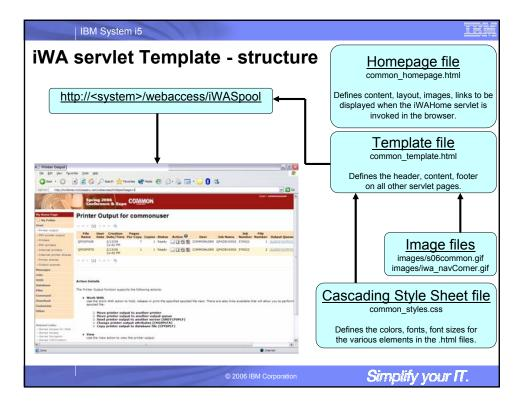
Homepage		iWAHome s		_ 8 🔀
Ble Edit View Favo	rites Tools Help			27
And . A.	🖹 🔹 🏠 🔎 Search 🔸	"Favorites 🔮 Media 🤣 🍰 - 💑 🔜	0.8	
Gun C	🗖 🖬 🕼 📐 search 📈	ratorites 🚭 metra 🚱 🔯 🖾	<u> </u>	
Address http://myiSerie	es.myCompany.com/webaccess/WAHon	e		🛩 🄁 Go
	Spring 2006 Conference & Ex	PO COMMON		Useri commonuser
My Home Page	Welcome to iSe	ries Access for Web		
Hy Folder	welcome to ise	alles Access for Web		
Print	Getting Started			Rochester information
Messages	My Information	My View	Related Products	G+ City information G+ Movies
Jobs	My Folder	 See Customizing iSeries Access for 	WebSphere Application Server for	G+ Mayo Clinic
5250	Printer output Display messages	Web to find out how to customize the behavior and look of iSeries	· WebSphere Development Studio	a najo sinis
Database	Start a 5250 session Access for Web. Also, find out how	Client for iSeries	Rochester weather	
Files	Database requests Browse files	to create your own home page!	 WebSphere Development Studio for iSeries 	
Command	Preferences			
Download				
Customize	What is iSeries Access for			0+ SkyCam
Other	A new generation of software t browser!	hat enables you to access your iSeries server in	formation and resources through a web	Rochester news
	Browser Access to iSeries S	innuer Information		0+ Post-Bulletin online
	The Internet movement has ta	ken over, and businesses are quickly moving to		0+ KTTC
Related Links:		operating systems come with web browsers, use tion and resources through the simple browser of		
 iSeries Access for Web 	be Internet-friendly. Users also	are looking for hassle-free access through fire	valls. They want access from a variety	Telephone directory
 iSeries Access iSeries Navigator 		ial client code that has to be installed and maint	ained on their desktop.	0+ Find a person 0+ Find a business
 iSeries Information 	Easy Administration	o for ways to streamline management of user a	coass to information in the enterprise	C+ PING & COSINESS
- iSeries Resource Library	through centrally controlled ad	ministration built around i5/OS user profiles. Ad iSeries server, so those not familiar with i5/OS	ditionally, administrators want to	
	Key Capabilities iSeries Access for Web, a new	member of the iSeries Access family of product entric, web-based view of iSeries server inform		
	 Easy access to D82(R) 	ing 5250 applications without requiring code cha Universal Database(TM) (UDB) for iSenes inform rk with information in the Integrated File Syster	ation through stored SQL requests	~



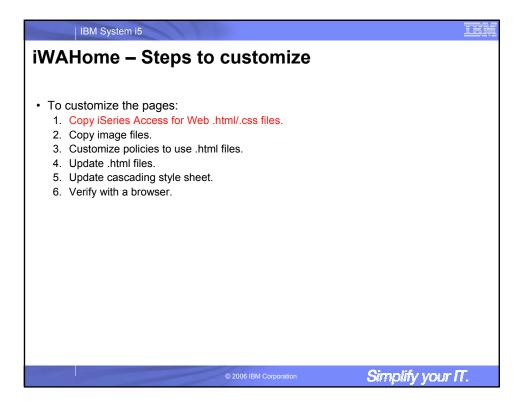




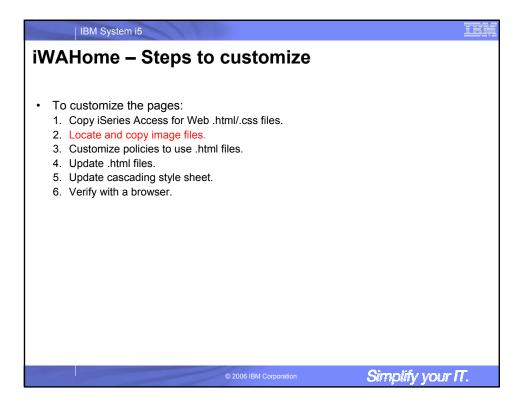




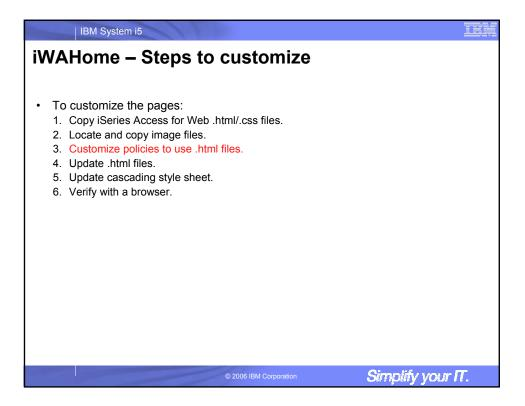




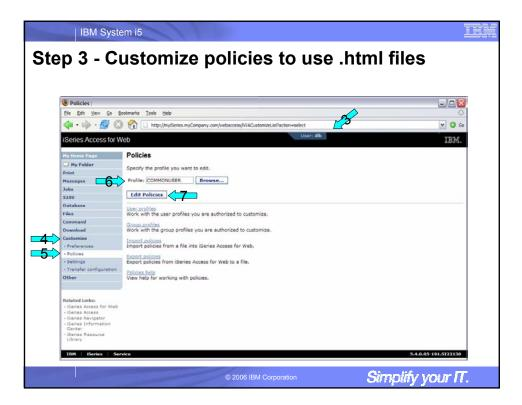
BM System i5
Step 1 - Copy iSeries Access for Web .html/.css files
 iSeries Access for Web provides the source for the default pages Home page for iWAHome servlet Template for all other servlets Cascading Style Sheet to control the styling of HTML elements These source files can be used as a starting point for customization. Copy the default file(s) supplied to a new location in the integrated file system so they can be modified.
 Steps to copy the files: MKDIR DIR('/common_homepage') CPY OBJ('/qibm/proddata/access/web2/html/en/homepage.html') TOOBJ('/common_homepage/common_homepage.html') CPY OBJ('/qibm/proddata/access/web2/html/en/webaccess.html') TOOBJ('/common_homepage/common_template.html') CPY OBJ('/qibm/proddata/access/web2/html/en/iwa_styles.css') TOOBJ('/common_homepage/common_styles.css') WRKLNK OBJ('/common_homepage') Option #9 to work with authorities Grant *PUBLIC *RWX Repeat for all subdirectories and files
© 2006 IBM Corporation Simplify your IT.



IBM System i5	TEM
Step 2 - Locate and copy image files	
 Within the HTML source, images can be specified. Locate an image (i.e. your company logo/banner) you can use. The image file will need to reside in the same directory, or a directory below, as the .html files that refer to them. Locating the image files in some other location will require HTTP server configuration updates. Copy the file(s) to an images subdirectory in the integrated file system, below the location of the .html source. 	
 Steps to copy the files: MKDIR DIR('/common_homepage/images') Copy your image files to the /common_homepage/images directory. We are using common_banner.gif, iwa_navCorner.gif WRKLNK OBJ('/common_homepage/images') Option #9 to work with authorities Grant *PUBLIC *RWX Repeat for all subdirectories and files 	
© 2006 IBM Corporation Simplify your	Π.



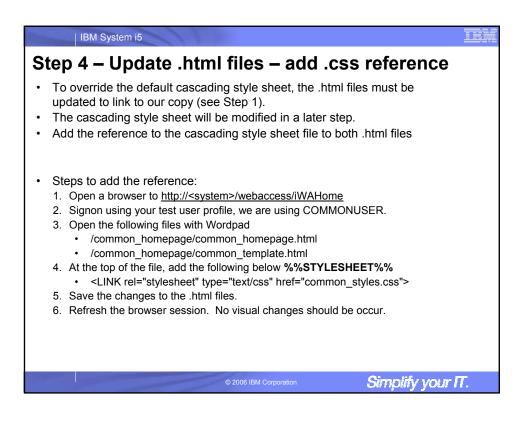
IBM System i5
Step 3 - Customize policies to use .html files
 iSeries Access for Web policies need to be changed to use the .html files. This will allow you to verify the incremental changes to the .html source in the following steps. Customize policies for a test user profile to use the modified .html files.
 Steps to set policies: Identify a test i5/OS user profile you can use, or CRTUSRPRF USRPRF(COMMONUSER) PASSWORD() USRCLS(*USER) Open a browser to <u>http://<system>/webaccess/iWAMain</system></u> Signon using an administrator level user profile. Click the Customize tab. Click the Policies link. Specify your test user profile, we are using COMMONUSER. Click Edit Policies. Click the Action icon for the General category. Type in the Home page HTML file: /common_homepage/common_homepage.html Type in the Template HTML file: /common_homepage/common_template.html
© 2006 IBM Corporation Simplify your IT.




Policies					
Eile Edit View Go B	ookmarks I	ools <u>H</u> elp			<
🔷 • 🏟 • 🎅 🛽) 🏠 🗋	http://myiSeries.myCompar	ry.com/webaccess/WACustomize?profile=COMMONUSER		🗸 🔘 G
iSeries Access for W	/eb		Uzer: dlb		IBM.
My Home Page	Policie	s			
D My Folder	Profile: (COMMONUSER			
Messages	Action	Category	Description	Access 😧	
Jobs	1	5250	5250 user interface custom settings.	Allowed	
5250	1	Command	Run batch command custom settings.	Allowed	
Database	1	Customize	Preferences and policy administration custom settings.	Allowed	
Files	1	Database	Database tables, requests, and run SQL custom settings.	Allowed	
Command	1	Database connections	Create and edit database connection definitions.	Allowed	
Download	1	Download	Download packages custom settings.	Allowed	
Customize	1	Files	Integrated file system and file share custom settings.	Allowed	
Preferences		General	Page layout, language and character set custom settings.	Allowed	
Policies	1	Jobs	Work with jobs custom settings.	Allowed	
Settings	1	Mail	Send mail custom settings.	Allowed	
Transfer configuration Other	1	Messages	Display messages, send messages, and message queue custom settings.	Allowed	
Other	1	My Folder	My Folder custom settings.	Allowed	
	1	Print	Printer output, printers, printer shares and output queue custom settings.	Allowed	
Related Links:	1	Sametime	Lotus Sametime custom settings.	Allowed	
iSeries Access for Web iSeries Access	1	Other	Change password and other miscellaneous custom settings.	Allowed	
ISeries Navigator ISeries Information Center ISeries Resource Library	View grou	ent policy settings for all up membership ent group membership f			

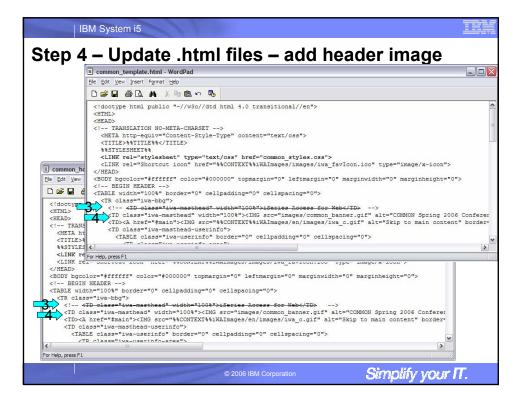
step 5 -	Cusio	mze p	oncies	lC	o use .html files		
Edit Policies						-	
Eile Edit View Go Bo	okmarks <u>T</u> ools <u>H</u> elp						4
🖕 • 🧼 • 🛃 🔞	http://myi	Series.myCompany.com/	vebaccess/WACustomizeGer	ieral?pr	rofile=COMMONUSER		0
Series Access for W	eb			No.	User: dlb		IM.
My Home Page	Edit Policies -	General					
My Folder	Profile: COMMON	JSER					
Messages	Policy	Derived From 🚱	Action 🚱		Setting		
Jobs	Home page HTML file	Profile setting	Use current setting	~	/common_homepage/common_homepage.html	Brok -9	
5250 Database	Template HTML file	Profile setting	Use current setting	~	/common_homepage/common_template.html	Broy 1	1
Files	Main page HTML file	Shipped default	Use current setting	~	/QIBM/ProdData/Access/Web2/html/overview.htm	Browse	0
Command	Home page	Shipped default	Use current setting		Allow M		0
Download	Template	Shipped default	Use current setting		Allow M		0
Preferences	Navigation	Shipped default	Use current setting		Allow 🗙		0
Policies	Related links	Shipped default	Use current setting		Allow 🗙		0
• Settings	Navigation bar	Shipped default	Use current setting		Show M		0
 Transfer configuration Other 	Display action links as images	Shipped default	Use current setting	•	Yes 💌		0
	Default rows per page	Shipped default	Use current setting	•	25		0
Related Links: • iSeries Access for Web	Default pages per set	Shipped default	Use current setting	~	10		0
iSeries Access iSeries Navigator	Preferred language	Shipped default	Use current setting	~	None		0
iSeries Information Center iSeries Resource	Preferred character set	Shipped default	Use current setting	~	None		0
Library	PDF font directories	Shipped default					0
	Additional PDF font	Shipped default	Use current setting	~		Browse	0

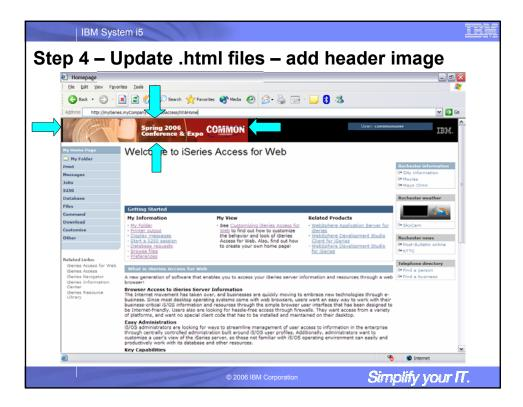
IBM System i5	Ber .	
iWAHome – Steps to	o customize	
 To customize the pages: Copy iSeries Access for Web Locate and copy image files. Customize policies to use .htm Update .html files. Update cascading style sheet. Verify with a browser. 	nl files.	
	© 2006 IBM Corporation	Simplify your IT.



Edit View Inse	age.html - WordPad
* 8 8 2	t Format Help
	A ※ ● ● ● ● ● ● ● ● ● ● ● ● ● ● ● ● ● ●
HTML) HEAD> HEAD> (META http- (TITLE>%%TI &%TYLESHET &%TYLESHET CLINK rel=" (HEAD> BODY bgcolor (HEAD) BODY bgcolor (TABLE width= (TR class=" (TD class (TD class (TD class (TD class (TABLE (READ))	<pre>stylesheet" type="text/css" href="common_styles.css"> Shortcut icon" href="%%CONTEXT%%WAImages/images/iwa_favicon.ico" type="image/x-icon"> =#ffffff" color="%%CONTEXT%%WAImages/images/iwa_favicon.ico" type="image/x-icon"> =#ffffff" color="%%CONTEXT%%WAImages/images/iwa_favicon.ico" type="image/x-icon"> =#ffffff" color="%%CONTEXT%%WAImages/images/iwa_favicon.ico" type="image/x-icon"> =#ffffff" color="%%CONTEXT%%WAImages/images/iwa_favicon.ico" type="image/x-icon"> =#ffffff" color="%%CONTEXT%%WAImages/images/iwa_favicon.ico" type="image/x-icon"> =#ffffff" color="%%CONTEXT%%WAImages/images/iwa_favicon.ico" type="image/x-icon"> #ffffff" color="%%CONTEXT%%WAImages/images/iwa_favicon.ico" type="image/x-icon"> #ffffff" color="%%CONTEXT%%WAImages/images/iwa_favicon.ico" type="image: style="">% #DEX -> #locs" border="%%CONTEXT%%"> #DEX +> #locs" border="%%CONTEXT%%"> #locs" border=#%CONTEXT%% #locs" border=#%CONTEXT%%"> #locs" border=#%CONTEXT%% #locs" border=#%CONTEXT%% #locs" border=#%CONTEXT%%"> #locs" border=#%CONTEXT%% #locs" border=#%CONTEXT%% #locs" border=#%CONTEXT%%"> #locs" border=#%CONTEXT%% #locs" border=#%CONTEXT%% #locs" border=#%CONTEXT%% #locs" border=#%CONTEXT%% #locs" border=#%CONTEXT%% #locs" border=#%CONTEXT%% #locs" border=#%CONTEXT%% #locs" border=#%CONTEXT% #locs" border=#%CONTEXT% #locs" border=#%CONTE</pre>
	mmon_template.html - WordPad Edit View Insert Format Help
dala anna C	
_	
<pre></pre>	<pre>doctype html public "-//w3G//dtd html 4.0 transitional//en"> THL> DAD THL> DAD THL> DAD THL> DAD THL> DAD THL> DAD THL= DAD</pre>

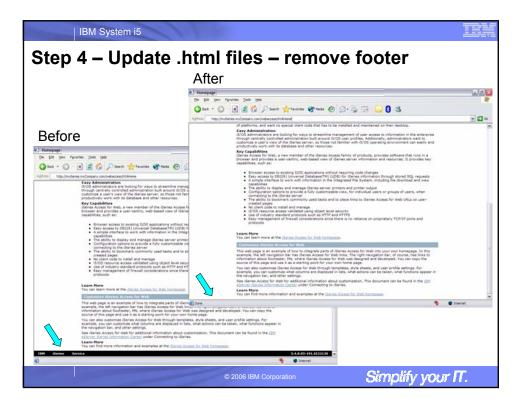


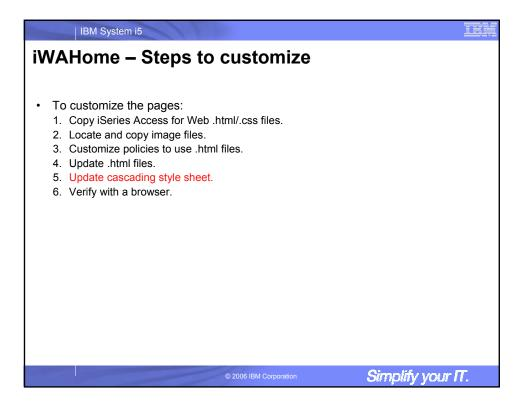




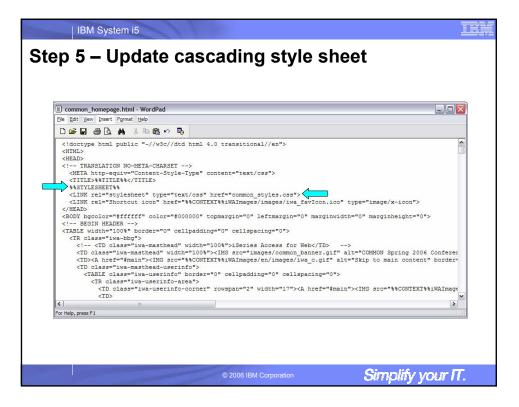
IBM System i5	M
Step 4 – Update .html files – remove footer	
 A footer exists at the bottom of the web page. We are going to remove that footer to simplify the look of the page. Locate the comments BEGIN FOOTER – END FOOTER and remove the lines between them. 	
 Steps to remove the footer: Open the following files with Wordpad /common_homepage/common_homepage.html /common_homepage/common_template.html At the bottom of the file, locate the following lines: <l-></l-> <l-></l-> <l-></l-> Remove all lines between the BEGIN-END comments. Save the changes. Close the Wordpad windows. Refresh the browser. Scroll down, the footer not be displayed. 	
© 2006 IBM Corporation Simplify your IT.	

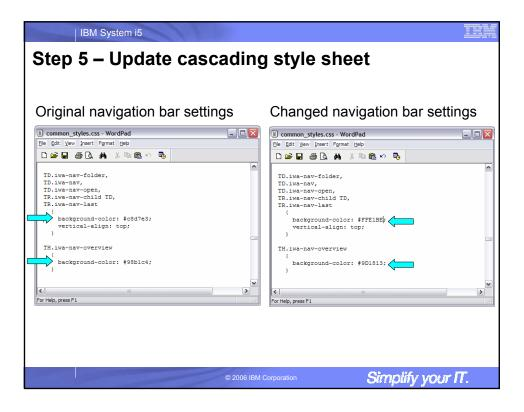
	M System i5		
Step 4	- Update .html files - remov	ve footer	
-	🗉 common_template.html - WordPad		
	Ele Edit View Insert Format Help		
	D 🚅 🖬 👙 📐 🗛 🐰 🖻 🎕 🕫 🥵		
E common_hom pag File Edit Vew Ir eri C BEGIN VOI <1 BEGIN VOI <1 BEGIN VOI <1 SEGIN VOI <1-	<pre><!-- BEGIN FOOTER--> <!-- </ </ </ </ </ </ <</td--><td>#"http://www.ibm.com/">IBM</td> bep:fnbap;</pre>	#"http://www.ibm.com/">IBM	
	> END FOOTER		
<td 4<="" td=""><td><</td><td></td></td>	<td><</td> <td></td>	<	
TD c	For Help, press F1		
<pre></pre>	iwa-footer-version">%%VERSION%%		
END FOOTER</td <td>></td> <td></td>	>		
Car Holo, pross E1		<u>></u>	
For Help, press F1			
	© 2006 IBM Corporation	Simplify your IT.	

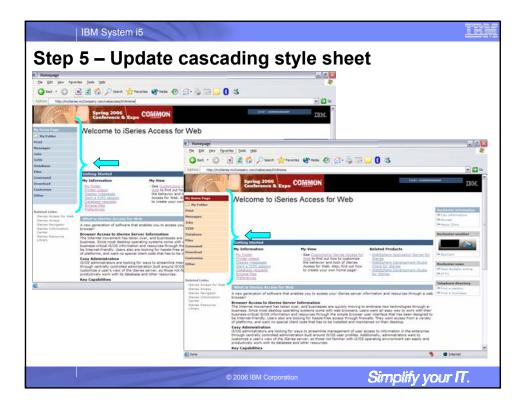




IBM System i5
Step 5 – Update cascading style sheet
 iSeries Access for Web uses cascading style sheets (CSS) to control certain aspects of the appearance of web page content. For CSS information: www.w3.org/Style/CSS/ www.w3.org/Style/LieBos2e/enter/ The default style sheet controls the look of the page header, footer, navigation bar, and page content. Style sheets can be used to customize the home page and page template. Step 1 copied the shipped style sheet to /common_homepage/common_styles.css Step 1 updated the .html files to use our copy /common_homepage/common_styles.css
 Steps to update the .css: 1. Open the following file with Wordpad /common_homepage/common_styles.css 2. Update various styles. 3. Save the changes. 4. Refresh the browser. Verify various areas of the screen were updated.
© 2006 IBM Corporation Simplify your IT.







Homepage				_ 2 ×
Ble Edit View Fave	vites Itols Help			A Y
😋 Back 🔹 🐑 🐇	🖹 🗟 🏠 🔎 Search 👷	Favorites 🜒 Meda 🚱 🚖 🍓 🐋	3 🚯 🚳	
Address http://mytSerie	es.myCompany.com/webaccess/IWAHon	×		💌 🛃 Go
	Spring 2006 Conference & Ex	PO COMMON		Useri commonuser 🛕
My Home Page	Welcome to iSe	eries Access for Web		Rochester information
Messages	My Information	My View	Related Products	0* City information C+ Movies
Jobs 5250 Database Files Command	My Folder Printer output Disolay messages Start a 5250 session Database requests Browse files Preferences	 See Custemizing ISeries Access for Web to find out how to customize the behavior and look of iSeries Access for Web. Also, find out how to create your own home page! 	WebSphere Application Server for ISeries WebSphere Development Studio Client for ISeries WebSphere Development Studio for ISeries	Rechester weather
Download	What is iSeries Access for	Web		P SkyCam
Customize Other	A new generation of software t browser! Browser Access to iSeries 5	hat enables you to access your iSeries server in		Rochester news Or Post-Bulletin online Or KTTC
Related Links: • iSeries Access for Web • iSeries Access • iSeries Navigator	business. Since most desktop o business-critical iS/OS informal be Internet-friendly. Users also	the over, and businesses are durity more than sportsing systems come with web browsers, use tion and resources through the simple browser us are looking for hassle-free access through firev ial client code that has to be installed and maint.	rs want an easy way to work with their ser interface that has been designed to valls. They want access from a variety	
ISeries Information Center ISeries Resource Ubrary	iS/OS administrators are lookin through centrally controlled ad customize a user's view of the productively work with its data	ng for ways to streamline management of user a ministration built around iS/OS user profiles. Add iSeries server, so those not familiar with iS/OS of base and other resources.	litionally, administrators want to	
	Key Capabilities iSeries Access for Web, a new browser and provides a user-o capabilities, such as:	member of the iSeries Access family of products entric, web-based view of iSeries server informa	s, provides software that runs in a tion and resources. It provides key	
	 Easy access to DB2(R) 	ing 5250 applications without requiring code char Universal Database(TM) (UDB) for iSeries inform rk with information in the Integrated File System	ation through stored SQL requests	

IBM System i5

IBA

iSeries & WebSphere Resources & Deliverables

iSeries Information Center http://www.ibm.com/iseries/infocenter

iSeries site www.iseries.ibm.com/

Series WebSphere Application Server

http://www-1.ibm.com/servers/eserver/iseries/software/websphere/wsappserver/

PartnerWorld for Developers, iSeries & WebSphere http://www.iseries.ibm.com/developer/websphere/

IBM eServer Solutions http://www-1.ibm.com/servers/eserver/iseries/solutions/

iSeries e-business Solutions http://www-1.ibm.com/servers/eserver/iseries/ebusiness/

iSeries B2B Solutions http://www-1.ibm.com/servers/eserver/iseries/btob/

Connect for iSeries http://www-1.jbm.com/servers/eserver/iseries/btob/connect/v11high.html

WebSphere Commerce Suite for iSeries http://www-1.ibm.com/servers/eserver/iseries/ebusiness/wcs51.html

iSeries and e-commerce http://www-1.ibm.com/servers/eserver/iseries/ebusiness/ecommerce.htm

iSeries HTTP Server http://www-1.ibm.com/servers/eserver/iseries/software/http/index.html

Web Cohere Development Of die for iO alex

WebSphere Development Studio for iSeries http://www-3.ibm.com/software/ad/wds400/ iSeries and WebSphere References http://www.as400.ibm.com/developer/java/solutions/jjem.html http://www2.software.ibm.com/casestudies/swcsweb.nsf/platform

iSeries Solution Finder http://www.iseries.ibm.com/btobpartner/

iSeries & Domino http://www-1.ibm.com/servers/eserver/iseries/domino/

Dedicated Server for Domino http://www-1.ibm.com/servers/eserver/iseries/domino/dsd.htm

Workload Estimator for iSeries, WAS, WCS & Domino, HTTP Server, Java, etc. http://as400service.ibm.com/estimator/

iSeries Custom Technology Center http://www-1.ibm.com/servers/eserver/iseries/service/ctc/

iSeries Technical Support http://as400service.ibm.com/

iSeries Technical Studio http://www.as400.ibm.com/tstudio/

1st Install for iSeries & WebSphere Application Server http://www.iseries.ibm.com/developer/websphere/assistance.html

iSeries ToolsNet (Tools & Middleware) http://www.iseries.ibm.com/developer/tools/

iSeries & Services Network http://as400service.lbm.com/supporthome.nsf/document/19251245

Simplify your IT.

iSeries e-business Handbook (SG24-5694-01) http://www.redbooks.ibm.com/abstracts/sg245694.html

2006 IBM Corporatio

IBM System i5 iSeries & WebSphere Resources & Deliverables WebSphere Commerce Suite With Back-End Order Mgmt. http://ibm.com/redbooks WebSphere Commerce Suite www-4.ibm.com/software/webservers/commerce/ iSeries Technology Center http://www.iseries.ibm.com/service/itc/ebiz.htm WebSphere Payment Manager www-4.ibm.com/software/webservers/paymgr/ MQSeries www.ibm.com/software/ts/mqseries IBM Redbooks http://www.redbooks.ibm.com/ iSeries University http://www-3.ibm.com/services/learning/community/as400/ WebSphere Application Server Overview http://www-4.ibm.com/software/webservers/appserv/ iSeries Nation http://www-1.ibm.com/servers/eserver/iseries/announce/form.html iSeries & WebSphere Documentation Redbooks & Red Pieces Form Numbers/Web Sites Building Java Applications for WebSphere Advanced Edition \$6224-5691 Building Java Applications for the ISeries with VisualAge for Java \$624-6245 Integrating WCS with Domino Back-End Applications http://ibm.com/redbooks (search for REDP0141) Java & WebSphere Performance on iSeries http://publib-b.boulder.ibm.com/Redbooks.nst/RedpieceAbstracts/sg246256.html?Open iSeries Application Development Directions while paper is now available http://www.iseries.ibm.com/developer/tools/documents/addir/index.html Connect for Series with WebSphere Commence Suite Red Paper http://www.redbooks.ibm.com/redpapers/pdfs/redp0127.pdf Tools for Application Reface and Redesign • http://www.as400.ibm.com/developer/comm/bildtschpapers.html?Tools Introduction to Enterprise JavaBeans for AS/400 SG24-5192-00 Web enabling AS/400 Applications with WebSphere Studio SG24-551-00 Building AS/400 Discussions with WebSphere Standard Edition 2.0 SG24-553-00 Building AS/400 C/S Apps with Java SG24-252-02 Building AS/400 7.740 SG24-745-02 Simplify your IT.

IBM Systen	n i5	1			
Trademark	s and Discla	aimers			
© IBM Corporation 1994-2006. All rig References in this document to IBM p	ghts reserved. products or services do not imply that IBM inte	ends to make them available in every	y country.		
The following terms are trademarks o	f International Business Machines Corporation	on in the United States, other countrie	as, or both:		
AS/400	e-business on demand	i5/OS			
AS/400e	IBM	OS/400			
eServer	IBM (logo)	System i5			
@server	iSeries				
Intel, Intel Logo, Intel Inside, Intel Insi trademarks of Intel Corporation or Linux is a trademark of Linus Torvald Microsoft, Windows, Windows NT, an UNIX is a registered trademark of The Java and all Java-based trademarks :	al Business Machines Corporation and Ratio de logo, Intel Centrino, Intel Centrino Iogo. C its subsidiaries in the United States and othe s in the United States, other countries, or bot d the Windows logo are trademarks of Micro e Open Group in the United States and other are trademarks of Sun Microsystems. Inc. in annes may be trademarks or service marks of	eleron, Intel Xeon, Intel SpeedStep, r countries. h. soft Corporation in the United States, countries. the United States, other countries, or	Itanium, and Pentium are trademarks or registered , other countries, or both.		
Information is provided "AS IS" without	ut warranty of any kind.				
All customer examples described are performance characteristics may vary		omers have used IBM products and the	he results they may have achieved. Actual environmental costs and		
endorsement of such products by IBN vendor worldwide homepages. IBM h	 Sources for non-IBM list prices and performance 	mance numbers are taken from publi firm the accuracy of performance, ca	aterial, or other publicly available sources and does not constitute an cly available information, including vendor announcements and apability, or any other claims related to non-IBM products. Questions		
All statements regarding IBM future direction and intent are subject to change or withdrawal without notice, and represent goals and objectives only. Contact your local IBM office or IBM authorized reseller for the full text of the specific Statement of Direction.					
Some information addresses anticipated future capabilities. Such information is not intended as a definitive statement of a commitment to specific levels of performance, function or delivery schedules with respect to any future products. Such commitments are only made in IBM product announcements. The information is presented here to communicate IBM's current investment and development activities as a good faith effort to help with our customer's future planning.					
Performance is based on measurements and projections using standard IBM benchmarks in a controlled environment. The actual throughput or performance that any user will experience will vary depending upon considerations such as the amount of multiprogramming in the user's job stream, the I/O configuration, the storage configuration, and the workload processed. Therefore, no assurance can be given that an individual user will achieve throughput or performance improvements equivalent to the ratios stated here.					
Photographs shown are of engineerin	ng prototypes. Changes may be incorporated	I in production models.			
			Oime the constant		
	© 2	2006 IBM Corporation	Simplify your IT.		