


IBM Worklight V5.0.5 Getting Started

Module 42 - SMS Notifications





Trademarks

- IBM, the IBM logo, and ibm.com are trademarks or registered trademarks of International Business Machines Corporation, registered in many jurisdictions worldwide. Worklight is a trademark or registered trademark of Worklight, an IBM Company. Other product and service names might be trademarks of IBM or other companies. A current list of IBM trademarks is available on the Web at "Copyright and trademark information" at www.ibm.com/legal/copytrade.shtml.
- Microsoft, Windows, Windows NT, and the Windows logo are trademarks of Microsoft Corporation in the United States, other countries, or both.
- Java and all Java-based trademarks and logos are trademarks or registered trademarks of Oracle and/or its affiliates.
- Other company products or service names may be trademarks or service marks of others.
- This document may not be reproduced in whole or in part without the prior written permission of IBM.

About IBM®

See http://www.ibm.com/ibm/us/en/



Agenda

- What are SMS notifications?
- Device support
- Notification architecture
- Subscription management
- SMS notification API
- Setup



What are push notifications?

- SMS notification is the ability of a mobile device to receive notifications as SMS messages that are pushed from a server.
- Notifications are received regardless of whether the application is running.





Agenda

- What are SMS notifications?
- Device support
- Notification architecture
- Subscription management
- SMS notification API
- Setup



Device Support

 IBM Worklight® supports SMS notifications on iOS, Android, Windows Phone, and Blackberry devices that support SMS functions.



Agenda

- What are SMS notifications?
- Device support
- Notification architecture
- Subscription management
- SMS notification API
- Setup



Notification architecture: Terminology

- Event source: A notification channel to which mobile applications can register
 - An event source is defined within a Worklight adapter.
- User ID: A unique identifier for a Worklight user
 - A User ID is obtained through authentication or other unique identifier such as a persistent cookie.
- Application ID: IWorklight application ID
 - This ID identifies a specific Worklight application on the mobile market.



Notification architecture: Subscription

- In order to start receiving SMS notifications, an application must first subscribe to an SMS notification event source.
- An event source is declared in the Worklight adapter that is used by the application for SMS notification services.
- In order to subscribe to SMS notifications, the user supplies a mobile phone number, and approves the notification subscription.
- A subscription request is sent to the Worklight Server on receipt of the user approval.

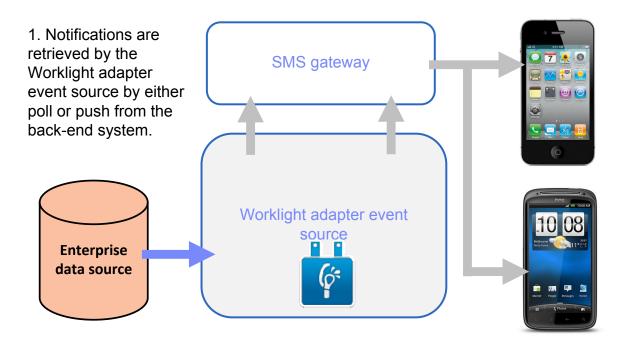


- Worklight provides a unified push notification API.
- With the Adapter API, you can:
 - Manage subscriptions
 - Push and poll notifications from back-end systems
 - Send push notifications to devices
- With the Application API, you can subscribe to and unsubscribe from push notification event sources.

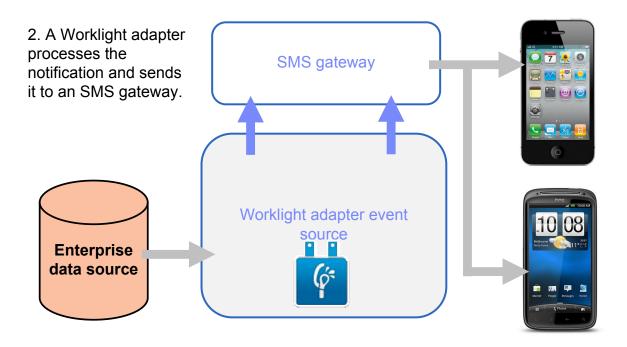


- To send a notification, you must first retrieve it from the back-end system.
- An event source can either poll notifications from the back-end system, or wait for the back-end system to explicitly push a new notification.
- When a notification is retrieved by the adapter, it is processed and sent through a pre-configured SMS gateway.
- Additional custom logic can be added to the adapter to pre-process notifications.
- The SMS gateway receives the notification and sends it to a device.

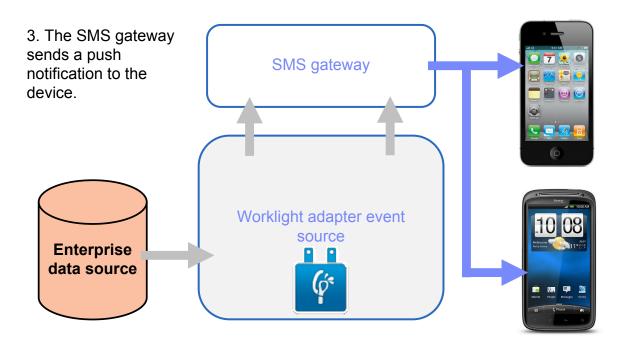




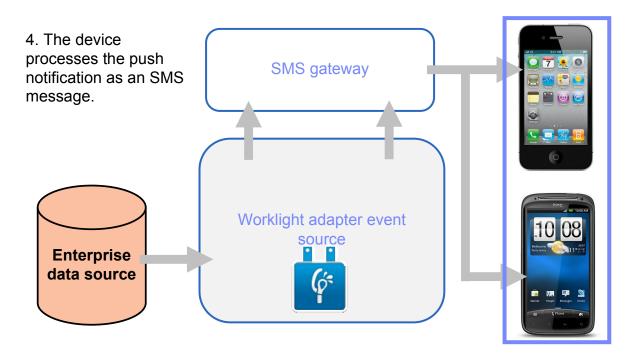














Agenda

- What are SMS notifications?
- Device support
- Notification architecture
- Subscription management
- SMS notification API
- Setup



Subscription management: User subscription

User subscription

- An entity that contains user ID, device ID, and event source ID
- It represents the intent of the user to receive notifications from a specific event source.

Creation

 The user subscription for an event source is created when the user subscribes to that event source for the first time from any device.

Deletion

 A user subscription is deleted when the user unsubscribes from that event source from all of their devices.

Notification

- While the user subscription exists, the Worklight Server can produce notifications for the subscribed user.
- These notifications can be delivered by the adapter code to some or all of the subscribed devices.



Subscription management: Device subscription

- A device subscription belongs to a user subscription, and exists in the scope of a specific user and event source. A user subscription can have several device subscriptions.
- The device subscription is created when the application on a device calls WL.Client.Push.subscribeSMS(). The mobile phone number is an input parameter.
- The device subscription is deleted either when an application calls WL.Client.Push.unsubscribeSMS(), or when the administrator unsubscribes the user through the IBM Worklight Console.



Agenda

- What are SMS notifications?
- Device support
- Notification architecture
- Subscription management
- SMS notification API
- Setup



- Start by creating an event source
 - Declare a notification event source in the adapter JavaScript code at a global level (outside any JavaScript function).

Notifications are pushed by the back-end system

```
WL.Server.createEventSource({
    name: 'SMSEventSource',
    onDeviceSubscribe: 'onDeviceSubscribeCallback',
    onDeviceUnsubscribe: 'onDeviceUnsubscribeCallback',
    securityTest:'SMSRealm-mobile-securityTest'
});
```

Notifications are polled from the back-end system

```
WL.Server.createEventSource({
   name: 'SMSEventSource',
   onDeviceSubscribe: 'onDeviceSubscribeCallback',
   onDeviceUnsubscribe: 'onDeviceUnsubscribeCallback',
   securityTest:'SMSRealm-mobile-securityTest',
   poll:{
      interval: 3,
      onPoll: getNotificationsFromBackend
   }
});
```

- name name by which the event source is referenced
- onDeviceSubscribe adapter function that is called when the user subscription request is received
- onDeviceUnsubscribe adapter function that is called when the user unsubscription request is received
- securityTest security test from authenticationConfig.xml that is used to protect the event source



- Start by creating an event source
 - Declare a notification event source in the adapter JavaScript code at a global level (outside any JavaScript function).

Notifications are pushed by the back-end system

```
WL.Server.createEventSource({
   name: 'SMSEventSource',
   onDeviceSubscribe: 'onDeviceSubscribeCallback',
   onDeviceUnsubscribe: 'onDeviceUnsubscribeCallback',
   securityTest:'SMSRealm-mobile-securityTest'
});
```

Notifications are polled from the back-end system

```
WL.Server.createEventSource({
    name: 'SMSEventSource',
    onDeviceSubscribe: 'onDeviceSubscribeCallback',
    onDeviceUnsubscribe: 'onDeviceUnsubscribeCallback',
    securityTest:'SMSRealm-mobile-securityTest',
    poll:{
        interval: 3,
        onPoll: getNotificationsFromBackend
}
});
```

- poll method that is used for notification retrieval, with the following required parameters:
 - interval polling interval in seconds
 - onPoll polling implementation: an adapter function to be invoked at specified intervals



Send a notification:

```
function sendSMS(userId, smsText){
   var userSubscription =
        WL.Server.getUserNotificationSubscription('SMSAdapter.SMSEventSource', userId);
   if (userSubscription==null){
        return { result: "No subscription found for user : _____ userId }
   WL.Logger.debug("sendSMS >> userId :: " + userId +
   WL.Server.notifyAllDevices(userSubscription, {
        badge: 1.
        alert: smsText
   });
   return { result: "Notification sent to user :: " +
```

Notifications can be either polled from or pushed by the backend system.

In this example, a sendSMS() adapter function is called by a back-end system as an external API to send notifications.



- Send a notification:
 - Obtain notification data

```
function sendSMS(userId, smsText){
   var userSubscription_=
       WL.Server.getU tificationSubscription('SMSAdapter.SMSEventSource', userId);
   if (userSubscriptio null){
       return { result No subscription found for user
                                                            The sendSMS
                                                         function receives the
   WL.Logger.debug("sendSMS >> userId :: " + userId +
                                                          userID to send the
   WL.Server.notifyAllDevices(userSubscription, {
                                                           notification to, and
       badge: 1,
                                                               smsText.
       alert: smsText
   });
                                                         These arguments are
   return { result: "Notification sent to user :: " +
                                                         provided by the back-
                                                         end system that calls
                                                             this function.
```



- Send a notification:
 - Retrieve the active user and use it to get the user subscription data

```
function sendSMS(userId, smsText){
   var userSubscription =
       WL.Server.getUserNotificationSubscription('SMSAdapter.SMSEventSource', userId);
   if (userSubscription==null){
       return { result: "No subscription found for user :: " + userId };
   WL.Logger.debug("send≨
                             >> userId
                                        A user subscription object contains the
   WL.Server.notifvAllDev
                            s(userSu
                                             information about all the user
       badge: 1,
                                        subscriptions. Each user subscription
       alert: smsText
                                        can have several device subscriptions.
   });
    return { result: "Notification se
                                        If the user has no subscriptions for the
                                        specified event source, a null object is
                                                        returned.
```



- Send a notification:
 - Retrieve the user subscription data

```
"alias": "myPushSMS",
"applicationId": "SMSPushApp-windowsphone-1.0",
"device": "4811C50B6D106DCA354D52BBFFFFFFFF",
"eventSourceId": "SMSPushAdapter.SMSPushEventSource",
"options": {
"platform": "SMS",
"token": "3656886544",
"userAgent": "SMS"
```

By using the getDeviceSubscriptions API, you can obtain separate subscription data for each user device

The result is an array of objects with the structure shown here.



- Sending a notification
 - Send notification to the user devices

```
function sendSMS(userId, smsText){
   var userSubscription =
        WL.Server.getUserNotificationSubscription('SMSAdapter.SMSEventSource', userId);
    if (userSubscription==null){
        return { result: "No subscription found for user :: " + userId };
   WL.Logger.debug("sendSMS >> userId :: " + userId + ", text :: " + smsText);
    WL.Server.notifyAllDevices(userSubscription, {
        badge: 1,
                                                   WL.Server.notifyAllDevices
        alert: smsText
                                                     API sends notification to all
    });
                                                    the subscribed user devices.
    return { result: "Notification sent to user :
                                                   Notification text is provided in
                                                            the alert field
```



- The API to send notifications includes:
 - WL.Server.notifyAllDevices(userSubscription, options): to send notification to all user devices (see previous slide)
 - WL.Server.notifyDevice(userSubscription, device, options): to send notification to a specific device for a specific user subscription
 - WL.Server.notifyDeviceSubscription(deviceSubscription, options): to send notification to a specific device



Notification API: Client side

- Event Source subscribing and unsubscribing
 - To subscribe, a user must first be authenticated.
 - Use the following API to subscribe to the event source

- WL.Client.Push.subscribeSMS() has the following parameters:
 - Alias to identify the subscription
 - Adapter name where the event source is defined
 - Event source name to which the client is subscribing
 - User mobile phone number where notifications are sent
 - Mobile phone number can contain digits (0-9), plus sign (+), minus sign (-), and space (_) characters only.
 - Optional onSuccess callback
 - · Optional onFailure callback
- Callbacks receive a response object if one is required.



Notification API: Client side

- Event Source subscribing and unsubscribing
 - Use the following API to unsubscribe from the event source

```
function unsubscribeSMSButtonClicked() {
    WL.Client.Push.unsubscribeSMS("myPushSMS", {
        onSuccess: unsubscribeSMSOnSuccess,
        onFailure: unsubscribeSMSOnFailure
    });
}

function unsubscribeSMSOnSuccess(response) {
    alert("unsubscribeSMS OnSuccess");
}

function unsubscribeSMSOnFailure(response) {
    alert("unsubscribeSMSOnFailure");
}
```

- WL.Client.Push.unsubscribeSMS() has the following parameters:
 - Alias the same as defined in WL.Client.Push.subscribeSMS()
 - Optional onSuccess callback
 - Optional onFailure callback
- Callbacks receive a response object if one is required.



Notification API: Client side

 Unsubscription can also be performed from the IBM Worklight Console by specifying the mobile phone numbers to be unsubscribed (comma separate multiple phone numbers)



- Additional client side APIs:
 - WL.Client.Push.isPushSMSSupported() returns true if SMS notifications are supported by the platform, false otherwise.
 - WL.Client.Push.isSMSSubscribed(alias) returns true if the currently logged-in user is subscribed to a specified event source alias, false otherwise.



Agenda

- What are SMS notifications?
- Device support
- Notification architecture
- Subscription management
- SMS notification API
- Setup



Setup

- SMSConfig.xml
 - To send SMS notifications, define in the SMSConfig.xml file the third-party gateway services that are supported by the Worklight Server.

- application-descriptor.xml
 - For an application to use SMS notifications, specify the SMS gateway to use by adding an <smsGateway id="..."/> element to the applicationdescriptor.xml file.

<smsGateway id="myGateway"/>



Setup

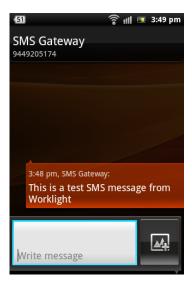
The gateway ID in the SMSConfig.xml file must correspond to the SMS gateway ID in the application-descriptor.xml file.



The Result

- The sample for this training module can be found in the Getting Started page of the IBM Worklight documentation website at http://www.ibm.com/mobile-docs
- Notice that you need a SMS Gateway subscription to activate push notifications.







Back end emulator

- The sample for this training module comes with a back-end system emulator that you can use to simulate SMS notification submission by a back-end system.
- To run the back-end system emulator:
 - 1. Open a command prompt.
 - Go to the SMSBackendEmulator folder of the sample project.
 - Enter the following command to run the supplied SMSBackendEmulator.jar file:

java -jar SMSBackendEmulator.jar <userId> <notificationText> <serverPort>

 where **<userId>** is the user name that you used to log into the sample application

Example:

java –jar SMSBackendEmulator.jar user1 "hello from sms" 8080



Back end emulator

 The back-end system emulator will try to connect to a Worklight Server and call the sendSMS() adapter procedure. It will then output the invocation result to a command prompt console.

Success

```
C:\worklight\workspace\test\module_42_0_SMSNotifications\SMSBackendEmulator>java
-jar SMSBackendEmulator.jar user1 "hello from sms" 8080

SMSBackendEmulator
User Id: user1
Notification text: hello from sms
Server URL: http://localhost:8080
sending notification

Server response :: { "isSuccessful": true, "result": "Notification sent to u ser :: user1"}
```

Failure

```
C:\worklight\workspace\test\module_42_0_SMSNotifications\SMSBackendEmulator>java
-jar SMSBackendEmulator.jar user1 "hello from sms" 8080

SMSBackendEmulator
User Id: user1
Notification text: hello from sms
Server URL: http://localhost:8080
sending notification
Server response :: { "isSuccessful": true, "result": "No subscription found for user :: user1"}
```



Notices

- Permission for the use of these publications is granted subject to these terms and conditions.
- This information was developed for products and services offered in the U.S.A.
- IBM may not offer the products, services, or features discussed in this document in other countries. Consult your local IBM representative for information on the products and services currently available in your area. Any reference to an IBM product, program, or service is not intended to state or imply that only that IBM product, program, or service may be used. Any functionally equivalent product, program, or service that does not infringe any IBM intellectual properly right may be used instead. However, it is the user's responsibility to evailuate and verify the operation of any non-IBM product, program, or service.
- IBM may have patents or pending patent applications covering subject matter described in this document. The furnishing of this document does not grant you any license to these patents. You can send license inquiries, in writing, to:
 - IBM Director of Licensing IBM Corporation North Castle Drive Armonk, NY 10504-1785 ILS A
- For license inquiries regarding double-byte character set (DBCS) information, contact the IBM Intellectual Property Department in your country or send inquiries, in writing, to:
 - Intellectual Property Licensing Legal and Intellectual Property Law IBM Japan Ltd.
 1623-14, Shimotsuruma, Yamato-shi Kanagawa 242-8502 Japan
- The following paragraph does not apply to the United Kingdom or any other country where such provisions are inconsistent with local law; INTERNATIONAL BUSINESS MACHINES CORPORATION PROVIDES THIS PUBLICATION "AS IS" WITHOUT WARRANTY OF ANY KIND, EITHER EXPRESS OR IMPLIED, INCLUDING, BUT NOT LIMITED TO, THE IMPLIED WARRANTIES OF NON-INFRINGEMENT, MERCHANTABILITY OR FITNESFOR A PARTICULAR PURPOSE. Some states do not allow disclaimer of express or implied warranties in certain transactions, therefore, this statement may not apply to you.
- This information could include technical inaccuracies or typographical errors. Changes are periodically made to the information herein; these changes will be incorporated in new editions of the publication. IBM may make improvements and/or changes in the product(s) and/or the program(s) described in this publication at any time without notice.

- Any references in this information to non-IBM Web sites are provided for convenience only and do not in any manner serve as an endorsement of those Web sites. The materials at those Web sites are not part of the materials for this IBM product and use of those Web sites is at your own risk.
- IBM may use or distribute any of the information you supply in any way it believes appropriate without incurring any obligation to you.
- Licensees of this program who wish to have information about it for the purpose of enabling: (i) the exchange of information between independently created programs and other programs (including this one) and (ii) the mutual use of the information which has been exchanged, should contact:
 - IBM Corporation
 Dept F6, Bldg 1
 294 Route 100
 Somers NY 10589-3216
 USA
- Such information may be available, subject to appropriate terms and conditions, including in some cases, payment of a fee.
- The licensed program described in this document and all licensed material available for it are provided by IBM under terms of the IBM Customer Agreement, IBM International Program License Agreement or any equivalent agreement between us.
- Information concerning non-IBM products was obtained from the suppliers of those products, their published announcements or other publicly available sources. IBM has not tested those products and cannot confirm the accuracy of performance, compatibility or any other claims related to non-IBM products. Questions on the capabilities of non-IBM products should be addressed to the suppliers of those products.

COPYRIGHT LICENSE:

- This information contains sample application programs in source language, which illustrate programming techniques on various operating platforms. You may copy, modify, and distribute these sample programs in any form without payment to IBM, for the purposes of developing, using, marketing or distributing application programs conforming to the application programming interface for the operating platform for which the sample programs are written. These examples have not been thoroughly tested under all conditions. IBM, therefore, cannot guarantee or imply reliability, serviceability, or function of these programs.
- Each copy or any portion of these sample programs or any derivative work, must include a copyright notice as follows:
 - © (your company name) (year). Portions of this code are derived from IBM Corp. Sample Programs. © Copyright IBM Corp. _enter the year or years_. All rights reserved.



Support and comments

- For the entire IBM Worklight documentation set, training material and online forums where you can post questions, see the IBM website at:
 - http://www.ibm.com/mobile-docs

Support

- Software Subscription and Support (also referred to as Software Maintenance) is included with licenses purchased through Passport Advantage and Passport Advantage Express. For additional information about the International Passport Advantage Agreement and the IBM International Passport Advantage Express Agreement, visit the Passport Advantage website at:
 - http://www.ibm.com/software/passportadvantage
- If you have a Software Subscription and Support in effect, IBM provides you assistance for your routine, short duration installation and
 usage (how-to) questions, and code-related questions. For additional details, consult your IBM Software Support Handbook at:
 - http://www.ibm.com/support/handbook

Comments

- We appreciate your comments about this publication. Please comment on specific errors or omissions, accuracy, organization, subject
 matter, or completeness of this document. The comments you send should pertain to only the information in this manual or product and
 the way in which the information is presented.
- For technical questions and information about products and prices, please contact your IBM branch office, your IBM business partner, or your authorized remarketer.
- When you send comments to IBM, you grant IBM a nonexclusive right to use or distribute your comments in any way it believes
 appropriate without incurring any obligation to you. IBM or any other organizations will only use the personal information that you supply
 to contact you about the issues that you state.
- Thank you for your support.
- Submit your comments in the IBM Worklight forums at:
- https://www.ibm.com/developerworks/mobile/mobileforum.html
- If you would like a response from IBM, please provide the following information:
 - Name
 - Address
 - Company or Organization
 - Phone No.
 - Email address



Thank You

