


IBM Worklight Foundation V6.2.0 Getting Started

Learning Worklight Hybrid client-side API





Trademarks

- IBM, the IBM logo, ibm.com, and Worklight are trademarks or registered trademarks of International Business Machines Corporation, registered in many jurisdictions worldwide. Other product and service names might be trademarks of IBM or other companies. A current list of IBM trademarks is available on the Web at "<u>Copyright and</u> <u>trademark information</u>" at <u>www.ibm.com/legal/copytrade.shtml</u>.
- Adobe, and the Adobe logo are either registered trademarks or trademarks of Adobe Systems Incorporated in the United States, and/or other countries.
- Java and all Java-based trademarks and logos are trademarks or registered trademarks of Oracle and/or its affiliates.
- Other company products or service names may be trademarks or service marks of others.
- This document may not be reproduced in whole or in part without the prior written permission of IBM.

About IBM®

See <u>http://www.ibm.com/ibm/us/en/</u>



Before You Start

- To complete this training module, you must have previous experience and knowledge of web development technologies such as HTML, CSS, JavaScript[™], and DOM events and manipulations.
- To learn those technologies, go to <u>http://www.w3schools.com/</u>.
- Although not required, a basic knowledge of jQuery and objectoriented JavaScript libraries is an advantage.
- The purpose of this module is to give you an overview of the Worklight® client-side API.



Agenda

- Worklight application components
- The WL namespace
- WL.Client
- WL.Logger
- Exercise



Application sources

- Main HTML file
- Main JavaScript file
- Messages file for storing application strings, primarily used for translation

index.html
main.js
messages.js
initOptions.js
wljq.js
worklight.js



IBM Worklight Foundation initialization

Use this file to define application initialization options.

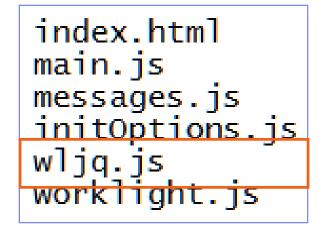
For more information about initialization options, see the IBM Worklight Foundation user documentation. ibm.biz/knowctr#SSZH4A_6.2.0/wl_welcome.html index.html
main.js
messages.js
initOptions.js
wljq.js
worklight.js



jQuery JavaScript Framework

IBM Worklight Foundation includes an encapsulated jQuery, which you can add to the developer project with the following line of code:

window.\$ = window.jQuery = WLJQ;





Worklight Client JavaScript API

- The Worklight client API uses the WL namespace.
- This namespace provides bridging to native mobile platform APIs, dynamic HTML load, and other elements.

```
index.html
main.js
messages.js
initOptions.js
wljq.js
worklight.js
```



Agenda

- Worklight application components
- The WL namespace
- WL.Client
- WL.Logger
- Exercise



The WL namespace

- Use a WL namespace to use a Worklight API:
 - WL.Client, WL.Utils, ...
- The WL namespace exposes the API objects, methods, and constants (usually enums).
- The WL namespace is automatically added to the main HTML file of the app:
 - worklight.js
- The WL namespace is automatically available on application initialization.



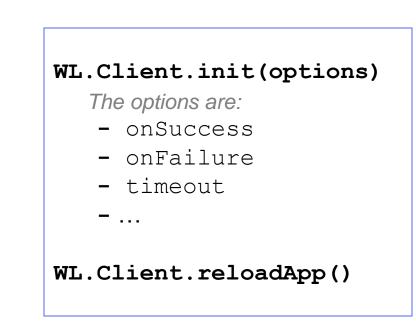
Agenda

- Worklight application components
- The WL namespace
- WL.Client
- WL.Logger
- Exercise



WL.Client - 1/9

- With WL.Client, you can perform the following type of tasks:
 - Initialize and reload the application





WL.Client – 2/9

- With WL.Client, you can perform the following type of tasks:
 - Initialize and reload the application
 - Trigger login and logout

WL.Client.login(realm, options)
WL.Client.logout(realm, options)



WL.Client - 3/9

- With WL.Client, you can perform the following type of tasks:
 - Initialize and reload the application
 - Trigger login and logout
 - Obtain general app information

WL.Client.getEnvironment() WL.Environment.ADOBE_AIR

•••



WL.Client – 4/9

- With WL.Client, you can perform the following type of tasks:
 - Initialize and reload the app
 - Trigger login and logout
 - Obtain general app information
 - Retrieve and update data from corporate information systems

WL.Client.invokeProcedure (invocationData, options)



WL.Client - 5/9

- With WL.Client, you can perform the following type of tasks:
 - Initialize and reload the app
 - Trigger login and logout
 - Obtain general app information
 - Retrieve and update data from corporate information systems
 - Store and retrieve user preferences across sessions

```
WL.Client.setUserPref(key, value, options)
WL.Client.setUserPrefs({key1:value1, ...}, options)
WL.Client.getUserPref(key)
WL.Client.deleteUserPref(key, options)
WL.Client.hasUserPref(key)
```



WL.Client – 6/9

- With WL.Client, you can perform the following type of tasks:
 - Initialize and reload the app
 - Trigger login and logout
 - Obtain general app information
 - Retrieve and update data from corporate information systems
 - Store and retrieve user preferences across sessions
 - Specify environment-specific user interface behavior

WL.App.openURL WL.App.getDeviceLanguage WL.App.getDeviceLocale WL.BusyIndicator WL.TabBar WL.SimpleDialog WL.OptionsMenu



WL.Client - 7/9

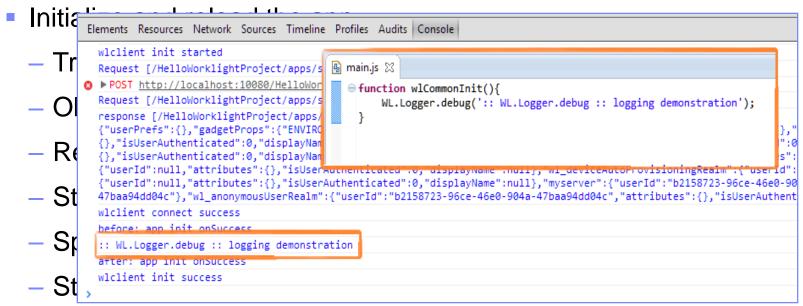
- With WL.Client, you can perform the following type of tasks:
 - Initialize and reload the app
 - Trigger login and logout
 - Obtain general app information
 - Retrieve and update data from corporate information systems
 - Store and retrieve user preferences across sessions
 - Specify environment-specific user interface behavior
 - Store custom log lines for auditing and reporting purposes in special database tables

WL.Client.logActivity(activityType)



WL.Client - 8/9

With WL.Client, you can perform the following type of tasks:



special database tables

Write debug lines to a logger window

WL.Logger.debug



WL.Client - 9/9

- With WL.Client, you can perform the following type of tasks:
 - Initialize and reload the app
 - Trigger login and logout
 - Obtain general app information
 - Retrieve and update data from corporate information systems
 - Store and retrieve user preferences across sessions
 - Specify environment-specific user interface behavior
 - Store custom log lines for auditing and reporting purposes in special database tables
 - Write debug lines to a logger window

For more information, see the IBM Worklight Foundation user documentation.

ibm.biz/knowctr#SSZH4A_6.2.0/wl_welcome.html



Agenda

- Worklight application components
- The WL namespace
- WL.Client
- WL.Logger
- Exercise



WL.Logger

- WL.Logger helps you troubleshoot errors in environments without debugging tools.
- WL.Logger outputs to an environment console, such as Xcode console, Adobe AIR, and Android LogCat.



WL.Logger

- WL.Logger.debug(message)
- WL.Logger.error(message)

EI	ements	Resources	Network	Sources	Timeline	Profiles	Audits	Console	
wlclient init started									
	Request	equest [/HelloWorklightProject/apps/services/api/HelloWorklight/common/init]							
0	▶ POST	POST http://localhost:10080/HelloWorklightProject/apps/services/api/HelloWorklight/common/init							
	Request	equest [/HelloWorklightProject/apps/services/api/HelloWorklight/common/init]							
	<pre>response [/HelloWorklightProject/apps/services/api/HelloWorklight/common/init] success: /*-secure- {"userPrefs":{},"gadgetProps":{"ENVIRONMENT":"common"},"userInfo":{"SubscribeServlet":{"userId":null,"attributes":{] {},"isUserAuthenticated":0,"displayName":null},"SampleAppRealm":{"userId":null,"attributes":{},"isUserAuthenticated" {},"isUserAuthenticated":0,"displayName":null},"wl_antiXSRFRealm":{"userId":"ocv21r3sr70n509iucoj1trdne","attributes":{} {"userId":null,"attributes":{},"isUserAuthenticated":0,"displayName":null},"wl_antiXSRFRealm":{"userId":"ocv21r3sr70n509iucoj1trdne","attributes":{"userId":null,"attributes":{},"isUserAuthenticated":0,"displayName":null},"wl_antiXSRFRealm":{"userId":"ocv21r3sr70n509iucoj1trdne","attributes":{"userId":null,"attributes":{},"isUserAuthenticated":0,"displayName":null},"wl_deviceAutoProvisioningRealm":{"userId":null,"attributes":{},"isUserAuthenticated":0,"displayName":null},"wl_antiXSRFRealm":null,"wl_deviceAutoProvisioningRealm":{"userId":null,"attributes":{},"isUserAuthenticated":0,"displayName":null},"wl_antiXSRFRealm":null,"wl_deviceAutoProvisioningRealm":{"userId":null,"attributes":{},"isUserAuthenticated":0,"displayName":null},"myserver":{"userId":"b2158723-96ce-46e0- 47baa94dd04c"},"wl_anonymousUserRealm":{"userId":"b2158723-96ce-46e0-904a-47baa94dd04c","attributes":{},"isUserAuthenticated":"b2158723-96ce-46e0-904a-47baa94dd04c","attributes":{},"isUserAuthentex</pre>								<pre>nfo":{"SubscribeServlet":{"userId":null,"attributes":{},"is m":{"userId":null,"attributes":{},"isUserAuthenticated":0," alm":{"userId":"ocv21r3sr70n509iucoj1trdne","attributes":{} ayName":null},"wl_deviceAutoProvisioningRealm":{"userId":nu ayName":null},"myserver":{"userId":"b2158723-96ce-46e0-904a</pre>
	wlclier	nt connect	t succes	s					
	before	app init	t onSucc	ess		_			
		.ogger.del	_						
0	:: WL.Logger.error :: logging demonstration								
	after: app init onSuccess								
	wlclier	wlclient init success							
>									



Agenda

- Worklight application components
- The WL namespace
- WL.Client
- WL.Logger
- Exercise



Exercise


Basic API Application Development

- Create a Worklight application.
- Add an image to the header element.
 - Observe for clicks.
 - When clicked:
 - Display the busy indicator for 5 seconds and then use the Worklight API to reload the app.
- Add a select element with two options:
 - Display App environment
 - Display Language
 - When a change occurs, use the Worklight API to display the selected data.
- Add a link to <u>http://m.ibm.com</u> at the bottom of the app.
 - When clicked, use the WL API to open a URL.



Exercise

 You can find the sample for this training module in the IBM Worklight Foundation Getting Started website at <u>http://www.ibm.com/developerworks/mobile/</u> worklight/getting-started.html



IBM.

Quiz

Test your knowledge of the material in this module. Answers are in the following slide.

- The Worklight client-side framework comes with an embedded JavaScript library. Which one?
 - jQuery
 - Prototype
 - Dojo
 - MooTools
- What is the messages.js used for?
 - This file contains the texts of application prompts
 - This file contains the texts of error messages that the application can show
 - An internal framework file that is used to store system messages for debugging purposes
 - This file contains strings that can be used for application elements
- The following API can be used across all environments to debug the Worklight application
 - console.log
 - console.debug
 - WL.Logger.debug
 - WL.Debugger.log



Quiz

- The Worklight client-side framework comes with an embedded JavaScript library. Which one?
 - jQuery
 - Prototype
 - Dojo
 - MooTools
- What is the messages.js used for?
 - This file contains the texts of application prompts
 - This file contains the texts of error messages that the application can show
 - An internal framework file that is used to store system messages for debugging purposes
 - This file contains strings that can be used for application elements
- The following API can be used across all environments to debug the Worklight application
 - console.log
 - console.debug
 - WL.Logger.debug
 - WL.Debugger.log



Notices

- Permission for the use of these publications is granted subject to these terms and conditions.
- This information was developed for products and services offered in the U.S.A.
- IBM may not offer the products, services, or features discussed in this document in other countries. Consult your local IBM representative for information on the products and services currently available in your area. Any reference to an IBM product, program, or service is not intended to state or imply that only that IBM product, program, or service may be used. Any functionally equivalent product, program, or service that does not infringe any IBM intellectual property right may be used instead. However, it is the user's responsibility to evaluate and verify the operation of any non-IBM product, program, or service.
- IBM may have patents or pending patent applications covering subject matter described in this document. The furnishing of this document does not grant you any license to these patents. You can send license inquiries, in writing, to:
 - IBM Director of Licensing IBM Corporation North Castle Drive Armonk, NY 10504-1785 U.S.A.
- For license inquiries regarding double-byte character set (DBCS) information, contact the IBM Intellectual Property Department in your country or send inquiries, in writing, to:
 - Intellectual Property Licensing Legal and Intellectual Property Law IBM Japan Ltd.
 1623-14, Shimotsuruma, Yamato-shi Kanagawa 242-8502 Japan
- The following paragraph does not apply to the United Kingdom or any other country where such provisions are inconsistent with local law: INTERNATIONAL BUSINESS MACHINES CORPORATION PROVIDES THIS PUBLICATION "AS IS" WITHOUT WARRANTY OF ANY KIND, EITHER EXPRESS OR IMPLIED, INCLUDING, BUT NOT LIMITED TO, THE IMPLIED WARRANTIES OF NON-INFRINGEMENT, MERCHANTABILITY OR FITNESS FOR A PARTICULAR PURPOSE. Some states do not allow disclaimer of express or implied warranties in certain transactions, therefore, this statement may not apply to you.
- This information could include technical inaccuracies or typographical errors. Changes are periodically
 made to the information herein; these changes will be incorporated in new editions of the publication. IBM
 may make improvements and/or changes in the product(s) and/or the program(s) described in this
 publication at any time without notice.
- Any references in this information to non-IBM Web sites are provided for convenience only and do not in any manner serve as an endorsement of those Web sites. The materials at those Web sites are not part of the materials for this IBM product and use of those Web sites is at your own risk.
- IBM may use or distribute any of the information you supply in any way it believes appropriate without
 incurring any obligation to you.
- Licensees of this program who wish to have information about it for the purpose of enabling: (i) the
 exchange of information between independently created programs and other programs (including this one)
 and (ii) the mutual use of the information which has been exchanged, should contact:
 - IBM Corporation Dept F6, Bldg 1 294 Route 100 Somers NY 10589-3216 USA

- Such information may be available, subject to appropriate terms and conditions, including in some cases, payment of a fee.
- The licensed program described in this document and all licensed material available for it are provided by IBM under terms of the IBM Customer Agreement, IBM International Program License Agreement or any equivalent agreement between us.
- Information concerning non-IBM products was obtained from the suppliers of those products, their
 published announcements or other publicly available sources. IBM has not tested those products and
 cannot confirm the accuracy of performance, compatibility or any other claims related to non-IBM products.
 Questions on the capabilities of non-IBM products should be addressed to the suppliers of those products.

COPYRIGHT LICENSE:

- This information contains sample application programs in source language, which illustrate programming techniques on various operating platforms. You may copy, modify, and distribute these sample programs in any form without payment to IBM, for the purposes of developing, using, marketing or distributing application programs conforming to the application programming interface for the operating platform for which the sample programs are written. These examples have not been thoroughly tested under all conditions. IBM, therefore, cannot guarantee or imply reliability, serviceability, or function of these programs.
- Each copy or any portion of these sample programs or any derivative work, must include a copyright notice as follows:
 - © (your company name) (year). Portions of this code are derived from IBM Corp. Sample Programs.
 © Copyright IBM Corp. _enter the year or years_. All rights reserved.

Privacy Policy Considerations

- IBM Software products, including software as a service solutions, ("Software Offerings") may use cookies or other technologies to collect product usage information, to help improve the end user experience, to tailor interactions with the end user or for other purposes. In many cases no personally identifiable information is collected by the Software Offerings. Some of our Software Offerings can help enable you to collect personally identifiable information. If this Software Offering uses cookies to collect personally identifiable information, specific information about this offering's use of cookies is set forth below.
- Depending upon the configurations deployed, this Software Offering may use session cookies that collect session information (generated by the application server). These cookies contain no personally identifiable information and are required for session management. Additionally, persistent cookies may be randomly generated to recognize and manage anonymous users. These cookies also contain no personally identifiable information and are required.
- If the configurations deployed for this Software Offering provide you as customer the ability to collect personally identifiable information from end users via cookies and other technologies, you should seek your own legal advice about any laws applicable to such data collection, including any requirements for notice and consent. For more information about the use of various technologies, including cookies, for these purposes, see IBM's Privacy Policy at http://www.ibm.com/privacy/details the sections entitled "Cookies, Web Beacons and Other Technologies" and the "IBM Software Products and Software-as-a-Service Privacy Statement" at http://www.ibm.com/software/info/product-privacy.

Support and comments

- For the entire IBM Worklight Foundation documentation set, training material and online forums where you can post questions, see the IBM website at:
 - <u>http://www.ibm.com/mobile-docs</u>
- Support
 - Software Subscription and Support (also referred to as Software Maintenance) is included with licenses purchased through Passport Advantage and Passport Advantage Express. For additional information about the International Passport Advantage Agreement and the IBM International Passport Advantage Express Agreement, visit the Passport Advantage website at:
 - http://www.ibm.com/software/passportadvantage
 - If you have a Software Subscription and Support in effect, IBM provides you assistance for your routine, short duration installation and usage (how-to) questions, and code-related questions. For additional details, consult your IBM Software Support Handbook at:
 - http://www.ibm.com/support/handbook
- Comments
 - We appreciate your comments about this publication. Please comment on specific errors or omissions, accuracy, organization, subject
 matter, or completeness of this document. The comments you send should pertain to only the information in this manual or product and
 the way in which the information is presented.
 - For technical questions and information about products and prices, please contact your IBM branch office, your IBM business partner, or your authorized remarketer.
 - When you send comments to IBM, you grant IBM a nonexclusive right to use or distribute your comments in any way it believes appropriate without incurring any obligation to you. IBM or any other organizations will only use the personal information that you supply to contact you about the issues that you state.
 - Thank you for your support.
 - Submit your comments in the IBM Worklight Developer Edition support community at:
 - https://www.ibm.com/developerworks/mobile/worklight/connect.html
 - If you would like a response from IBM, please provide the following information:
 - Name
 - Address
 - Company or Organization
 - Phone No.
 - Email address



Thank You

