

# Adapter for Oracle Applications User Guide

Version 4.3.1



# Adapter for Oracle Applications User Guide

Version 4.3.1

Note!	
Before using this information and the product it supports, read the information in "Notices" on page 267.	

## 30 July 2004

This edition of this document applies to IBM Websphere Business Integration Server Express Plus, version 4.3.1.

To send us your comments about IBM WebSphere Business Integration documentation, email doccomments@us.ibm.com. We look forward to hearing from you.

When you send information to IBM, you grant IBM a nonexclusive right to use or distribute the information in any way it believes appropriate without incurring any obligation to you.

## © Copyright International Business Machines Corporation 2004. All rights reserved.

US Government Users Restricted Rights – Use, duplication or disclosure restricted by GSA ADP Schedule Contract with IBM Corp.

# Contents

New in this release	
New in release 4.3.1	
Release 4.3	. 1
About this document	vi
Audience	
Related documents.	
Typographic conventions.	
-7 F • <del>0 - 1 F - 1 - 1 - 1 - 1 - 1 - 1 - 1 - 1 -</del>	
Chapter 1. Overview of the adapter	1
Connector components	. 1
How the connector works	. 2
Chapter 2. Installing and configuring the adapter	
Compatibility	
Prerequisites	
Installing the adapter and related files	
Installed file structure	
Enabling the application for the connector	12
Enabling multi-driver support	14
Enabling the custom business object handler class	
Configuring the connector	
Creating multiple connector instances	
Starting the connector	
Stopping the connector	31
	25
Chanter 3 Understanding husiness objects for the connector	
Chapter 3. Understanding business objects for the connector	
Business object and attribute naming conventions	33
Business object and attribute naming conventions	33 33
Business object and attribute naming conventions	33 33
Business object and attribute naming conventions	33 38 38 52
Business object and attribute naming conventions	33 38 38 52
Business object and attribute naming conventions  Business object structure	33 38 52 54
Business object and attribute naming conventions Business object structure Business object verb processing Business object attribute properties Business object attribute properties Business object application-specific information  Chapter 4. Generating business object definitions using OracleAppsODA	33 38 52 54 <b>67</b>
Business object and attribute naming conventions Business object structure Business object verb processing. Business object attribute properties Business object attribute properties Business object application-specific information  Chapter 4. Generating business object definitions using OracleAppsODA.  Installation and usage.	33 38 52 54 <b>67</b>
Business object and attribute naming conventions Business object structure Business object verb processing. Business object attribute properties Business object attribute properties Business object application-specific information  Chapter 4. Generating business object definitions using OracleAppsODA.  Installation and usage  Using OracleAppsODA in business object Designer Express	33 38 52 54 <b>67</b> 67
Business object and attribute naming conventions Business object structure Business object verb processing. Business object attribute properties Business object application-specific information  Chapter 4. Generating business object definitions using OracleAppsODA.  Installation and usage  Using OracleAppsODA in business object Designer Express  Contents of the generated definition.	33 38 52 54 <b>67</b> 71 78
Business object and attribute naming conventions Business object structure Business object verb processing. Business object attribute properties Business object application-specific information  Chapter 4. Generating business object definitions using OracleAppsODA.  Installation and usage  Using OracleAppsODA in business object Designer Express  Contents of the generated definition  Sample business object definition file.	33 38 52 54 <b>67</b> 67 71 78 81
Business object and attribute naming conventions Business object structure Business object verb processing. Business object attribute properties Business object application-specific information  Chapter 4. Generating business object definitions using OracleAppsODA.  Installation and usage  Using OracleAppsODA in business object Designer Express  Contents of the generated definition.	33 38 52 54 <b>67</b> 71 78 81 82
Business object and attribute naming conventions Business object structure Business object verb processing Business object attribute properties Business object application-specific information  Chapter 4. Generating business object definitions using OracleAppsODA  Installation and usage Using OracleAppsODA in business object Designer Express Contents of the generated definition  Sample business object definition file Inserting attributes that contain child business objects  Adding information to the business object definition	33 38 52 54 <b>67</b> 71 78 81 82 82
Business object and attribute naming conventions Business object structure Business object verb processing. Business object attribute properties Business object application-specific information  Chapter 4. Generating business object definitions using OracleAppsODA.  Installation and usage.  Using OracleAppsODA in business object Designer Express  Contents of the generated definition  Sample business object definition file.  Inserting attributes that contain child business objects  Adding information to the business object definition  Chapter 5. Troubleshooting and error handling	33 38 52 54 67 71 78 81 82 82
Business object and attribute naming conventions Business object structure Business object verb processing. Business object attribute properties Business object application-specific information  Chapter 4. Generating business object definitions using OracleAppsODA.  Installation and usage Using OracleAppsODA in business object Designer Express Contents of the generated definition Sample business object definition file Inserting attributes that contain child business objects Adding information to the business object definition  Chapter 5. Troubleshooting and error handling Startup problems	33 38 52 54 <b>67</b> 67 71 78 81 82 82 83
Business object and attribute naming conventions Business object structure Business object verb processing. Business object attribute properties Business object application-specific information  Chapter 4. Generating business object definitions using OracleAppsODA  Installation and usage Using OracleAppsODA in business object Designer Express Contents of the generated definition Sample business object definition file Inserting attributes that contain child business objects Adding information to the business object definition  Chapter 5. Troubleshooting and error handling Startup problems Event processing	33 38 52 54 <b>67</b> 67 71 78 81 82 82 83
Business object and attribute naming conventions Business object structure Business object verb processing. Business object attribute properties Business object application-specific information  Chapter 4. Generating business object definitions using OracleAppsODA  Installation and usage Using OracleAppsODA in business object Designer Express Contents of the generated definition Sample business object definition file Inserting attributes that contain child business objects Adding information to the business object definition  Chapter 5. Troubleshooting and error handling Startup problems Event processing Mapping	33 38 52 54 <b>67</b> 67 71 78 81 82 82 83
Business object and attribute naming conventions Business object structure Business object verb processing. Business object attribute properties Business object application-specific information  Chapter 4. Generating business object definitions using OracleAppsODA. Installation and usage Using OracleAppsODA in business object Designer Express Contents of the generated definition Sample business object definition file Inserting attributes that contain child business objects Adding information to the business object definition  Chapter 5. Troubleshooting and error handling Startup problems Event processing Mapping Error handling and logging	33 38 52 54 <b>67</b> 67 71 78 81 82 82 83 83 83 84
Business object and attribute naming conventions Business object structure Business object verb processing. Business object attribute properties Business object application-specific information  Chapter 4. Generating business object definitions using OracleAppsODA Installation and usage Using OracleAppsODA in business object Designer Express Contents of the generated definition Sample business object definition file. Inserting attributes that contain child business objects Adding information to the business object definition  Chapter 5. Troubleshooting and error handling Event processing Mapping Error handling and logging Problem with dates in business objects	33 38 52 54 <b>67</b> 71 78 81 82 82 83 83 84 86
Business object and attribute naming conventions Business object structure Business object verb processing Business object attribute properties Business object application-specific information  Chapter 4. Generating business object definitions using OracleAppsODA Installation and usage Using OracleAppsODA in business object Designer Express Contents of the generated definition Sample business object definition file Inserting attributes that contain child business objects Adding information to the business object definition  Chapter 5. Troubleshooting and error handling Startup problems Event processing Mapping Error handling and logging Problem with dates in business objects Loss of connection to the application	30 30 30 50 50 50 67 70 80 80 80 80 80 80 80 80 80 80 80 80 80
Business object and attribute naming conventions Business object structure Business object attribute properties Business object attribute properties Business object application-specific information  Chapter 4. Generating business object definitions using OracleAppsODA Installation and usage Using OracleAppsODA in business object Designer Express Contents of the generated definition Sample business object definition file Inserting attributes that contain child business objects Adding information to the business object definition  Chapter 5. Troubleshooting and error handling Startup problems Event processing Mapping Error handling and logging Problem with dates in business objects Loss of connection to the application Fetch out-of-sequence error	33 38 52 54 <b>67</b> 71 78 81 82 82 83 83 84 86 86 86
Business object and attribute naming conventions Business object structure Business object attribute properties Business object attribute properties Business object application-specific information  Chapter 4. Generating business object definitions using OracleAppsODA Installation and usage Using OracleAppsODA in business object Designer Express Contents of the generated definition Sample business object definition file Inserting attributes that contain child business objects Adding information to the business object definition  Chapter 5. Troubleshooting and error handling Startup problems Event processing Mapping Error handling and logging Problem with dates in business objects Loss of connection to the application Fetch out-of-sequence error	33 38 52 54 <b>67</b> 71 78 81 82 82 83 83 84 86 86 86
Business object and attribute naming conventions Business object structure Business object tyreb processing. Business object attribute properties Business object application-specific information  Chapter 4. Generating business object definitions using OracleAppsODA. Installation and usage Using OracleAppsODA in business object Designer Express Contents of the generated definition Sample business object definition file Inserting attributes that contain child business objects Adding information to the business object definition  Chapter 5. Troubleshooting and error handling Startup problems Event processing Mapping Error handling and logging Problem with dates in business objects Loss of connection to the application Fetch out-of-sequence error Resource-busy error	33 38 52 54 <b>67</b> 71 78 81 82 82 83 83 84 86 86 86 86
Business object and attribute naming conventions Business object structure Business object tyerb processing. Business object attribute properties Business object application-specific information  Chapter 4. Generating business object definitions using OracleAppsODA. Installation and usage Using OracleAppsODA in business object Designer Express Contents of the generated definition Sample business object definition file Inserting attributes that contain child business objects Adding information to the business object definition  Chapter 5. Troubleshooting and error handling Startup problems Event processing Mapping Error handling and logging Problem with dates in business objects Loss of connection to the application Fetch out-of-sequence error Resource-busy error  Appendix A. Standard configuration properties for connectors	33 33 38 52 54 67 71 78 81 82 82 83 83 84 86 86 86 86 86
Business object and attribute naming conventions Business object structure Business object tyreb processing. Business object attribute properties Business object application-specific information  Chapter 4. Generating business object definitions using OracleAppsODA. Installation and usage Using OracleAppsODA in business object Designer Express Contents of the generated definition Sample business object definition file Inserting attributes that contain child business objects Adding information to the business object definition  Chapter 5. Troubleshooting and error handling Startup problems Event processing Mapping Error handling and logging Problem with dates in business objects Loss of connection to the application Fetch out-of-sequence error Resource-busy error	33 33 35 52 54 67 71 78 81 82 82 83 83 84 86 86 86 86 86 86 86 86 86 86 86 86 86

Appendix B. Connector Config	ura	tor	E	хрі	res	S																	103
Overview of Connector Configurator Ex																							
Starting Connector Configurator Expres																							
Running Configurator Express from Sys	stem	Ma	na	ger																			. 104
Creating a connector-specific property t	emp	late																					. 104
Creating a new configuration file																							. 107
Using an existing file																							
Completing a configuration file																							
Setting the configuration file properties																							
Saving your configuration file																							
Completing the configuration																							. 114
Using Connector Configurator Express	in a	gloł	oali	zed	en	viro	nm	ent															. 114
Appendix C. About sample bus	sine	SS	ol	oie	cts	ar	nd	sto	ore	d	pro	oce	edi	ure	25		_	_	_	_		_	117
Overview of stored procedures																							
Customer business object																							
Inventory item business object																							
Order business object																							
,																							
Appendix D. Business object a	nd	sto	re	ed i	orc	се	du	re	sa	m	ole	s.											121
BO_ORACLEAPPS_CUST INTERFACE																							
BO_ORACLEAPPS_CUSTRETRIEVE																							
BO_ORACLEAPPS_ITEMINTERFACE																							. 139
BO_ORACLEAPPS_ITEMRETRIEVE.																							. 160
BO_ORACLEAPPS_ORDER																							. 172
BO_ORACLEAPPS_ORDERRETRIEVE																							. 209
CW_CUSTOMER_INTERFACE																							. 237
CW_ITEM_INTERFACE																							. 237
																							238
CW_PUBLIC_API_PROCESS_ORDER									٠	٠	•	٠	•	٠		•		•	•	٠	•	•	. 200
CW_PUBLIC_API_PROCESS_ORDER																							
CW_PUBLIC_API_PROCESS_ORDER  Appendix E. Support for null a	nd l	bla	nk	C Vá	alu	es																	265
CW_PUBLIC_API_PROCESS_ORDER  Appendix E. Support for null a  Pass and fail scenarios	nd l	bla	nk	. <b>V</b> a	alu	es			· .														<b>265</b> . 265
CW_PUBLIC_API_PROCESS_ORDER  Appendix E. Support for null a	nd l	bla	nk	. <b>V</b> a	alu	es			· .														<b>265</b> . 265
CW_PUBLIC_API_PROCESS_ORDER  Appendix E. Support for null a  Pass and fail scenarios  Functionality  Notices	nd	bla	nk		alu	es 			· •														265 . 265 . 266
CW_PUBLIC_API_PROCESS_ORDER  Appendix E. Support for null a  Pass and fail scenarios  Functionality	nd	bla	nk		alu	es 			· •														265 . 265 . 266

# New in this release

## New in release 4.3.1

Updated in July 2004. The release of this document for adapter version 4.3.1 contains the following new or corrected information:

This release adds support for the following operating systems:

- IBM OS/400<sup>(R)</sup> V5R2, V5R3
- Red Hat Enterprise Linux AS 3.0
- SuSE Linux Enterprise Server 8.1 with SP3
- Microsoft<sup>(R)</sup> Windows<sup>(R)</sup> 2003 (for InterChange Server Express and adapters only, in production mode)

SelectiveCommitForPoll is a new connector-specific configuration property.

## Release 4.3

This is the first release of this guide.

 $\mathbf{v}$ 

# About this document

The product IBM<sup>(R)</sup> WebSphere<sup>(R)</sup> Business Integration Server Express Plus is made up of the following components: InterChange Server Express, the associated Toolset Express, CollaborationFoundation, and a set of software integration adapters. The tools in Toolset Express help you to create, modify, and manage business processes. You can choose from among the prepackaged adapters for your business processes that span applications. The standard processes template--CollaborationFoundation--allows you to quickly create customized processes.

This document describes the installation, configuration, and business object development for the adapter for Oracle Applications.

## **Audience**

This document is for consultants, developers, and system administrators who use the connector at customer sites.

#### **Related documents**

The complete set of documentation available with this product describes the features and components common to all WebSphere Business Integration Server Express installations, and includes reference material on specific components.

You can download, install, and view the documentation at the following site: http://www.ibm.com/websphere/wbiserverexpress/infocenter

**Note:** Important information about this product may be available in Technical Support Technotes and Flashes issued after this document was published. These can be found on the WebSphere Business Integration Support Web site, http://www.ibm.com/software/integration/websphere/support/. Select the component area of interest and browse the Technotes and Flashes sections.

# Typographic conventions

This document uses the following conventions:

courier font	Indicates a literal value, such as a command name, file name, information that you type, or information that the system prints on the screen.
bold italic, italic blue outline	Indicates a new term the first time that it appears. Indicates a variable name or a cross-reference. Blue outline, which is visible only when you view the manual online, indicates a cross-reference hyperlink. Click inside the outline to jump to the object of the reference.

© Copyright IBM Corp. 2004 vii

D 1 (D)	D
ProductDir	Represents the directory where the IBM WebSphere Business
	Integration Server Express for Adapters product is installed. The defaults for each platform are as follows:
	Windows: IBM\WebSphereServer
	OS/400:
	/QIBM/ProdData/WBIServer43/AdapterCapacityPack
	Linux: /home/\${username}/IBM/WebSphereServer
{}	In a syntax line, curly braces surround a set of options from
	which you must choose one and only one.
	In a syntax line, a pipe separates a set of options from which
	you must choose one and only one.
[]	In a syntax line, square brackets surround an optional
	parameter.
•••	In a syntax line, ellipses indicate a repetition of the previous
	parameter. For example, option[,] means that you can
	enter multiple, comma-separated options.
< >	Angle brackets surround individual elements of a name to
	distinguish them from each other, as in
	<pre><server_name><connector_name>tmp.log.</connector_name></server_name></pre>
/,\	In this document, backslashes (\) are used as the convention
	for directory paths for Windows. OS/400 and Linux use
	forward slashes (/) for directory paths. All WebSphere
	Business Integration Server Express system product
	pathnames are relative to the directory where the product is
	installed on your system.

# Chapter 1. Overview of the adapter

Connectors consist of two parts: the **connector framework** and the **application-specific component**. The connector framework, whose code is common to all connectors, acts as an intermediary between the integration broker and the application-specific component. The application-specific component contains code tailored to a particular application or technology (in this case, Oracle applications). The connector framework provides the following services between the integration broker and the application-specific component:

- · Receives and sends business objects
- Manages the exchange of startup and administrative messages

This chapter describes the Adapter for Oracle Applications component of the WebSphere Business Integration Server Express Plus. It contains the following sections:

- "Connector components"
- "How the connector works" on page 2

Note that this document contains information about both the connector framework and the application-specific component. It refers to both of these as the connector. For more information about the relationship of the integration broker to the connector, see the *IBM WebSphere InterChange Server Express and Express Plus System Administration Guide*.

# **Connector components**

The connector allows the integration broker to exchange business objects with an Oracle application using a JDBC driver for Oracle database that follows the JDBC 2.0 or above specification. This section presents a high-level description of the connector's architecture and use of different JDBC drivers for Oracle database.

For specifying the driver to be used by the connector to connect to the database, see "Enabling multi-driver support" on page 14.

The connector connects to the application database by using the JDBC Connect mechanism. One connector-specific configuration parameter ("DatabaseURL" on page 19) allows you to specify the name of the database server to which the connector should connect. For information on the configuration parameters, see "Configuring the connector" on page 16.

When the connector is started, it establishes a connection pool with the database. It uses connections from this pool for all transaction processing with the database. On termination of the connector, all connections in the pool are closed.

## **Connector architecture**

Figure 1 shows the connector components and their relationships within the IBM WebSphere Business Integration Server Express system.

© Copyright IBM Corp. 2004

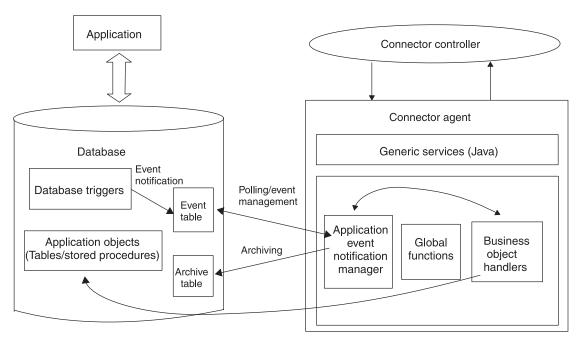


Figure 1. Business object request architecture in an InterChange Server Express environment

## How the connector works

This section describes how meta-data enhances the connector's flexibility, and presents a high-level description of business object processing and event notification.

## The connector and meta-data

The connector is meta-data-driven. Meta-data, in the WebSphere Business Integration Server Express environment, is application-specific data that is stored in WebSphere Business Integration Server Express business objects and that assists the connector in its interaction with the application. A meta-data-driven connector handles each business object that it supports based on meta-data encoded in the business object definition rather than on instructions hard coded in the connector.

Business object meta-data includes the structure of a business object, the settings of its attribute properties, and the content of its application-specific information. Because the connector is meta-data driven, it can handle new or modified business objects without requiring modifications to the connector code.

The connector executes SQL statements or stored procedures to retrieve or change data in the database/application. To build dynamic SQL statements or stored procedures, the connector uses application-specific meta-data. These SQL statements and stored procedures perform the required retrieval from or changes to the database/application for the business object and for the verb that the connector is processing. For information using application-specific information, see Chapter 3, "Understanding business objects for the connector," on page 33.

# **Business object processing**

This section provides an overview of how the connector processes business object requests and application events. For more detailed information, see "Business object verb processing" on page 38.

## Processing business object requests

When the connector receives a request to perform an application operation, the connector processes hierarchical business objects recursively; that is, it performs the same steps for each child business object until it has processed all individual business objects. The order in which the connector processes child business objects and the top-level business object depends on whether the child business objects are contained with or without ownership and whether they are contained with single cardinality or multiple cardinality.

The connector supports the following four ways to process request business objects:

- Data can be passed to the application indirectly using the interface tables and stored procedures to invoke the concurrent program.
- Data can be passed indirectly using the interface tables and stored procedures to call public APIs.
- Data can be passed indirectly using customized tables and customized APIs.
- Data can be written directly to the Oracle application base tables using SQL or private APIs.

For more information, see Chapter 3, "Understanding business objects for the connector," on page 33. For examples of how to use the interface tables with stored procedures to process business objects, see Appendix C, "About sample business objects and stored procedures," on page 117.

Note: The term hierarchical business object refers to a complete business object, including all the child business objects that it contains at any level. The term individual business object refers to a single business object, independent of any child business objects it might contain or that contain it. The term top-level business object refers to the individual business object at the top of the hierarchy that does not itself have a parent business object.

**Business object retrieval:** When an integration broker asks the connector to retrieve a hierarchical business object from the Oracle application, the connector attempts to return a business object that exactly matches the current representation of that business object in the application database. In other words, all simple attributes of each individual business object returned to the integration broker match the value of the corresponding field in the database. Also, the number of individual business objects in each array contained by the returned business object match the number of children in the database for that array.

To perform such a retrieval, the connector uses the primary key values in the top-level business object received from the business process to recursively descend through the corresponding data in the database.

**Business object RetrievalByContent:** When an integration broker asks the connector to retrieve a hierarchical business object based on values in non-key attributes in the top-level business object, the connector uses the value of all non-null attributes as the criteria for retrieving the data.

**Business Object Creation:** When an integration broker asks the connector to create a hierarchical business object in the Oracle application, the connector performs the following steps:

- 1. Recursively creates each single-cardinality child business object contained with ownership.
- 2. Processes each single-cardinality child business object contained without ownership.
- 3. Creates the top-level business object.
- 4. Creates each single-cardinality child business object that stores the parent/child relationship in the child.
- 5. Creates each multiple-cardinality child business object.

**Business object modification:** When an integration broker asks the connector to update a hierarchical business object in the database, the connector performs the following steps:

- 1. Uses the primary key values of the source business object to retrieve the corresponding entity from the database.
- 2. Recursively updates all single-cardinality children of the top-level business object.
- **3**. For single-cardinality child business objects that store the relationship in the parent, sets each foreign key value in the parent to the value of the primary key in the corresponding single-cardinality child business object.
- 4. Updates all simple attributes of the retrieved business object except those whose corresponding attribute in the source business object contain the value CxIgnore.
- 5. Sets all foreign key values in each child that stores the parent/child relationship in the child (both multiple-cardinality and single-cardinality) to the primary key value of its corresponding parent business object.
- 6. Processes all arrays of the retrieved business object.

**Business object deletion:** When an integration broker asks the connector to delete a hierarchical business object from the database, the connector performs the following steps:

- 1. Deletes the single-cardinality children
- 2. Deletes the multiple-cardinality children
- 3. Deletes the top-level business object.

#### **Processing application events**

The connector handles the Create, Update, and Delete events generated by the application in the manner described below.

**Create notification:** When the connector encounters a Create event in the event table, it creates a business object of the type specified by the event, sets the key values for the business object (using the keys specified in the event table), and retrieves the business object from the database. After it retrieves the business object, the connector sends it with the Create verb to the integration broker.

**Update notification:** When the connector encounters an Update event in the event table, it creates a business object of the type specified by the event, sets the key values for the business object (using the keys specified in the event table), and retrieves the business object from the database. After it retrieves the business object, the connector sends it with the Update verb to the integration broker.

**Delete notification:** When the connector encounters a Delete event in the event table, it creates a business object of the type specified by the event, sets the key values for the business object (using the keys specified in the event table), and sends it with the Delete verb to the integration broker. All values other than the key values are set to CxIgnore. If any of the non-key fields are significant at your site, modify the value of the fields as needed.

The connector handles logical and physical Delete operations that are triggered by its application. In the case of physical deletes, the SmartFiltering mechanism removes all of the business object's unprocessed events (such as Create or Update) before inserting the Delete event into the event table. In the case of logical deletes, the connector inserts a Delete event in the event table without removing other events for the business object.

Retrieving Business Objects for Event Processing: A Retrieve can be done in two ways on a business object for event processing. The first is a Retrieve based on key attributes in a business object. The second is a Retrieve based on both key and non-key attributes. In this case, the business object needs to support the RetrieveByContent verb and must use name value pair for the object keys.

**Note:** If the object key does not use name\_value pair, the keys in the object key field should follow the same order as the keys in the business object.

## **Event notification**

The connector's event detection mechanism uses an event table, an archive table, stored procedures, and database triggers. Because there are potential failure points associated with the processing of events, the event management process does not delete an event from the event table until it has been inserted into the archive table.

The database triggers populate an event table whenever an event of interest occurs in the database. The connector polls this table at a regular, configurable interval, retrieves the events, and processes the events first by priority and then sequentially. When the connector has processed an event, the event's status is updated.

**Note:** You must add the triggers to the database as part of the installation procedure.

The setting of its ArchiveProcessed property determines whether the connector archives an event into the archive table after updating its status. For more information on the ArchiveProcessed property, see "Configuring the connector" on page 16.

Table 1 illustrates the archiving behavior depending on the setting of the ArchiveProcessed property.

Table 1. Archiving behavior

Archive processed setting	Reason deleted from event table	Connector behavior
true or no value	Successfully processed	Archived with status of Sent to InterChange
	Unsuccessfully processed	Archived with status of Error

Table 1. Archiving behavior (continued)

Archive processed setting	Reason deleted from event table	Connector behavior
	No subscription for business object	Archived with status of Unsubscribed (for subscription information specific to your integration broker, see the broker's implementation guide)
false	Successfully processed	Not archived and deleted from event table
	Unsuccessfully processed	Remains in the event table with a status of Error
	No subscription for business object	Remains in event table with status of Unsubscribed (for subscription information specific to your integration broker, see the broker's implementation guide)

SmartFiltering, a mechanism within the database triggers that minimizes the amount of processing the integration broker and connector must perform. For example, if an application has updated the Contract business object 15 times since the connector last polled for events, the SmartFiltering stores those changes as a single Update event.

# Handling lost database connections

There are numerous reasons for losing a database connection. If this occurs, the connector terminates. The JDBC specification does not provide a mechanism for detecting lost connections; however, the PingQuery property is provided to handle this detection. If a failure occurs during a service call request, the connector executes this PingQuery to confirm that the failure was not due to a lost connection to a database. If the PingQuery fails and the AutoCommit property is set to false, the connector will attempt to create a new connection to the database. If it succeeds in creating a new connection to the database it will continue processing, otherwise the connector returns an APPRESPONSETIMEOUT, which results in the termination of the connector.

The PingQuery is executed if a failure occurs when accessing a database for any type of transaction. For example:

- While accessing the event and archive tables
- While retrieving the business object that is related to the event

While creating or updating a record pertaining to a business object

# Processing locale-dependent data

The adapter has been internationalized so that it can support double-byte character sets and deliver message text in the specified language. When the adapter transfers data from a location that uses one character code set to a location that uses a different code set, it performs character conversion to preserve the meaning of the data.

The Java<sup>(TM)</sup> runtime environment within the Java Virtual Machine (JVM) represents data in the Unicode character code set. Unicode contains encodings for characters in most known character code sets (both single-byte and multibyte). Most components in the WebSphere Business Integration Server Express system are

written in Java. Therefore, when data is transferred between most WebSphere Business Integration Server Express system components, there is no need for character conversion.

To log error and informational messages in the appropriate language and for the appropriate country or territory, configure the Locale standard configuration property for your environment. For more information on configuration properties, see Appendix A, "Standard configuration properties for connectors," on page 89.

# Chapter 2. Installing and configuring the adapter

This chapter describes how to install and configure the IBM WebSphere Business Integration Server Express for Oracle Applications. It contains the following sections:

- · "Compatibility"
- "Prerequisites"
- "Installing the adapter and related files" on page 10
- "Installed file structure" on page 10
- "Enabling the application for the connector" on page 12
- "Enabling multi-driver support" on page 14
- "Enabling the custom business object handler class" on page 15
- "Configuring the connector" on page 16
- "Starting the connector" on page 29

# Compatibility

The adapter framework that an adapter uses must be compatible with the version of the integration broker with which the adapter is communicating. The 2.4 version of the Adapter for Oracle Applications is supported on the following adapter framework and integration brokers:

- Adapter framework: WebSphere Business Integration Server Express Framework
- Integration broker: WebSphere InterChange Server Express

See the Release Notes for any exceptions.

**Note:** For instructions on installing the integration broker and its prerequisites, see the following documentation.

For WebSphere InterChange Server Express, see the *Installation Guide for WebSphere Business Integration Server Express*.

# **Adapter platforms**

The adapter is supported on the following platforms:

- · Microsoft Windows 2000
- Microsoft Windows 2003
- IBM OS/400 V5R2, V5R3
- Red Hat Enterprise Linux AS 3.0
- SuSE Linux Enterprise Server 8.1 with SP3

# Adapter applications

The adapter for Oracle applications supports the following versions of Oracle Applications: 10.7, 11, 11i

# **Prerequisites**

The adapter has the following software prerequisites and dependencies:

• Install the Adapter Development Kit

Before running the connector, if the connector runs on a different machine from the integration broker, install the Adapter Development Kit that is compatible with the integration broker version.

- You must install the JDBC driver for Oracle for all versions and configurations of the adapter for Oracle applications, unless you are on the OS/400 platform. For OS/400, use the native OS/400 JDBC driver that is part of the OS/400 Toolbox for Java licensed program 5722JC1.
- · Verify that all required vendor-specific software, including JDBC driver requirements, has been installed.
  - For example, if you are using the JDBC Type 2 driver for an Oracle database, you must install the OracleOCI libraries.
- Verify the existence of a user account in the application
  - The connector processes data in an Oracle application using a driver for Oracle that follows the JDBC specification. For the connector to process data in the database, with which it talks directly, it must have access to a user account and password that is valid for the application. The user account must have the privileges to retrieve, insert, update, and delete data from the application's database. If you do not already have such an account, you must create one.
- Verify the character code set of the connected database. The Java runtime environment within the Java Virtual Machine (JVM) represents data in the Unicode character code set. Unicode contains encodings for characters in most known character sets (both single-byte and multibyte). Because the connector is written in Java, it understands Unicode.

# Installing the adapter and related files

For information on installing the adapter, see the discussion of installing from the Adapter Capacity Pack for WebSphere Business Integration Server Express Plus, in the WebSphere Business Integration Server Express installation guide for Windows, for Linux, or for OS/400, located in the WebSphere Business Integration Server Express Infocenter at the following site:

http://www.ibm.com/websphere/wbiserverexpress/infocenter

## Installed file structure

The following subsections describe the installed file structure of the adapter on Windows, OS/400 and Linux platforms.

# Installed file structure on a Windows system

Table 2 describes the Windows file structure used by the connector.

Table 2. Installed Windows file structure for the adapter

Subdirectory of %ProductDir%	Description
connectors\OracleApps	Contains the connector CWOracleApps.jar and the start_OracleApps.bat files.
connectors\OracleApps\dependencies	Contains the SQL scripts that create the event, archive, and unique identifier tables.
repository\OracleApps\	Contains the CN_OracleApps.txt file.
connectors\messages	Contains the message file OracleAppsConnector.txt, as well as the OracleAppsConnector_ <i>ll_TT</i> .txt files (message files specific to a language ( <i>ll</i> ) and a country or territory ( <i>TT</i> ))
\1ib	Contains the WBIA. jar file.

Subdirectory of %ProductDir%	Description
\bin	Contains the CWConnEnv.bat file.

# Installed file structure for OS/400

Table 3. Installed OS/400 file structure for the connector

Subdirectory of %ProductDir%	Description
connectors/OracleApps	Contains the connector CWOracleApps.jar and the start_OracleApps.sh files.
connectors/OracleApps/dependencies	Contains the SQL scripts that create the event, archive, and unique identifier tables.
connectors/messages	Contains the OracleAppsConnector.txt file as well as the OracleAppsConnector_ll_TT.txt files (message files specific to a language (ll) and a country or territory (TT)).
repository/OracleApps	Contains the CN_OracleApps.txt file.
/lib	Contains the WBIA. jar file.
/bin	Contains the CWConnEnv.sh file.

# Installed file structure for Linux

Table 4. Installed Linux file structure for the connector

Subdirectory of %ProductDir%	Description
connectors/OracleApps	Contains the connector CWOracleApps.jar and the start_OracleApps.sh files.
connectors/OracleApps/dependencies	Contains the SQL scripts that create the event, archive, and unique identifier tables.
connectors/messages	Contains the OracleAppsConnector.txt file as well as the OracleAppsConnector_ll_TT.txt files (message files specific to a language (ll) and a country or territory (TT)).
repository/OracleApps	Contains the CN_OracleApps.txt file.
connectors/OracleApps/Samples	Contains README_Samples.txt and sample files for creating different stored procedures and business objects.
/lib	Contains the WBIA. jar file.
/bin	Contains the CWConnEnv.sh file.

Installer adds an icon for the connector file to the IBM WebSphere Business Integration Server Express menu. For a fast way to start the connector, create a shortcut to this file on the desktop.

For more information on installing the connector component, refer to the WebSphere Business Integration Server Express installation guide for Windows, for Linux, or for OS/400.

# **Enabling the application for the connector**

You must set up the event notification mechanism in the database before the connector can process event delivery. To do this, you must complete the following

- Create the event and archive tables in the database.
- Install database triggers on the application's tables to support the business objects needed by the business processes running at your site. It is assumed that you develop your own database triggers.
- Optionally, install a WebSphere Business Integration Server Express counter table. Perform this step only if you require the connector to generate a unique ID when creating a business object. For more information on generating unique IDs, see the parameter UID=CW.uidcolumnname[=UseIfMissing].

The sections that follow provide information on creating and configuring the event and archive tables.

### **Event and archive tables**

The connector uses the event table to queue events for pickup. If you have set the ArchiveProcessed property to true or to no value, the connector uses the archive table to store events after updating their status in the event table.

For each event, the connector gets the business object's name, verb, and key from the event table. The connector uses this information to retrieve the entire entity from the application. If the entity was changed after the event was first logged, the connector gets the initial event and all subsequent changes. In other words, if an entity is created and updated before the connector gets it from the event table, the connector gets both data changes in the single retrieval.

The following three outcomes are possible for each event processed by a connector:

- Event was processed successfully
- Event was not processed successfully
- Event was not subscribed to (for subscription information specific to your integration broker, see the broker's implementation guide)

If events are not deleted from the event table after the connector picks them up, they occupy unnecessary space there. However, if they are deleted, all events that are not processed are lost and you cannot audit the event processing. Therefore, it is recommended that you also create an archive table and keep the ArchiveProcessed property set to true. Whenever an event is deleted from the event table, the connector inserts it into the archive table.

Note: If problems accessing the application database cause the connector to fail while deleting an event from the event table or inserting an event into the archive table, the connector returns APPRESPONSETIMEOUT.

# Configuring event and archive processing

To configure event and archive processing, you must use configuration properties to specify the following information:

- The name of the event table (EventTableName). This format is not required if you use the connector only to process integration broker requests.
- The interval frequency (PollQuantity)
- The number of events for each polling interval (PollQuantity)

- The name of the archive table (ArchiveTableName)
- Whether the connector archives unsubscribed and unprocessed events (ArchiveProcessed)
- The unique ID of the connector, which is important when multiple connectors poll the same table (ConnectorID)

You can also specify a value for the EventOrderBy property to specify the order of events to be processed. For information on these and other configuration properties, see Appendix A, "Standard configuration properties for connectors," on page 89 and Table 7.

**Note:** Creation of the event and archive tables is optional. However, if you specify a value for EventTableName but do not use the connector to poll for events and do not create an event table, the connector times out. To prevent such time-out, leave the value of EventTableName as null (as a string).

By default, the name of the event queue table is xworlds\_events, and the name of the archive queue table is xworlds\_archive\_events.

To use the connector only for request processing, use the -fno option when starting it and set the value of EventTableName to null (as a string).

If the driver being used does not support Java class DatabaseMetaData, and you want the connector to avoid the checking for the existence of event and archive tables, disable the CheckForEventTableInInit by setting its value to false. By default, it is true. It is recommended that the value not be set to false.

**Note:** If your site will not archive events into the archive table, set the value of ArchiveProcessed to false.

# SQL scripts for installing the event and archive tables

The scripts to install the event, archive, and unique identifier tables for an Oracle database are:

- event table oracle.sql
- event\_package\_oracle.sql
- archive\_table\_oracle.sql
- uid\_table\_oracle.sql

These files are located in the following directories:

#### Windows:

connectors\OracleApps\dependencies\

#### Linux:

connectors/OracleApps/dependencies/

#### OS/400:

connectors/OracleApps/dependencies/

**Note:** These scripts are provided only as a template to assist you in creating the required tables for the connector. For other databases, please create your

scripts using these as guidelines. The order and data type in the table columns is very important. Please refer to Table 5 to view the correct order and type.

It is recommended that the DBA or person implementing the connector modify these scripts to meet specific installation and query optimization requirements. For example, these scripts do not create indexes on the tables. It is the responsibility of the person implementing the connector to create indexes to enhance performance with the query optimizer.

## **Event and archive table schema**

Table 5 describes the columns in the event and archive tables.

Table 5. Event and archive table schema

Name	Description	Type	Constraint
event_id connector_id	Internal identifier of the event Unique ID of the connector for which the event is destined. This value is important when multiple connectors poll the same table.	INTEGER VARCHAR	Primary key
object_key	Primary key of the business object. The object key can be represented as a name_value pair, or as a set of keys delimited by a colon or other configurable delimiter (for example, 1000065:10056:2333).	VARCHAR	Not null
	See the "EventKeyDel" on page 20 property for more information.		
object_name	Name of the business object	VARCHAR	Not null
object_verb	Verb associated with the event	VARCHAR	Not null
event_priority	Event priority (0 is highest, n is lowest), which the connector uses to get events on a priority basis. The connector does not use this value to lower or raise priorities.	INTEGER	Not null
event_time	Date and time the event occurred	DATETIME	Default current date/time (for archive table, actual event time)
archive_time	Date and time the event was archived (applies only to the archive table)	DATETIME	Archive date/time
event_status	-2 (Error sending event to the integration broker) -1 (Error processing event) 0 (Ready for poll) 1 (Sent to the integration broker) 2 (No Subscriptions for the business object)	INTEGER	Not null
	3 (In Progress). This status is used only in the event table and not in the archive table.		
event_comment	Description of the event or error string	VARCHAR	

# **Enabling multi-driver support**

You can specify the driver by doing the following:

- 1. Install the driver on your machine.
- 2. Put all dynamic libraries that the connector requires at runtime in the connectors\Oracle Applications directory under the product directory.
- 3. Edit the connector's start file to include all relevant class pathnames (including license information if required) in the JDBCDRIVERPATH variable.

On Windows, the start file is:

%ProductDir%\connectors\OracleApps\start OracleApps.bat

On OS/400, the start file is:

/QIBM/UserData/WBIServer43/QWBIDFT/connectors/OracleApps/start OracleApps.sh

On Linux, the start file is:

%ProductDir%/connectors/OracleApps/start OracleApps.sh

4. Specify a value for the JDBCDriverClass configuration property.

**Note:** For all features that it supports, the connector can operate with any driver that follows the JDBC 2.0 or above specification. If the driver does not support a particular feature, the connector does not function properly. For example, if the driver does not support all method calls used by OracleAppsODA, the OracleAppsODA log indicates the process that the driver does not support. In such a case, you must use a different driver.

# **Enabling the custom business object handler class**

The connector supports the custom business object handler class, CustomBOH. It implements the JDBCBOhandlerInterface interface. The syntax of this interface is:

```
public interface JDBCBOhandlerInterface{
    public int doVerbForCustom(CWConnectorBusObj busObj) throws
    VerbProcessingFailedException, ConnectionFailureException;
}
```

When you implement the doVerbForCustom method, ensure that it throws but does not catch the two exceptions. Also set the status and message of each exception before throwing them.

- VerbProcessingFailedException—Thrown when the operation specified by the verb fails.
- ConnectionFailureException—Thrown when the connector can not establish a connection with the application.

To enable the connector to support this business object handler:

• Specify the CustomBOH class name in the verb application-specific information. The connector obtains the name of the custom business object handler class from the verb application-specific information. Use the following syntax:

 ${\tt CustomBOH=} customBOhandlerClassName$ 

For example, assume the verb application-specific information is specified as follows:

CustomBOH=JDBCBOhandlerForOverrideSQL

In this case, JDBCBOhandlerForOverrideSQL is the name of the custom business object handler class.

• Ensure that CustomBOH belongs to com.crossworlds.connectors.JDBC

If the connector finds "CustomBOH=" in the verb application-specific information and finds the class in the com.crossworlds.connectors.JDBC package, it executes the custom business object handler. If it does not find CustomBOH, it throws an error saying that it could not find the class.

# Configuring the connector

You must set the connector's standard and connector-specific configuration properties before you can run it. Use the Connector Configurator tool to set a connector's configuration properties. Access this tool from the System Manager.

# Standard connector properties

Standard configuration properties provide information that all connectors use. See Appendix A, "Standard configuration properties for connectors," on page 89 for detailed information about these properties.

In addition, see Table 6 for information about standard configuration properties specific to the IBM WebSphere Business Integration Server Express for Oracle Applications. The information in this table supplements the information in the appendix.

Table 6. Property information specific to this connector

Property	Notes
CharacterEncoding	This connector does not use the CharacterEncoding property
Locale	Because this connector has been internationalized, you can change the value of the Locale property.

# **Connector-specific properties**

Connector-specific configuration properties provide information needed by the connector at runtime. Connector-specific properties also provide a way of changing static information or logic within the connector without having to recode and rebuild it.

Table 7 lists the connector-specific configuration properties for the connector. See the sections that follow for explanations of the properties.

Table 7. Connector-specific configuration properties

Name	Possible values	Default value	Required
ApplicationPassword	Password for the connector user account		Yes*
ApplicationUserName	Name of the connector user account		Yes*
ArchiveProcessed	true or false	true	No
ArchiveTableName	Name of archive queue table	xworlds_archive_events	Yes if
			Archive
			Processed is
			true
AutoCommit	true or false	false	No
CheckforEventTableInInit	true or false	true	No
ChildUpdatePhyDelete	true or false	false	No
CloseDBConnection	true or false	false	No
ConnectorID	Unique ID for the connector	null	No
DatabaseURL	Name of the database server		Yes
DateFormat	A time pattern String	MM/dd/yyyy HH:mm:ss	No
DriverConnectionProperties	Additional JDBC driver connection properties		No
EventKeyDel	Delimiter character or characters for object key column of event table	semicolon (;)	No

Table 7. Connector-specific configuration properties (continued)

Name	Possible values	Default value	Required
EventOrderBy	none, ColumnName [, ColumnName,]		No
EventQueryType	Fixed or Dynamic	Fixed	No
EventTableName	Name of event queue table	xworlds_events	Yes, if
			polling is
			required; null
			(as a string)
			if polling is
TDDGD I GI			not required.
JDBCDriverClass	driver classname	_	Yes
MaximumDatabaseConnections	Number of simultaneous database connections	5	Yes
PingQuery	SELECT 1 FROM <tablename></tablename>		No
PollQuantity	Values are 1 to 500	1	No
PreserveUIDSeq	true or false	true	No
RDBMS.initsession	SQL statement that initializes every		No
	database session		
RDBMSVendor	DB2	DB2	Yes
ReplaceAllStr	true or false	false	No
ReplaceStrList	A set composed of a single character,	Q,DSQNote: In the	No
	a character delimiter, and the	connector configuration	
	character's substitution string. Also,	tool, these characters	
	multiple such sets with a termination delimiter between them.	represent a single quotation mark, followed	
	definiter between them.	by a comma, followed by	
		two single quotation	
		marks.	
RetryCountAndInterval	count, interval in seconds	3,20	No
SchemaName	Schema on which the WebSphere	,	No
	Business Integration Server Express		
	events reside		
SelectiveCommitForPoll	true or false	false	No
SPBeforePollCall	Name of the stored procedure to be executed for each poll call		No
StrDelimiter	The character and termination	<i>;</i>	No
ou beminter	delimiters used in the ReplaceStrList	,	110
TimingCtata	property	0	No
TimingStats UniqueIDTableName	0, 1, 2		No No
UseDefaults	Name of table used for generation of IDs true or false	xworlds_uid false	No Yes
UseDefaultsForCreatingChildBOs	true or false	false	No
UseDefaultsForRetrieve	true or false	false	No
OseDelaulisforKeifleve	tiue OI iaise	10156	NU

<sup>\*</sup>ApplicationPassword and ApplicationUserName are not required if you are using trusted authentication.

# **ApplicationPassword**

Password for the connector's user account.

There is no default value.

# **ApplicationUserName**

Name of the connector's user account.

There is no default value.

#### **ArchiveProcessed**

Specifies whether the connector archives events for which there are no current subscriptions.

Set this property to true to cause events to be inserted into the archive table after they are deleted from the event table.

Set this property to false to cause the connector not to perform archive processing. In this case, it does not check the value of the ArchiveTableName property. If ArchiveProcessed is set to false, the connector performs the following behavior:

- If the event is successfully processed, the connector deletes it from the event table and does not archive it.
- If the connector does not subscribe to the event's business object, the connector leaves the event in the event table and changes its event status to Unsubscribed. See your integration broker's implementation guide for specific information about subscriptions.
- If the business object encounters a problem while being processed, the connector leaves the event in the event table with event status of Error.

If this property is set to false and the poll quantity is low, the connector appears to be polling the event table, but it is simply picking up the same events repeatedly.

If this property has no value, the connector assumes the value to be true. If the ArchiveTableName property also has no value, the connector assumes the archive table's name is xworlds\_archive\_events.

The default value is true.

#### **ArchiveTableName**

Name of archive queue table.

If the ArchiveProcessed property is set to false, it is unnecessary to set a value for this property.

The default name is xworlds archive events.

#### **AutoCommit**

This property makes the AutoCommit setting configurable. When set to true, all transactions are automatically committed.

If the database connection is lost, the connector will attempt to create a new connection to restart the complete processing as long as AutoCommit is set to false. If the new connection is invalid, or if AutoCommit is set to true, the connector returns APPRESPONSETIMEOUT, which results in the termination of the connector.

The default value is false.

#### CheckforEventTableInInit

Setting this connector property to false prevents the connector from checking for the existence of the event and archive tables during connector initialization. It is recommended that you always set it to true unless the JDBC driver you are using does not support the JDBC class DatabaseMetaData.

When the property is set to false, although the connector does not check for the existence of EventTable and ArchiveTable, the event and archive tables should

always exist because the connector uses them during the initialization process. To prevent the connector from using the event and archive tables during initialization, set the property EventTableName to null.

The default value is true.

## ChildUpdatePhyDelete

During an update operation, specifies how the connector handles data represented by a child business object that is missing from the incoming business object but exists in the database.

Set this property to true to cause the connector to physically delete the data record from the database.

Set this property to false to cause the connector to logically delete the data record from the database by setting the status column to the appropriate value. The connector obtains the name of the status column and its value from the StatusColumnValue (SCN) parameter specified in its business-object level application-specific information. For more information, see "Application-specific information at the business-object level" on page 55.

Default value is false.

#### CloseDBConnection

This property makes the closing of the database connection configurable. When set to true, for every service call request and poll call, the database connection is closed. Setting this property to true impairs performance and is not advisable.

The default value is false.

#### ConnectorID

A unique ID for the connector. This ID is useful to retrieve events for a particular instance of the connector.

Default value is null.

#### **DatabaseURL**

Name of the database server to which the connector should connect.

If you use Oracle thin driver, the recommended URL is: idbc:oracle:thin:@MachineName:PortNumber:DBname

You must provide this value for the connector to process successfully.

#### **DateFormat**

Specifies the date format that the connector expects to receive and return. This property supports any format that is based on the syntax as contained in Table 8.

Table 8 Defines the time format syntax using a time pattern string. In this pattern, all ASCII letters are reserved as pattern letters.

Table 8. Time format syntax

Symbol	Meaning	Presentation	Example
G	era designator	(Text)	AD
у	year	(Number)	1996
М	month in year	(Text & Number)	July & 07
d	day in month	(Number)	10
h	hour in am/pm(1-12)	(Number)	12
Н	hour in day(0-23)	(Number)	0
m	minute in hour	(Number)	30
S	second in minute	(Number)	55
S	millisecond	(Number)	978
E	day in week	(Text)	Tuesday
D	day in year	(Number)	189
F	day of week in month	(Number)	2 (2nd Wed in July)
W	week in year	(Number)	27
W	week in month	(Number)	2
a	am/pm marker	(Text)	PM
k	hour in day(1-24)	(Number)	24
K	hour in am/pm(0-11)	(Number)	0
Z	time zone	(Text)	Pacific Standard Time
,	escape for text	(Delimiter)	
"	single quote	(Literal)	,

Table 9. Examples using the US locale

Format pattern	Result
"yyyy.MM.dd G 'at' hh:mm:ss z"	1996.07.10 AD at 15:08:56 PDT
"EEE, MMM d, ''yy"	Wed, July 10, '96
"h:mm a"	12:08 PM
"hh 'o''clock' a, zzzz"	12 o'clock PM, Pacific Daylight Time
"K:mm a, z"	0:00 PM, PST
"yyyy.MMMMM.dd GGG hh:mm aaa"	1996.July.10 AD 12:08 PM

## **DriverConnectionProperties**

Besides the user name and password, a JDBC driver might need additional properties or information. The DriverConnectionProperties connector property will take additional properties that a JDBC driver needs, as name-value pairs. The properties should be specified as follows:

property1=value1[;property2=value2...]

The properties must be given as name value pairs, separated by semi-colons. The property is separated from its value by an equals sign (with no extra spaces).

For example, assume the JDBC driver needs license information and port number. The property name it expects for license information is MyLicense and the value is ab23jk5. The property name it expects for port number is PortNumber and value is 1200. The DriverConnectionProperties should be set to the value MyLicense=ab23jk5; PortNumber=1200.

## **EventKeyDel**

Specifies the delimiter when the object\_key column of the event table contains multiple attribute values.

There are two ways to retrieve the business object that has been created, updated, or deleted in the triggering application.

- The first is to populate the object\_key column with values for attributes that are keys in a business object. Set the EventKeyDel configuration property to a single character that is not part of the key field. For **example**, if the delimiter is specified as ";", then the object\_key will be as follows: xxx;123
- The second is to populate the object\_key column with values for any attribute in a business object. These values should be represented as name\_value pair. The first delimiter will be for the name\_value and the second is for the keys. For example, if the delimiter is specified as "=;", then the object\_key will be as follows: CustomerName=xxx;CustomerId=123;

If the delimiter is specified as "=:", then the object\_key will be as follows: CustomerName=xxx:CustomerId=123:

**Note:** The order that the key values are defined should follow the same order as the key attributes in a business object.

**Important:** If you use Date attribute data, avoid using a colon (:) delimiter, because it may be included in the attribute's data.

The default value is a semicolon (;), which is based on keys, not name value pairs.

## **EventOrderBy**

Specifies whether to turn off the ordering of events, or specifies an order of event processing that is different from the default order.

By default, at each poll the connector pulls only the number of events specified in its PollQuantity property, and orders event processing by the values in the event\_time and event\_priority columns of the Event table.

To cause the connector not to order events, set the value of this property to none.

To cause the connector to order by different columns in the Event table, specify the names of those columns. Separate column names with a comma (,). Specifying a value for this property overwrites the default value.

There is no default value for this property.

#### **EventQueryType**

The EventQueryType property is used to indicate whether the connector should dynamically generate a query to retrieve events from the event table or use its built in query. For the dynamically generated query, the connector correlates its event structure to the columns in the event table. The order of the data in the table columns is very important. Please refer to the "Event and archive table schema" on page 14 to view the correct order.

If the value in the EventQueryType is Fixed (as a string), the default query is executed. If set to Dynamic (as a string), a new query is built by getting the column names from the table that is specified in the "EventTableName" on page 22 property.

The event table column names can change but the order and data type of the columns must remain the same as specified in the event table creation section. "EventOrderBy" will be appended to either the default or the dynamically generated query.

If the EventQueryType property is not added or it contains no value, it is defaulted to Fixed.

Default value is Fixed (as a string).

#### **EventTableName**

Name of event queue table, which is used by the connector's polling mechanism.

The default name is xworlds events.

Set this to null (as a string) when polling is turned off for the connector. This prevents validation of the existence of the event and archive tables.

For a user defined event table, ensure that the event id maps to one of the following JDBC types: INTEGER, BIGINT, NUMERIC, VARCHAR.

#### **JDBCDriverClass**

Specifies the class name of a driver. To use a particular JDBC driver, specify the driver's class name in this configuration property. For example, to specify the Oracle thin driver, set the value of this property to: oracle.jdbc.driver.OracleDriver.

For more information, see "Enabling multi-driver support" on page 14.

No default value is provided.

#### **MaximumDatabaseConnections**

Specifies the maximum number of simultaneous database connections allowed. At runtime, the number of open database connections is the sum of this value plus 1.

If the "PreserveUIDSeq" on page 23 property is set to false, at runtime, the number of open database connections is the sum of this value plus 2.

The default value is 5.

# **PingQuery**

Specifies the SQL statement or stored procedure that the connector executes to check database connectivity.

The following is an example of an SQL statement used as a ping query: SELECT 1 FROM <tablename>

The following is an example of a stored procedure call (sampleSP) used as a ping query with an Oracle or DB2(R) database:

```
call sampleSP()
```

Note that stored procedure calls cannot have output parameters. If an input parameter is required by the database, the input value must be specified as part of the ping query. For example:

```
Call checkproc(2)
```

There is no default value. For more information, see "Handling lost database connections" on page 6 and "Loss of connection to the application" on page 86.

## **PollQuantity**

Number of rows in the database table that the connector retrieves per polling interval. Allowable values are 1 to 500.

The default is 1.

## PreserveUIDSea

Specifies whether or not the incoming unique ID sequence will be preserved in the unique identifier table.

If set to true, the unique ID is not committed until the business object is successfully processed in the destination application. All other processes attempting to access the unique identifier table must wait until the transaction is committed.

If set to false, the unique ID is committed when the business object requests it. The business object processing and the unique ID processing each have their own transaction block (internal to the connector). This is only possible if the transaction relating to the unique identifier table has its own connection.

Note: If this property is not added to the connector configuration, the default behavior is the same as if this property were added and set to true. Also, if "AutoCommit" on page 18 is set to true, the connector executes the same behavior as if PreserveUIDSeq is set to false.

If the "PreserveUIDSeq" property is set to false, at runtime, the number of open database connections is the sum of this value plus 2.

The default value is true.

#### RDBMS.initsession

SQL statement that initializes every session with the database. The connector takes a query and executes it at startup. There should not be a return value for this query. The property name is required, but a value is not.

There is no default value.

#### **RDBMSVendor**

Specifies which RDBMS the connector uses for special processing. Set the value of this property to DB2. If you are using a different database, set the value to the name of that database, or leave the value blank.

#### ReplaceAllStr

Specifies whether the connector replaces all instances of each character identified in the ReplaceStrList property with the substitution string specified in that property. The connector evaluates ReplaceAllStr only if the ESC=[true | false] parameter of each attribute's AppSpecificInfo property does not contain a value. In other words, if the ESC parameter has been specified, its value takes precedence over the value set for the ReplaceAllStr property. To cause the connector to use the value of ReplaceAllStr, verify that the ESC parameter has not been specified.

The default value of ReplaceAllStr is false.

Note: The ESC parameter and the ReplaceAllStr and ReplaceStrList properties provide support for database escape character functionality (for example, escaping single quotes). Because the same functionality is also available from

the Prepared Statements provided by the JDBC driver, these properties will be deprecated in future releases of the connector. The connector currently supports the use of the JDBC Prepared Statements.

## ReplaceStrList

Specifies one or more substitution sets, each composed of an individual character to be replaced, a character delimiter, and a substitution string. The connector performs this substitution on an attribute's value only if a value has been specified for the ESC=[true | false] parameter of the attribute's AppSpecificInfo property or for the connector's ReplaceAllStr property.

Note: The ESC parameter and the ReplaceAllStr and ReplaceStrList properties provide support for database escape character functionality (for example, escaping single quotes). Because the same functionality is also available from the Prepared Statements provided by the JDBC driver, these properties will be deprecated in future releases of the connector. The connector currently supports the use of the JDBC Prepared Statements.

The syntax for this attribute is:

single\_char1,substitution\_str1[:single\_char2,substitution\_str2[:...]]

where:

single\_char A character to be replaced.

substitution\_str The substitution string that the connector uses to replace the

character.

The character delimiter, which separates the character to be replaced from the string that replaces it. By default, the character delimiter is a comma (,). You can configure this delimiter by setting

the first delimiter in the StrDelimiter property.

The termination delimiter, which separates substitution sets (each of which is composed of the character to be replaced, a character delimiter, and the substitution string). By default, the termination delimiter is a colon (:). You can configure this delimiter by setting the second delimiter in the StrDelimiter property.

For example, assume you want to replace a single percent sign (%) with two percent signs (%), and a caret ( $^$ ) with a backslash and a caret ( $^$ ). By default, StrDelimiter specifies a comma (,) as the character delimiter, and a colon (:) as the termination delimiter. If you keep the default delimiters, use the following string as the value of ReplaceStrList:

%,%%:^,\^

**Note:** A restriction of the connector configuration tool prevents entering single quotation marks. Therefore, you must represent a single quotation with the character Q, and two single quotations with the characters DSQ. In the above example, if you also want to substitute a single quotation mark (') with two single quotation marks ("), use the following notation: Q,DSQ:%,%%:^,\^

# **RetryCountAndInterval**

Specifies the number of attempts and the interval in seconds that the connector should use when it is unable to lock data while performing an update operation. Before it performs an update, the connector locks rows related to the update and attempts to retrieve current data. If the connector cannot lock the rows, it tries again to get the lock for the count and interval specified in this configuration property. The connector eventually times out if the lock is not obtainable within the values specified here.

Specify the value in the format: count, interval in seconds. For example, a value of 3,20 specifies three retries with an interval of 20 seconds in between.

The default is 3,20.

#### **SchemaName**

This property limits the search for the event and archive tables within that particular schema. If this property is not added or if it is left empty, the connector will search all of the schemas that the user has access to. This SchemaName is also used when building the queries to access the event and archive tables.

The Oracle Database provides support for schema names.

No default value is provided.

## **SelectiveCommitForPoll**

Specifies when commits to the database will take place. If true, then only one commit will occur, after an event has been processed. If false, then the standard behavior occurs; commits to the database will take place at each stage of event processing.

The default value is false.

#### **SPBeforePollCall**

This property names the stored procedure that is executed for every poll call. If the property SPBeforePollCall has a value (the name of a stored procedure), then at the start of each poll call, the connector calls the stored procedure, passing it the values of the connector properties ConnectorID and PollQuantity. The procedure will update PollQuantity number of rows, setting the connector-id column to ConnectorID where status=0 and connector-id is null. This enables load balancing in the connector.

**Note:** In the case where a poll call fails prematurely (the database is down, or the connection is lost), the connector-id remains set. This may result in records being skipped during polling. It is therefore recommended that periodically, the connector-id is reset back to null for all records in the event table with a status of 0.

#### StrDelimiter

Specifies the character and termination delimiters for use in the ReplaceStrList property.

- The character delimiter separates the character to be replaced from the string that replaces it. The character delimiter occupies the first (left-hand) position of this property's values and defaults to a comma (,).
- The termination delimiter separates substitution sets (each of which is composed of the character to be replaced, a character delimiter, and the substitution string). The termination delimiter occupies the second (right-hand) position of this property's values and defaults to a colon (:).

You can specify your own value for either or both of these delimiters. If you do so, do not specify a space or other character between them.

Default value is a comma followed immediately by a colon (;:)

## **TimingStats**

Allows you to time each verb operation of the connector to look for problems. Available settings are:

0 (No timing statistics)

- 1 (Timing displayed at entry and exit of the verb operation for an entire hierarchical business object).
- 2 (Timing displayed at entry and exit of each verb operation for each individual business object in a hierarchical business object).

Timing messages are log messages rather than trace messages. They can be turned on and off, independent of trace levels.

The default value is 0.

## UniqueIDTableName

Specifies the table that contains the latest value used for generation of a unique ID. By default, the table has one column (id). You can customize the table to add a column for each attribute that requires generation of a UID.

The default value is xworlds uid.

#### **UseDefaults**

If UseDefaults is set to true or is not set, the connector checks whether a valid value or a default value is provided for each required business object attribute. If a value is provided, the Create succeeds; otherwise, it fails.

If UseDefaults is set to false, the connector checks only whether a valid value is provided for each required business object attribute; the Create operation fails if a valid value is not provided.

The default value is false.

## **UseDefaultsForCreatingChildBOs**

If UseDefaultsForCreatingChildBOs is set to true or is not set, the connector checks whether a valid value or a default value is provided for each required business object attribute. If a value is provided, the Create succeeds; otherwise, it fails.

If UseDefaultsForCreatingChildBOs is set to false, the connector checks only whether a valid value is provided for each required business object attribute; the Create operation fails if a valid value is not provided.

#### **UseDefaultsForRetrieve**

For polling: If UseDefaultsForRetrieve is not defined and set to true, the default values will be set in the BO before it is retrieved from the database and dispatched to the server.

If UseDefaultsForRetrieve is defined and set to false, the default values will not be set in the BO before it is retrieved from the database and dispatched to the server.

**For request processing:** If UseDefaultsForRetrieve is not defined and set to false, the default values will not be set in the BO before it is retrieved from the database and dispatched to the server.

If UseDefaultsForRetrieve is defined and set to true, the default values will be set in the BO before it is retrieved from the database and dispatched to the server.

### Creating multiple connector instances

**Note:** When you create an additional instance of this adapter (or any adapter that is supplied with WebSphere Business Integration Server Express or Express Plus), that instance of the adapter will be counted as a separate adapter by the licensing function that limits the total number of adapters that can be deployed.

You can set your system up to create and run multiple instances of a connector by following the steps below. You must:

- Create a new directory for the connector instance
- · Make sure you have the requisite business object definitions
- · Create a new connector definition file
- · Create a new start-up script

### Create a new directory

You must create a connector directory for each connector instance. This connector directory should be named:

· For Windows platforms,

ProductDir\connectors\connectorInstance

where connectorInstance uniquely identifies the connector instance.

If the connector has any connector-specific meta-objects, you must create a meta-object for the connector instance. If you save the meta-object as a file, create this directory and store the file here:

*ProductDir*\repository\connectorInstance

You can specify the ICS servername as a parameter of startup.bat; an example is start\_OracleApps.bat connName serverName.

• For OS/400 platforms,

/QIBM/UserData/WBIServer43/WebSphereICSName/connectors/connectorInstance where connectorInstance uniquely identifies the connector instance and where WebSphereICSName is the name of the InterChange Server Express instance with which the connector runs

If the connector has any connector-specific meta-objects, you must create a meta-object for the connector instance. If you save the meta-object as a file, create this directory and store the file here:

/QIBM/UserData/WBIServer43/WebSphereICSName/repository/connectorInstance where WebSphereICSName is the name of the InterChange Server Express instance with which the connector runs

· For Linux platforms,

ProductDir/connectors/connectorInstance

where connectorInstance uniquely identifies the connector instance.

If the connector has any connector-specific meta-objects, you must create a meta-object for the connector instance. If you save the meta-object as a file, create this directory and store the file here:

ProductDir/repository/connectorInstance

You can specify the ICS servername as a parameter of connector\_manager; an example is connector\_manager -start connName WebSphereICSName [-cConfigFile].

#### Create business object definitions

If the business object definitions for each connector instance do not already exist within the project, you must create them.

- 1. If you need to modify business object definitions that are associated with the initial connector, copy the appropriate files and use Business Object Designer Express to import them. You can copy any of the files for the initial connector. Just rename them if you make changes to them.
- 2. Files for the initial connector should reside in the appropriate directory:
  - Windows:

%ProductDir%\repository\initialConnectorInstance

Any additional files you create should be in the appropriate connector instance subdirectory of %ProductDir%\repository

• OS/400:

/QIBM/UserData/WBIServer43/WebSphereICSName/repository/initialConnectorInstance

where WebSphereICSName is the name of the InterChange Server Express server instance with which the connector runs

Any additional files you create should be in the appropriate connectorInstance subdirectory of: /QIBM/UserData/WBIServer43/WebsphereICSName/repository/initialConnectorInstance

• Linux:

%ProductDir%/repository/initialConnectorInstance
Any additional files you create should be in the appropriate connectorInstance subdirectory of %ProductDir%/repository

#### Create a connector definition

You create a configuration file (connector definition) for the connector instance in Connector Configurator Express. To do so:

- 1. Copy the initial connector's configuration file (connector definition) and rename it.
- 2. Make sure each connector instance correctly lists its supported business objects (and any associated meta-objects).
- 3. Customize any connector properties as appropriate.

#### Create a start-up script

To create a startup script:

1. Copy the initial connector's startup script and name it to include the name of the connector directory:

dirname

For Linux: You must change the start-up script CONJAR from CONJAR=\${CONDIR}/CW\${CONNAME}.jar to "CONJAR=\${CONDIR}/CWOracleApps.jar"

2. Put this startup script in the connector directory you created in "Create a new directory" on page 27.

In addition, for Windows you must:

- 1. Create a startup script shortcut.
- Copy the initial connector's shortcut text and change the name of the initial connector (in the command line) to match the name of the new connector instance.

In addition, for OS/400 you must:

- Create a job description for the connector using the information below: CRTDUPOBJ OBJ(QWBIOCLC) FROMLIB(QWBISVR43) OBJTYPE(\*JOBD) TOLIB(QWBISV43) NEWOBJ(newoclname)
  - where *newoclname* is a 10-character name that you use for the job description for your new OracleApps connector
- 2. Add the new connector to the Console. For information about the Console, refer to the online help provided with the Console.

You can now run both instances of the connector on your integration server at the same time.

### Starting the connector

A connector must be explicitly started using its **connector start-up script**. The startup script should reside in the connector's runtime directory:

ProductDir\connectors\connName

where *connName* identifies the connector. The name of the startup script depends on the operating-system platform, as Table 10 shows.

Table 10. Startup scripts for a connector

Operating system	Startup script
Windows	start_connName.bat
OS/400	start_connName.sh
Linux	start_connName.sh

For more information on how to start a connector, including the command-line startup options, refer to the *System Administration Guide*.

### Invoking the start-up script on Windows

On Windows platforms, you can invoke the connector start-up script in the following ways:

From System Monitor

You can load, activate, deactivate, pause, shut down or delete a connector using this tool.

- From the Start menu
  - Select Program>IBM WebSphere Business Integration
     Express>Adapters>Connectors>your\_connector\_name
     By default, the program name is "IBM WebSphere Business Integration
     Express." However, it can be customized. Alternatively, you can create a desktop shortcut to your connector.

- On Windows systems, you can configure the connector to start as a Windows service. In this case, the connector starts when the Windows system boots (for an Auto service) or when you start the service through the Windows Services window (for a Manual service).
- · From the command line

```
start connName connName WebSphereICSName [-cconfigFile]
```

where *connName* is the name of the connector and *WebSphereICSName* is the name of the InterChange Server Express instance. By default, the name of the InterChange Server Express instance is WebSphereICS.

### Invoking the start-up script on OS/400

On OS/400 platforms, you can invoke the connector startup script in the following ways:

From Windows

Where the WebSphere Business Integration Server Express Console is installed:

- 1. Select Programs>IBM WebSphere Business Integration Console >Console.
- 2. Type the OS/400 system name or IP address. Also type a user profile and password that has \*JOBCTL special authority.
- 3. Select the *connName* adapter from the list of adapters and click Start Adapter.
- From the OS/400 command line

In Batch mode: You need to run CL Command QSH, and from the QSHELL environment run

```
/QIBM/ProdData/WBIServer43/bin/submit_adapter.sh
connName WebSphereICSName pathToConnNameStartScript jobDescriptionName
```

where *connName* is the connector name, *WebSphereICSName* is the InterChange Server Express server name (default is QWBIDFT), *pathToConnNameStartScript* is the full path to the connector start script, and *jobDescriptionName* is the name of the job description to use in the QWBISVR43 library.

**In interactive mode:** You need to run CL command QSH and from the QSHELL environment, run

```
/QIBM/UserData/WBIServer43/WebSphereICSName/connectors/connName/start_connName.sh connName WebSphereICSName[-cConfigFile]
```

where *connName* is the name of your connector and *WebSphereICSName* is the name of the Interchange Server Express instance.

From System Monitor

You can load, activate, deactivate, pause, shut down or delete a connector using this tool.

Note: To start with TCP/IP servers, use this command: /QIBM/ProdData/WBIServer43/bin/add\_autostart\_adapter.sh with the following parameters in this order: connName, WebSphereICSName, pathToConnNameStartScript, and jobDescriptionName.

### Invoking the start-up script on Linux

On Linux platforms, you can invoke the connector start-up script in the following way:

connector manager -start connName WebSphereICSName [-cConfigFile]

where *connName* is the name of the connector and *WebSphereICSName* is the name of the InterChange Server Express instance. By default, the name of the InterChange Server Express instance is WebSphereICS.

### Stopping the connector

The way to stop a connector depends on the way that the connector was started.

### **Stopping the connector from Windows**

On Windows platforms, you can stop the connector in the following ways:

- From System Monitor
   You can load, activate, deactivate, pause, shut down or delete a connector using this tool.
- Activate the connector window, and type "q" and then press Enter.
- If the connector started as a Windows service, you can stop it through Control Panel (Control panel>Administrative Tools>Services>CWConnectorWBIOracleAppsAdapter).

### Stopping the connector from OS/400

On OS/400 platforms, you can stop the connector in the following ways:

- From the Console or command line
  - 1. If you started the connector using the Console or using the "submit\_adapter.sh" script in QSHELL, from the OS/400 command entry, use the CL Command WRKACTJOB SBS(QWBISVR43) to display the jobs to the Server Express product.
  - 2. Scroll through the list to find the job with a jobname that matches the job description for the connector. For example, for the Oracle Apps connector the jobname is QWBIOCLC.
  - 3. Select option 4 on this job, and press F4 to get the prompt for the ENDJOB command.
  - 4. Then type \*IMMED for the Option parameter and press Enter.
- If you used the start\_connName.sh script to start the adapter from QShell, press F3 to end the connector.
- From System Monitor
  - You can load, activate, deactivate, pause, shut down, or delete a connector using this tool.

### Stopping the connector from Linux

On Linux systems, connectors run in the background so they have no separate window. Instead, run the following command to stop the connector:

 ${\tt connector\_manager -stop} \ \textit{connName WebSphereICSName}$ 

where *connName* is the name of the connector and *WebSphereICSName* is the name of the InterChange Server Express instance. By default, the name of the InterChange Server Express instance is WebSphereICS.

### Chapter 3. Understanding business objects for the connector

This chapter describes how the IBM WebSphere Business Integration Server Express for Oracle Applications processes business objects and describes the assumptions the connector makes when retrieving and modifying data. It contains the following sections:

- "Business object and attribute naming conventions"
- "Business object structure"
- "Business object verb processing" on page 38
- "Business object attribute properties" on page 52
- "Business object application-specific information" on page 54

You can use this information as a guide to modifying existing business objects or as suggestions for implementing new ones. For information on the utility that automates the creation of WebSphere Business Integration Server Express business object definition files from database tables, see Chapter 4, "Generating business object definitions using OracleAppsODA," on page 67.

The connector makes assumptions about the structure of its supported business objects, the relationships between parent and child business objects, the format of the application-specific information, and the database representation of the business object. Therefore, when you create or modify a business object that will be processed by the connector, your modifications must conform to the rules the connector is designed to follow. If they do not, the connector cannot process new or modified business objects correctly.

### Business object and attribute naming conventions

The name of a business object used by the connector can consist only of alphanumeric characters or the underscore character. Business object attribute names also can consist only of alphanumeric characters or the underscore character

### **Business object structure**

In most cases, the connector assumes that every individual business object is represented by one database table or view, and that each **simple attribute** (that is, an attribute that represents a single value, such as a String or Integer or Date) within the object is represented by a column in that table or view. Thus, attributes within the same individual business object cannot be stored in different database tables. However, the following situations are possible:

- The database table might have more columns than the corresponding individual business object has simple attributes (that is, some columns in the database are not represented in the business object). Include in your design only those columns needed for the business object processing.
- The individual business object might have more simple attributes than the corresponding database table has columns (that is, some attributes in the business object are not represented in the database). The attributes that do not have a representation in the database either have no application-specific information or are set with a default value or specify stored procedures.
- The individual business object can represent a view that spans multiple database tables. The connector can use such a business object when processing Create,

© Copyright IBM Corp. 2004

Retrieve, Update, and Delete events triggered in the application. However, when processing integration broker requests, the connector can use such a business object only for Retrieve requests.

• The individual business object can represent a wrapper object that is used as a container for unrelated business objects. The wrapper object is not represented by a database table or view. Wrapper objects may not be used as children of other objects.

**Note:** If a business object is based on a stored procedure, each simple attribute (other than the special SP attributes) may or may not have application-specific information. For more information, see "Stored procedures" on page 46.

WebSphere Business Integration Server Express business objects can be flat or hierarchical. All the attributes of a flat business object are simple and represent a single value.

A hierarchical business object has attributes that represent a child business object, an array of child business objects, or a combination of both. In turn, each child business object can contain a child business object or an array of business objects, and so on. A single-cardinality relationship occurs when an attribute in a parent business object represents a single child business object. In this case, the attribute is of the same type as the child business object.

A multiple-cardinality relationship occurs when an attribute in the parent business object represents an array of child business objects. In this case, the attribute is an array of the same type as the child business objects.

Note: The term hierarchical business object refers to a complete business object, including all the child business objects that it contains at any level. The term individual business object refers to a single business object, independent of any child business objects it might contain or that contain it. The term top-level business object refers to the individual business object at the top of the hierarchy that does not itself have a parent business object.

The connector supports the following relationships among business objects:

- "Single-cardinality relationships"
- "Single-cardinality relationships and data without ownership" on page 35
- "Multiple-cardinality relationships" on page 36
- "Single-cardinality relationships that store the relationship in the child" on page 37

In each type of cardinality, the relationship between the parent and child business objects is described by the application-specific information of the key attribute of the business object storing the relationship.

### Single-cardinality relationships

Typically, a business object that contains a single-cardinality child business object has at least two attributes that represent the relationship. The type of one attribute is the same as the child's type. The other attribute is a simple attribute that contains the child's primary key as a foreign key in the parent. The parent has as many foreign-key attributes as the child has primary-key attributes.

Because the foreign keys that establish the relationship are stored in the parent, each parent can contain only one single-cardinality child of a given type.

Figure 2 illustrates a typical single-cardinality relationship. In the example, fk1 is the simple attribute that contains the child's primary key, and child[1] is the attribute that represents the child business object.

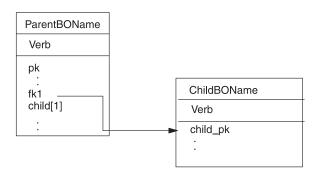


Figure 2. Typical single-cardinality relationship

### Single-cardinality relationships and data without ownership

Typically, each parent business object owns the data within the child business object that it contains. For example, if each Customer business object contains a single Address business object, when a new customer is created, a new row is inserted into both the customer and the address tables. The new address is unique to the new customer. Likewise, when deleting a customer from the customer table, the customer's address is also deleted from the address table.

However, there are situations where multiple hierarchical business objects contain the same data, which none of them owns. For example, assume that an Address business object has a StateProvince[1] attribute that represents the StateProvince lookup table with single cardinality. Because the lookup table is rarely updated and is maintained independently of the address data, creation or modification of address data does not affect the data in the lookup table. The connector either finds an existing state or province name or fails. It does not add or change values in the lookup table.

When multiple business objects contain the same single-cardinality child business object, the foreign-key attribute in each parent business object must specify the relationship as NO\_OWNERSHIP. When a business process sends the connector a hierarchical business object with a Create, Delete, or Update request, the connector ignores single-cardinality children contained without ownership. The connector performs only retrieves on these business objects. If the connector fails to retrieve such a single-cardinality business object, it returns an error and stops processing.

For information on how to specify the relationship without ownership, see "Attributes that represent a single-cardinality child business object" on page 62. For more information on specifying foreign key relationships, see "Specifying an Attribute's Foreign Key" on page 59.

#### Denormalized data and data without ownership

In addition to facilitating use of static lookup tables, containment without ownership provides another capability: synchronizing normalized and denormalized data.

**Synchronizing from normalized to denormalized data:** Specifying a relationship as NO\_OWNERSHIP allows you to create or change data when you synchronize from a normalized application to a denormalized one. For example, assume that your normalized source application stores data in two tables, A and B. Assume further that your denormalized destination application stores all the data in a single table such that each entity A redundantly stores B data.

In this example, to synchronize a change in table B data from your source application to your destination application, you must trigger a table A event whenever table B data changes. Moreover, because table B data is stored redundantly in table A, you must send a business object for each row in table A that contains the changed data from table B.

**Synchronizing from denormalized to normalized data:** When synchronizing data from a denormalized source application to a normalized destination application, the connector does not create, delete, or update data contained without ownership in the normalized application.

When synchronizing data to a normalized application, the connector ignores all single-cardinality children contained without ownership. In order to create, remove, or modify such child data, you must process the data manually.

### Multiple-cardinality relationships

Typically, a business object that contains an array of child business objects has only one attribute that represents the relationship. The type of the attribute is an array of the same type as the child business objects. In order for a parent to contain more than one child, the foreign keys that establish the relationship are stored in each child.

Therefore, each child has at least one simple attribute that contains the parent's primary key as a foreign key. The child has as many foreign-key attributes as the parent has primary key attributes.

Because the foreign keys that establish the relationship are stored in the child, each parent can have zero or more children.

Figure 3 illustrates a multiple-cardinality relationship. In the example, parentId is the simple attribute that contains the parent's primary key, and child[n] is the attribute that represents the array of child business objects.

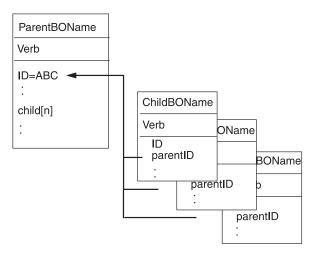


Figure 3. Multiple-cardinality business object relationship

# Single-cardinality relationships that store the relationship in the child

Some applications store a single child entity so that the relationship is stored in the child rather than in the parent. In other words, the child contains a foreign key whose value is identical to the value stored in the parent's primary key.

Figure 4 illustrates this special type of single-cardinality relationship.

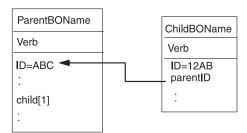


Figure 4. Single-cardinality business object with relationship stored in the child

Applications use this type of single-cardinality relationship when child data does not exist independently of its parent and can be accessed only through its parent. Such child data is never owned by more than one parent, and requires that the parent and its primary-key value exist before the child and its foreign-key value can be created.

To accommodate such applications, the connector also supports hierarchical business objects that contain a child with single cardinality but store the relationship in the child rather than in the parent.

To specify that a parent business object contains a single-cardinality child in this special way, when you specify the application-specific information of the attribute that contains the child, do not include the CONTAINMENT parameter. For more information, see "Attributes that represent a single-cardinality child business object" on page 62.

### Wrapper objects

The wrapper object is a top-level business object that does not correspond to any database table or view. The wrapper object is denoted by the top-level business object property of WRAPPER with a value of true. The wrapper object is a dummy parent that is used as a container for unrelated children. In processing the wrapper object, the connector ignores the top-level business object and processes only the children. The wrapper object may contain N cardinality or N-1 cardinality entities or both.

A N cardinality entity should have at least one unique attribute marked as a primary key and at least one attribute marked as a foreign key. This foreign key will then be added as a primary key in the wrapper object. The entity's foreign key will reference the wrapper object's primary key that was just added.

In the case of a N-1 cardinality entity, the primary key should be marked as both a primary key and a foreign key, referencing the primary key in the wrapper, which is the same as the primary key in the N-1 entity.

### **Business object verb processing**

This section describes the following aspects of processing a business object's verbs:

- "Verb determination," which explains how the connector determines the verb to use for each individual, source business object
- "Afterimages and deltas," which defines the terms and explains how the connector works with afterimages
- "Verb processing" on page 40, which explains the steps the connector takes when creating, retrieving, updating, or deleting a business object
- "Stored procedures" on page 46, which explains how the connector uses stored procedures
- "Transaction commit and rollback" on page 52, which briefly explains how the connector uses transaction blocks

#### Verb determination

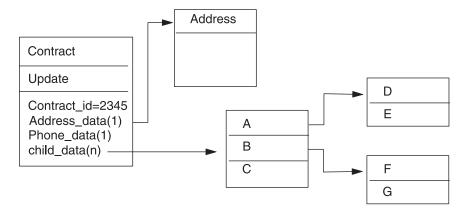
A top-level business object and each of its individual child business objects can contain their own verbs. Therefore, a business process can pass a business object that has different verbs for parent and child business objects to the connector. When this occurs, the connector uses the verb of the top-level parent business object to determine how to process the entire business object. For more information, see "Verb processing" on page 40.

### Afterimages and deltas

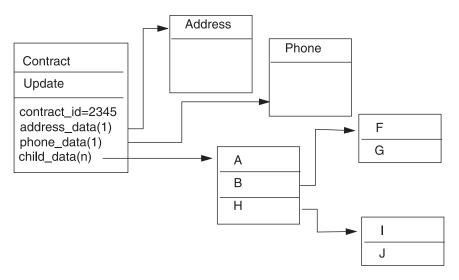
An afterimage is the state of a business object after all changes have been made to it. A delta is a business object used in an update operation that contains only key values and the data to be changed. Because the connector supports only afterimages, when it receives a business object for update from a business process, the connector assumes that the business object represents the desired state of the data after update.

Therefore, when a business process sends a business object with the Update verb to the connector, the connector changes the current representation of the business object in the database so that it exactly matches the source business object. To do this, the connector changes simple attribute values and adds or removes child business objects.

For example, assume the current state of Contract 2345 in the database is as follows:



Assume further that the business process passes the following business object to the connector:



To process the update, the connector applies the following changes to the database:

- Update the simple attributes in the top-level Contract and Address business objects
- Create the Phone business object
- Update the simple attributes in the child business objects A, B, F and G
- Delete the child business objects C, D and E
- · Create the child business objects H, I and J

Because the connector assumes that each business object it receives from a business process represents an afterimage, it is important to ensure that each business object sent to the connector for updating contains valid existing child business objects. Even if none of a child business object's simple attributes have changed, the child business object must be included in the source business object.

There is a way, however, that you can prevent the connector from deleting missing child business objects during an update operation. You can use the application-specific information for the attribute that represents the child or array of children to instruct the connector to keep child business objects that are not

included in the source business object. To do so, set KEEP\_RELATIONSHIP to true. For more information, see "Specifying an Attribute's Foreign Key" on page 59.

### Verb processing

This section outlines the steps the connector takes when creating, retrieving, updating, or deleting a business object that it receives from a business process. The connector processes hierarchical business objects recursively; that is, it performs the same steps for each child business object until it has processed all individual business objects.

**Note:** A top-level business object that is a wrapper supports the create, retrieve, update and delete verbs. The only difference in processing a wrapper object is that the wrapper object is not processed, only the objects that it contains are processed.

#### **Business object comparison**

At various points in the processing outlined below, the connector compares two business objects to see if they are the same. For example, during an update operation, the connector determines whether a particular business object exists in an array of business objects. To perform the check, the connector compares the business object to each business object within the array. For two business objects to be identical, the following two conditions must be satisfied:

- The type of the business objects being compared must be the same. For example, a Customer business object is never considered identical to a Contact business object even if all of their attributes are exactly the same.
- All corresponding key attributes in the two business objects must contain identical values. If a key attribute is set to CxIgnore in both business objects, the connector considers them identical. However, if a key attribute is set to CxIgnore in one business object but not in the other, the business objects are not identical.

#### **Create operations**

When creating a business object, the connector returns a status either of VALCHANGE if the operation was successful (regardless of whether the operation caused changes to the business object), or FAIL if the operation failed.

The connector performs the following steps when creating a hierarchical business object:

- 1. Recursively inserts each single-cardinality child business object contained with ownership into the database. In other words, the connector creates the child and all child business objects that the child and its children contain.
  - If the business object definition specifies that an attribute represents a child business object with single cardinality and that attribute is empty, the connector ignores the attribute. However, if the business object definition requires that attribute to represent a child and it does not, the connector returns an error and stops processing.
- 2. Processes each single-cardinality child business object contained without ownership as follows:
  - a. Recursively attempts to retrieve the child from the database using the key values passed in by the business process.
  - b. If the retrieve is unsuccessful, indicating that the child does not currently exist in the database, the connector returns an error and stops processing. If the retrieve is successful, the connector recursively updates the child business object.

**Note:** For this approach to work correctly when the child business object already exists in the application database, you must ensure that primary key attributes in child business objects are cross-referenced correctly on create operations. If the child business object does not already exist in the application database, set the primary key attributes to CxBlank.

- 3. Inserts the top-level business object in the database as follows:
  - a. Sets each of its foreign-key values to the primary-key values of the corresponding child business object represented with single cardinality. Because values in child business objects can be set by database sequences or counters or by the database itself during the creation of the child, this step ensures that the foreign-key values in the parent are correct before the connector inserts the parent in the database.
  - b. Generates a new unique ID value for each attribute that is set automatically by the database. The name of the database sequence or counter is stored in the attribute's application-specific information. If an attribute has an associated database sequence or counter, the value generated by the connector overwrites any value passed in by the business process. For more information on specifying a database sequence or counter, see "Application-specific information for simple attributes" on page 57.
  - c. Copies the value of an attribute to the value of another attribute as specified by the CA (CopyAttribute) parameter of the attribute's application-specific information. For more information on using the CA parameter, see "Application-specific information for simple attributes" on page 57.
  - d. Inserts the top-level business object into the database.

**Note:** A top-level business object that is a wrapper will not be inserted into the database.

- 4. Processes each of its single-cardinality child business objects that stores the parent/child relationship in the child, as follows:
  - a. Sets the foreign-key values in the child to reference the value in the corresponding primary-key attributes in the parent. Because the parent's primary-key values may have been generated during the creation of the parent, this ensures that the foreign-key values in each child are correct before the connector inserts the child into the database.
  - b. Inserts the child into the database.
- 5. Processes each of its multiple-cardinality child business objects, as follows:
  - a. Sets the foreign-key values in each child to reference the value in the corresponding primary-key attributes in the parent. Because the parent's primary-key values may have been generated during the creation of the parent, this ensures that the foreign-key values in each child are correct before the connector inserts the child into the database.
  - b. Inserts each of its multiple-cardinality child business objects into the database.

#### Retrieve operations

The connector performs the following steps when retrieving a hierarchical business object:

- 1. Removes all child business objects from the top-level business object that it received from the business process.
- 2. Retrieves the top-level business object from the database.
  - If the retrieval returns 1 row, the connector continues processing.

- If the retrieval returns no rows, indicating that the top-level business object does not exist in the database, the connector returns BO DOES NOT EXIST.
- If the retrieval returns more than one row, the connector returns FAIL.

Note: A business object can have attributes that do not correspond to any database column, such as placeholder attributes. During retrieval, the connector does not change such attributes in the top-level business object; they remain set to the values received from the business process. In child business objects, the connector sets such attributes to their default values during retrieval.

Note: A top-level business object that is a wrapper must contain any attribute values from the objects at the level immediately below the wrapper object, which would be necessary to retrieve the objects, including keys and placeholder attributes. The wrapper object must have all keys and placeholder attributes populated. Simple attributes in the wrapper object that will be used as foreign keys in the objects one level below the wrapper should be marked as keys in the wrapper object.

3. Recursively retrieves all multiple-cardinality child business objects.

Note: The connector does not enforce uniqueness when populating an array of business objects. It is the database's responsibility to ensure uniqueness. If the database returns duplicate child business objects, the connector returns duplicate children to the business process.

4. Recursively retrieves each of the single-cardinality children regardless of whether the child business object is contained with or without ownership.

Note: All single cardinality child business objects are processed based on occurrence in the business object and before the parent business object is processed. Child object ownership and non-ownership do not determine the processing sequence, but do determine the type of processing.

#### RetrieveByContent operations

A RetrieveByContent verb is applicable only for the top-level business object, because the connector performs a retrieval based on attributes only in the top-level business object.

If a top-level business object uses the RetrieveByContent verb, all of the attributes (including non-key attributes) that are not null are used as retrieval criteria.

If more than one row is returned, the connector uses the first row as the result row and returns MULTIPLE HITS.

Note: A RetrieveByContent verb is not applicable for a top-level business object that is a wrapper.

#### Update operations

When updating a business object, the connector returns a status either of VALCHANGE if the operation was successful (regardless of whether the operation caused changes to the business object), or FAIL if the operation failed. When working with an Oracle database, the connector locks data while retrieving it to ensure data integrity.

The connector performs the following steps when updating a hierarchical business object:

- 1. Uses the primary-key values of the source business object to retrieve the corresponding entity from the database. The retrieved business object is an accurate representation of the current state of the data in the database.
  - If the retrieval fails, indicating that the top-level business object does not
    exist in the database, the connector returns B0\_D0ES\_N0T\_EXIST and the
    update fails.

**Note:** A top-level business object that is a wrapper does not have to exist in the database. However, it must contain any attribute values from the objects at the level immediately below the wrapper object, which would be necessary to retrieve the objects including keys and placeholder attributes. The wrapper object must have all keys and placeholder attributes populated. Simple attributes in the wrapper object that will be used as foreign keys in the objects one level below the wrapper should be marked as keys in the wrapper object.

If the retrieval succeeds, the connector compares the retrieved business object
to the source business object to determine which child business objects
require changes in the database. The connector does not, however, compare
values in the source business object's simple attributes to those in the
retrieved business object. The connector updates the value of all non-key
simple attributes.

If all the simple attributes in the top-level business object represent keys, the connector cannot generate an update query for the top-level business object. In this case, the connector logs a warning and continues to step 2.

2. Recursively updates all single-cardinality children of the top-level business object.

If the business object definition requires that an attribute represent a child business object, the child must exist in both the source business object and the retrieved business object. If it does not, the update fails, and the connector returns an error.

The connector handles single-cardinality children contained with ownership in one of the following ways:

- If the child is present in both the source and the retrieved business objects, instead of updating the already existing child in the database, the connector deletes the existing child and creates the new child.
- If the child is present in the source business object but not in the retrieved business object, the connector recursively creates it in the database.
- If the child is present in the retrieved business object but not in the source business object, the connector recursively deletes it from the database. The type of delete, physical or logical, depends on the value of its ChildUpdatePhyDelete property.

For single-cardinality children contained without ownership, the connector attempts to retrieve every child from the database that is present in the source business object. If it successfully retrieves the child, the connector populates the child business object but does not update it, as single cardinality children contained without ownership are never modified by the connector.

3. For single-cardinality child business objects that store the relationship in the parent, sets each foreign-key value in the parent to the value of the primary key in the corresponding single-cardinality child business object. This step is necessary because single-cardinality children may have been added to the database during previous steps, resulting in the generation of new unique IDs.

- 4. Updates all simple attributes of the retrieved business object except those whose corresponding attribute in the source business object contain the value CxIgnore.
  - Because the business object being updated must be unique, the connector verifies that only one row is processed as a result. It returns an error if more than one row is returned.
- 5. Sets all foreign-key values in each child that stores the parent/child relationship in the child (both multiple-cardinality and single-cardinality) to the primary-key value of its corresponding parent business object. (These values have typically been cross-referenced during data mapping.) However, this step is important to ensure that the foreign-key values of new children that store the relationship in the child are correct before the connector updates those children.
- 6. Processes each multiple-cardinality child of the retrieved business object in one of the following ways:
  - If the child exists in both the source and the retrieved business objects' arrays, the connector recursively updates it in the database.
  - If the child exists in the source array but not in the retrieved business object's array, the connector recursively creates it in the database.
  - If the child exists in the retrieved business object's array but not in the source array, the connector recursively deletes it from the database unless the application-specific information for the attribute that represents the child in the parent has KEEP RELATIONSHIP set to true. In this case, the connector does not delete the child from the database. For more information, see "Specifying an Attribute's Foreign Key" on page 59. The type of delete, physical or logical, depends on the value of its ChildUpdatePhyDelete property.

Note: The business process must ensure that business objects contained with multiple cardinality in the source business object are unique (that is, that an array does not contain two or more copies of the same business object). If the connector receives duplicates of a business object in a source array, it processes the business object twice, with possibly unpredictable results.

#### **DeltaUpdate operations**

DeltaUpdate verb processing is different from update verb processing as follows:

- 1. On a DeltaUpdate no retrieve is done before updating, as is done in update verb processing.
- 2. No comparisons are made between the incoming business object and the business object in the database.
- 3. All children will be processed based on the verb set in each child object. If a child doesn't have a verb set in it, the connector will return an error.

When delta updating a business object, the connector returns a status of either VALCHANGE if the operation was successful (regardless of whether the operation caused changes to the business object) or FAIL if the operation failed.

The connector performs the following steps when delta updating a hierarchical business object:

- 1. Recursively processes all single-cardinality children of the parent object. If a child is marked as IsRequired in the business object specification, it must be present in the inbound object. If not, the delta update will fail and the connector will return an error.
- 2. Sets all foreign key values in the parent that reference attributes in single-cardinality children to their corresponding child values. This is necessary

- because single-cardinality children may have been added to the database during the previous steps, resulting in the generation of new sequence values.
- 3. Updates the current object being processed via an SQL UPDATE statement or a stored procedure. All simple attributes of the individual business object are updated, except those attributes set to IsIgnore in the inbound business object. The connector does not compare the inbound object to the current object on an attribute level to determine which attributes need to be added to the update statement; they are all updated. Since the object being updated should be unique, the connector checks to make sure that only one row is processed as a result. An error is returned if more than one row is processed.
- 4. Sets all foreign key values in all cardinality N children of the current object that reference parent attributes to the corresponding parent values. Usually these values will already be cross-referenced during data mapping; however, this may not be the case for new children in cardinality N containers. This ensures that the foreign key values in all cardinality N children are correct before those children are updated.
- 5. Updates all cardinality N containers of the current object.

When the child objects are processed, each child's verb is taken and the appropriate operation is done. The allowed verbs on a child in DeltaUpdate are Create, Delete and DeltaUpdate.

- If a Create verb is found in the child, the child gets created in the database if it is an ownership child. Non-ownership children are retrieved to validate their existence in the database.
- If a Delete verb is found in the child, that child gets deleted.
- If a DeltaUpdate verb is found in the child, the child gets updated in the database.

#### **Delete operations**

When deleting a business object, the connector returns a status of SUCCESS if the operation was successful or FAIL if the operation failed. The parent business object is first retrieved and then the adapter recursively deletes all single-cardinality children that have an ownership relationship to the parent, then the parent business object itself, and finally all cardinality N children. Single-cardinality no-ownership children are never deleted. If the business object does not exist, the connector returns a FAIL.

The connector supports logical and physical deletes, depending on the Status Column Name (SCN) value in the object's application-specific information. If the SCN value is defined, the connector performs a logical delete. If the SCN value is not defined, the connector performs a physical delete.

**Physical deletes:** The connector performs the following steps when physically deleting a hierarchical business object:

- 1. Recursively deletes all single-cardinality child business objects contained with ownership.
- 2. Deletes the top-level business object.
- 3. Recursively deletes all multiple-cardinality child business objects.

**Note:** A top-level business object that is a wrapper does not have a corresponding database table, hence it will not be deleted from the database. Any simple attribute values for a wrapper will be ignored.

**Logical deletes:** When logically deleting a business object, the connector performs the following steps:

- 1. Issues an UPDATE that sets the business object's status attribute to the value specified by the business object's application-specific information. The connector ensures that only one database row is updated as a result, and it returns an error if this is not the case.
- 2. Recursively logically deletes all single-cardinality children contained with ownership and all multiple-cardinality children. The connector does not delete single-cardinality children contained without ownership.

#### **SQL** statements

The connector can use simple SQL statements for select, update, retrieve or delete operations. The column names for SQL statements are derived from an attribute's AppSpecificInfo property. Each query spans one table only, unless posted to a view.

### Stored procedures

A stored procedure is a group of SQL statements that form a logical unit and perform a particular task. A stored procedure encapsulates a set of operations or queries for the connector to execute on an object in a database server.

The connector calls stored procedures in the following circumstances:

- Before processing a business object, to perform preparatory operational processes
- · After processing a business object, to perform post-operational processes
- To perform a set of operations on a business object, instead of using a simple INSERT, RETRIEVE, UPDATE, or DELETE statement

When it processes a hierarchical business object, the connector can use a stored procedure to process the top-level business object or any of its child business objects. However, each business object or array of business objects must have its own stored procedure.

#### Specifying a stored procedure

This section describes the steps you must perform to cause the connector to use a stored procedure for a business object. It contains the following sections:

- "Adding attributes to the business object"
- "Syntax of a stored procedure" on page 47
- "Examples of stored procedures" on page 48
- "Specifying the stored procedure" on page 48

Adding attributes to the business object: You must add a special kind of attribute to the business object for each type of stored procedure that the connector processes. These attributes represent only the stored procedure's type and the application-specific information that defines it. These attributes do not use the application-specific information parameters available for a standard simple attribute.

Name the attribute according to the type of stored procedure to be used. For example, to cause the connector to use AfterUpdate and BeforeRetrieve stored procedures, add the AfterUpdateSP and BeforeRetrieveSP attributes.

The connector recognizes the following business object attribute names:

BeforeCreateSP AfterCreateSP CreateSP BeforeUpdateSP AfterUpdateSP UpdateSP BeforeDeleteSP AfterDeleteSP DeleteSP BeforeRetrieveSP AfterRetrieveSP RetrieveSP BeforeRetrieveByContentSP AfterRetrieveByContentSP RetrieveByContentSP BeforeRetrieveUpdateSP AfterRetrieveUpdateSP RetrieveUpdateSP

**Note:** Create an attribute only for those stored procedures that you want the connector to execute. Use the application-specific information or mapping to specify values for these attributes before the business object is sent to the connector. The connector must be restarted to recognize changes to these values for subsequent calls on a business object.

**Syntax of a stored procedure:** The syntax for specifying a stored procedure is:

```
SPN=StoredProcedureName; RS=true | false[; IP=Attribute_Name1
[:Attribute_Name2[:...]]][; OP=Attribute_Name1 | RS[:Attribute_Name2 | RS[:...]]]
[; IO=Attribute_Name1[:Attribute_Name2[:...]]]
```

#### where:

StoredProcedureName

The name of the stored procedure.

RS

Is true if the stored procedure returns a result set or false if it does not. By default, false. If the value is true, the ColumnName property in an attribute's application-specific information points to the appropriate column in the result set. If RS is part of the output parameter list, then that particular parameter returns a result set. Only one result set OUTparameter is supported. If there are more than one result sets returned as OUTparameters, only the first result set is returned and all others are ignored. Currently, this feature is supported for Oracle 8i and above, stored procedures that use the Oracle JDBC Driver. For the stored procedure in the database, the corresponding parameter should return a REFCURSORtype.

ΙP

Input Parameters: The list of business object attributes whose values the connector should use as input values when executing the stored procedure.

OP

Output Parameters: The list of business object attributes to which the connector should return values after executing the stored procedure. See RS for a description of the result set.

IO

InputOutput Parameters: The list of business object

attributes whose values the connector should use as input values and to which the connector should return values after executing the stored procedure.

Note: The order of StoredProcedureName, RS, and parameters is important; the order of parameters among themselves is not important. In other words, it makes no difference to the connector if the stored procedure groups all parameters of each type or intersperses the types of parameters.

When multiple parameters of the same type are grouped together, separate the values with a colon delimiter; you need not repeat the parameter's name for each value. Separate parameters of different types with a semicolon delimiter. When specifying parameter values, do not put a blank space on either side of the equal sign (=).

**Examples of stored procedures:** The following examples use stored procedures named CustomerInsert and VendorInsert that get values from two input attributes, and return values to four output attributes. The examples illustrate different structures for stored procedures.

- Parameters of the same type are grouped together (IP, IP, OP, OP, OP, IO): SPN=CustomerInsert;RS=false;IP=LastName:FirstName;OP=CustomerName: CustomerID: ErrorStatus:ErrorMessage;IO=VendorID
- Parameters of the same type are interspersed (IP, OP, OP, OP, IP, IO, OP): SPN=VendorInsert; RS=false; IP=LastName; OP=CustomerName: CustomerID: ErrorStatus; IP=FirstName;IO=VendorID;OP=ErrorMessage

The connector supports only the simple data types supported by the JDBC driver.

**Specifying the stored procedure:** There are two ways to specify the stored procedure name and its parameter values:

Attribute's AppSpecificInfo property

If the length of the text that specifies the stored procedure is less than or equal to 4 KiloBytes, you can specify the value in the attribute's AppSpecificInfo property. You can use this property to specify the stored procedure regardless of whether the connector has polled for the business object (that is, the business object represents an application event) or has received the business object as an integration broker request.

The following example illustrates specification of the stored procedure in application-specific information. In this case, the value specified for the MaxLength property is not important to the stored procedure.

```
[Attribute]
Name = BeforeCreateSP
Type = String
MaxLength = 15
IsKey = false
IsRequired = false
AppSpecificInfo =SPN=ContactInsert;IP=LastName:FirstName;OP=CustomerName:
CustomerID: ErrorStatus: ErrorMessage
[End]
```

Attribute's value

If the length of the text that specifies the stored procedure is more than 4 KiloBytes, you must use mapping to specify the stored procedure. You can use mapping to specify the stored procedure only if the business object represents an integration broker request. In other words, you cannot use an attribute's value to specify a stored procedure when the connector is polling for events.

If the text of the stored procedure is longer than 4 KiloBytes and you use mapping to specify it, remember to expand the value of the MaxLength property to accommodate the full text.

Note: If a stored procedure that handles a create, update, or delete operation is executed on a hierarchical business object containing an array of child business objects, the connector processes each child business object individually. For example, if the connector executes a BeforeCreate stored procedure, it does not process the array as a unit but processes each member in the array. When it processes a BeforeRetrieve stored procedure, the connector operates on a single business object. When it processes an AfterRetrieve stored procedure, the connector operates on all business objects returned by the retrieval.

## Processing business objects using stored procedures or simple SQL statements

The following sections explain how the connector processes the stored procedures:

- "Business object create operations"
- "Business object update operations" on page 50
- "Business object delete operations" on page 50
- "Business object retrieve operations" on page 50
- "Business object RetrieveByContent operations" on page 51
- "Business object Retrieve-for-Update operations" on page 52

**Business object create operations:** A Create stored procedure usually returns values that the connector uses to populate the simple attributes in the top-level business object. The connector performs the following steps when processing the Create stored procedures (BeforeCreate, Create, AfterCreate):

- 1. Checks whether the business object contains a BeforeCreateSP attribute. If it does, calls the BeforeCreate stored procedure.
- 2. If the stored procedure returns values through output parameters, uses the values to set the value of simple attributes in the business object.
- 3. Creates the single-cardinality child business objects.
- 4. Sets each of the top-level business object's foreign key values to the primary-key value of each single-cardinality child business object.
- 5. Checks whether the business object contains a CreateSP attribute. If it does, calls the Create stored procedure to create the top-level business object. If it does not, builds and executes an INSERT statement to create the top-level business object.
- 6. If the Create stored procedure returns values through output parameters, uses the values to set the value of simple attributes in the business object.
- 7. Sets the foreign-key value in each multiple-cardinality child to the value of its parent's primary-key attribute.
- 8. Creates the multiple-cardinality child business objects.
- 9. Checks whether the business object contains an AfterCreateSP attribute. If it does, calls the AfterCreate stored procedure.
- 10. If the stored procedure returns values through output parameters, uses the values to set the values of simple attributes in the business object.

The connector can use values returned in step 10 to change the values of a business object that it created in steps 3 or 5.

**Business object update operations:** An Update stored procedure usually returns values that the connector uses to populate the simple attributes in the top-level business object. The connector performs the following steps when processing the Update stored procedures (BeforeUpdate, Update, AfterUpdate):

- 1. Checks whether the business object contains a BeforeUpdateSP attribute. If it does, calls the BeforeUpdate stored procedure.
- 2. If the BeforeUpdate stored procedure returns values through output parameters, uses the values to set the value of simple attributes in the business object.
- 3. Updates the single-cardinality child business objects.
- 4. Sets each of the top-level business object's foreign-key values to the primary-key value of each child business object contained with single cardinality.
- Checks whether the business object contains an UpdateSP attribute. If it does, calls the Update stored procedure to update the top-level business object. If it does not, builds and executes an UPDATE statement to update the top-level business object.
- 6. If the Update stored procedure returns values through output parameters, uses the values to set the value of simple attributes in the business object.
- 7. Sets foreign-key values in the multiple-cardinality children to reference the value in the corresponding primary-key attributes in the parent.
- 8. Updates the multiple-cardinality child business objects.
- 9. Checks whether the business object contains an AfterUpdateSP attribute. If it does, calls the AfterUpdate stored procedure.
- 10. If the stored procedure returns values through output parameters, uses the values to set the value of simple attributes in the business object.

**Business object delete operations:** A Delete stored procedure does not return values to the connector. The connector performs the following steps when processing the Delete stored procedures (BeforeDelete, Delete, AfterDelete):

- 1. Checks whether the business object contains a BeforeDeleteSP attribute. If it does, calls the BeforeDelete stored procedure.
- 2. Deletes the single-cardinality child business objects.
- 3. Deletes the multiple-cardinality child business objects.
- 4. Checks whether the business object contains a DeleteSP attribute. If it does, calls the Delete stored procedure to delete the top-level business object. If it does not, builds and executes a DELETE statement.
- 5. Checks whether the business object contains an AfterDeleteSP attribute. If it does, calls the AfterDelete stored procedure.

**Business object retrieve operations:** For simple RETRIEVE operations, stored procedures can be used for top-level business object, single cardinality children, as well as multiple cardinality children. The order of the procedures is as follows:

- BeforeRetrieve
- Retrieve
- AfterRetrieve

The connector creates a temporary object to retrieve a single cardinality child business object or a multiple cardinality child business object. The connector applies the BeforeRetrieve stored procedure to the temporary business object. The AfterRetrieve stored procedure is applied to each of the child objects retrieved for the container.

The connector executes the AfterRetrieve stored procedure after it executes a Retrieve query generated dynamically from the business object meta-data or stored procedure on the business object.

According to the JDBC specification there are three types of StoredProcedure calls as follows:

- {call <spName>(?,?,?)}
- {call <spName>}
- {?= call <spName>(?,?,?)}

The connector supports the first two types. It will process the ResultSet that is returned from StoredProcedure.

In the stored procedure syntax, if RS=true, the result set from the stored procedure is processed. If RS=false, the result set is not processed. By default the value of RS is false. After the result set values are processed, the stored procedure output variables are processed. If RS=true, multiple cardinality children cannot specify the output variables in the related stored procedure.

**Note:** Result set processing is supported only for Retrieve verb operations and for RetrieveSP only.

#### Processing result set returned from retrieve stored procedure (RetrieveSP):

ResultSetMetaData is obtained for the result set returned from the stored procedure. Values of all the columns in the result set are obtained and set on the corresponding attribute of the business object. The ColumnName property of an attribute's application-specific information should contain the ResultSet column name to match the attribute to the column.

For single cardinality objects, the corresponding result set should consist of only one row. If multiple rows are returned in the result set, an error is reported.

For multiple cardinality children, multiple rows can be returned through the result set. For each row returned, a new object is created and added to the container. The container is then added to the parent object at the required attribute index.

**Business object RetrieveByContent operations:** For simple RetrieveByContent operations, stored procedures can be used only for the top-level business object and its single-cardinality children; that is, they cannot be used to return a result set or multiple rows. The order of the procedures is as follows:

- BeforeRetrieveByContent
- RetrieveByContent
- AfterRetrieveByContent

The connector creates a temporary object to retrieve a single cardinality child business object or a multiple cardinality child business object. For multiple cardinality business objects, the connector applies the BeforeRetrieveByContent stored procedure to the temporary business object. The AfterRetrieveByContent stored procedure is applied to each of the child objects retrieved for the container.

The connector executes the AfterRetrieveByContent stored procedure after it executes a RetrieveByContent query generated dynamically from the business object meta-data or stored procedure on the business object. In this case, even though the retrieval of a hierarchical business object also retrieves its child

business objects, the connector executes the AfterRetrieveByContent stored procedure on every business object present in the array.

Business object Retrieve-for-Update operations: The following stored procedures are called on the top-level business object and retrieve all child business objects in the same way as the simple Retrieve.

The order of the procedures is as follows:

- BeforeRetrieveUpdate
- RetrieveUpdate
- AfterRetrieveUpdate

These stored procedures perform the same operations as BeforeRetrieve and AfterRetrieve. They have distinguishing names so that you can create separate attributes to cause the connector to perform both BeforeRetrieve and BeforeRetrieveUpdate operations, as well as AfterRetrieve and AfterRetrieveUpdate operations.

The connector creates a temporary object to retrieve a single cardinality child business object or a multiple cardinality child business object. For multiple cardinality business objects, the connector applies the BeforeRetrieveUpdate stored procedure to the temporary business object. The AfterRetrieveUpdate stored procedure is applied to each of the child objects retrieved for the container.

The connector executes the AfterRetrieveUpdate stored procedure after it executes a RETRIEVE query generated dynamically from the business object meta-data or stored procedure on the business object. In this case, even though the retrieval of a hierarchical business object also retrieves its child business objects, the connector executes the AfterRetrieveUpdate stored procedure on every business object present in the array.

#### Transaction commit and rollback

Whenever the connector receives a business object for processing, it begins a transaction block. All SQL statements that the connector executes while processing that business object are encapsulated within the transaction block. When the connector finishes processing the business object, it commits the transaction block if the processing was successful, or rolls back the transaction if it encountered an error

### **Business object attribute properties**

Business object architecture defines various properties that apply to attributes. This section describes how the connector interprets several of these properties and describes how to set them when modifying a business object.

### Name property

Each business object attribute must have a unique name.

### Type property

Each business object attribute must have a type, such as Integer, String, or the type of a child business object. When the connector encounters an attribute of type Date, Long Text, or String, the connector wraps the value in quotation marks and handles the value as character data.

### Cardinality property

Each business object attribute that represents a child or array of child business objects has the value of 1 or n, respectively, in this attribute. All attributes that represent child business objects also have a ContainedObjectVersion property (which specifies the child's version number) and a Relationship property (which specifies the value Containment).

### Max length property

If the attribute is of type String, this property specifies the maximum length allowed for the attribute's value.

### **Key property**

At least one simple attribute in each business object must be specified as the key. To define an attribute as a key, set this property to Yes. If the business object attribute is of type String, it is recommended that the data type in the database is of type Varchar instead of char.

**Note:** The connector does not support specifying an attribute that represents a child business object or an array of child business objects as a key attribute.

If the key property is set to true for a simple attribute, the connector adds that attribute to the WHERE clause of SELECT, UPDATE, RETRIEVE, and DELETE SQL statements that it generates while processing the business object.

If the key property is set to true for an attribute in a child that stores the parent/child relationship in the child (both multiple-cardinality and single-cardinality), the connector uses the parent's primary keys in the WHERE clause of the SELECT statement, and it does not use the Key property. For information on specifying the name of business object attributes whose values are used to set the child's foreign-key attributes, see "Application-specific information at the attribute level" on page 56.

### Foreign key property

The connector uses this property to determine whether an attribute is a foreign key.

### Required property

The Required property specifies whether an attribute must contain a value.

If this property is specified for an attribute that represents a single-cardinality child business object, the connector requires the parent business object to contain a child business object for this attribute.

When the connector receives a business object with a Create request, the connector causes the Create operation to fail if both of the following conditions are true:

- The business object does not have a valid value or a default value for a required attribute.
- application-specific information does not specify that the connector generate the unique ID.

When the connector receives a business object with a Retrieve request and the business object does not have a valid value or a default value for a required attribute, the connector causes the retrieval operation to fail.

The connector does not use this property for attributes that contain an array of child business objects.

**Note:** If the key attribute uses a sequence or counter or is populated by the database, it should not be marked as Required.

### **AppSpecificInfo**

For information on this property, see "Application-specific information at the attribute level" on page 56.

### **Default value property**

This property specifies a default value that the connector uses to populate a simple attribute if it is not populated with a value from the database table. The connector does not evaluate this property for attributes that represent a child business object or an array of child business objects.

The connector evaluates this property only if the UseDefaults configuration property is set to true. For more information, see Table 7.

### Special attribute value

Simple attributes in business object can have the special value, CxIgnore. When it receives a business object from a business process, the connector ignores all attributes with a value of CxIgnore. It is as if those attributes were invisible to the connector.

When the connector retrieves data from the database and the SELECT statement returns a null value for an attribute, the connector sets the value of that attribute to CxIgnore by default. If a value has been specified for the UNVL parameter of the attribute's application-specific information, the connector uses that value to represent the null.

Because the connector requires every business object to have at least one primary-key attribute, ensure that business objects passed to the connector have at least one primary key that is not set to CxIgnore. The only exception to this requirement is a business object whose primary key is to be generated by the connector using a counter or sequence, or is generated by the database.

When the connector inserts data into the database and a business object attribute has no value specified, it uses the value specified by the attribute's UseNullValue property.

### Business object application-specific information

Application-specific information in business object definitions provides the connector with application-dependent instructions on how to process business objects. The connector parses the application-specific information from the attributes or verb of a business object or from the business object itself to generate queries for create, update, retrieve, and delete operations.

The connector stores some of the business object's application-specific information in cache and uses this information to build queries for all the verbs.

If you extend or modify an application-specific business object, you must make sure that the application-specific information in the business object definition matches the syntax that the connector expects.

This section provides information on the object-level, attribute, and verb application-specific information format for business objects supported by the connector.

Table 11 provides an overview of the functionality available in business object application-specific information.

Table 11. Overview of application-specific information in supported business objects

Scope of application-specific information	Functionality
Entire business object	Specifies:
	The name of the corresponding database table.
	• Defines the column whose value the connector uses in the WHERE clause to perform a logical (or soft) delete.
	• That the top-level business object is a wrapper.
Simple attributes	Specifies:
	• The database column name for an attribute.
	<ul> <li>The foreign key relationship between an attribute in the current business object and a parent or child business object.</li> </ul>
	• Automatic generation of unique identifier values.
	<ul> <li>The name of another attribute within the same business object whose value the connector must use to set the value of the current attribute.</li> </ul>
	• Whether to use the current attribute when sorting a retrieval.
	• The value to use when the value of the current attribute is null.
	String substitution behavior.
	• Whether to use the LIKE operator or = operator when comparing strings.
	• The value to use as the wildcard position when the LIKE operator is used.
Attributes that contain a child or an array of child business objects	Specifies whether a single-cardinality child is owned by the parent.
	Specifies whether the connector deletes child data during an update operation if the data is not represented in the source business object.
Business object verb	Used only for the Retrieve verb, this text specifies the attributes to be included in the WHERE clause for a retrieval. You can also specify operators and attribute values.

The following sections discuss this functionality in more detail.

### Application-specific information at the business-object level

Application-specific information at the business-object level allows you to:

- Specify the name of the corresponding database table.
- Provide the information necessary to perform a physical or logical delete.

• Specify that the top-level business object is a wrapper object.

At the business-object level, application-specific information format consists of parameters separated by colon (:) or semicolon (;) delimiters:

TN=TableName; SCN=StatusColumnName:StatusValue

where TableName identifies the database table, StatusColumnName is the name of the database column used to perform logical deletes, and StatusValue is the value that signifies that a business object is inactive or deleted.

For example, assume that a Customer business object has the following value specified for its business object application-specific information: TN=CUSTOMER; SCN=CUSTSTATUS:DELETED

Assume also that the connector receives a request to delete the customer. Such a value causes the connector to issue the following SQL statement:

UPDATE CUSTOMER SET CUSTSTATUS = 'DELETED' WHERE CUSTOMER ID = 2345

If the SCN parameter is not included or no value is specified for it, the connector physically deletes the business object from the database. In other words, if the business object with the Delete verb includes the SCN parameter in its application-specific information, the connector performs a logical delete. If the business object with the Delete verb does not include the SCN parameter in its application-specific information, the connector performs a physical delete.

Both update and delete operations may use the value of the SCN property:

- When performing an update, the connector uses the value of its ChildUpdatePhyDelete property to determine whether to physically or logically delete missing child data. If logically deleting the child data, it uses the value of its SCN parameter to obtain the name of the status column and the text of the status value. For more information, see "Update operations" on page 42.
- When performing a delete, the connector uses the value of its SCN parameter to determine whether to physically or logically delete the entire business object. If the SCN parameter contains a value, the connector performs a logical delete. If the SCN parameter does not contain a value, the connector performs a physical delete. For more information, see "Delete operations" on page 45.

At the business-object level, application-specific information may be used to specify a wrapper: WRAPPER=true | false

If the wrapper parameter is set to true, the top-level business object is a wrapper object. The wrapper object is not represented by a database table or view. A wrapper is used as a container for unrelated business objects. The connector ignores the top-level object and processes only the children. The wrapper object may contain N cardinality or N-1 cardinality entities or both.

### Application-specific information at the attribute level

The application-specific information for attributes differs depending on whether the attribute is a simple attribute or an attribute that represents a child or an array of child business objects. The application-specific information for an attribute that represents a child also differs depending on whether the parent/child relationship is stored in the child or in the parent. For information on application-specific

information for attributes that represent a child or array of child business objects, see "Specifying an Attribute's Foreign Key" on page 59.

#### Application-specific information for simple attributes

For simple attributes, application-specific information format consists of eleven name-value parameters, each of which includes the parameter name and its value. Each parameter set is separated from the next by a colon (:) delimiter.

The format of attribute application-specific information is shown below. Square brackets ([]) surround an optional parameter. A vertical bar (|) separates the members of a set of options. Reserve the colon as a delimiter.

```
CN=col_name:[FK=[fk_object_name.]fk_attribute_name]:
[UID=[AUTO|uid_name|schema_name.uid_name
[=UseIfMissing]][CW.uidcolumnname [=UseIfMissing]]]:
[PH=true|false]:[CA=set_attr_name | ..set_attr_name]:[OB=[ASC|DESC]]:[UNVL=value]:
[ESC =true|false]:[FIXEDCHAR=true|false]:
[BYTEARRAY=true|false]:[USE_LIKE=true|false:
[WILDCARD_POSITION=non-negative number|NONE|BEGIN|END|BOTH]]:
[CLOB]=true
```

The only required parameter for a simple attribute that you want the connector to process is the column name. For example, to specify only the column name, use the following format:

CN=customer\_id

Table 12 describes each name-value parameter.

Table 12. Name-value parameters in attribute application-specific information

Parameter	Description
<pre>CN=col_name FK=[fk_object_name.] fk_attribute_name</pre>	The name of the database column for this attribute.  The value of this property depends on whether the parent/child relationship is stored in the parent business object or the child
	If an attribute is not a foreign key, do not include this parameter in the application-specific information.
	For more information, see "Specifying an Attribute's Foreign Key" on page 59.
UID=uid_name  schema_name.uid_name [=UseIfMissing] UID=CW.uidcolumnname	The connector uses this parameter to generate the unique ID for the business object.
[=UseIfMissing]	If an attribute does not require generation of a unique ID, do not include this parameter in the application-specific information.
	See the "PreserveUIDSeq" on page 23 property description for details on preserving the unique ID during business object processing.
	For more information, see "Generating a business object's unique identifier" on page 62.
PH=true false	If PH=true, then the corresponding simple attribute is a placeholder attribute. A simple attribute is also a placeholder if its ASI is blank or null.

Table 12. Name-value parameters in attribute application-specific information (continued)

Parameter	Description
CA=set_attr_name  set_attr_name	If set_attr_name is set to the name of another attribute within the current individual business object, the connector uses the value of the specified attribute to set the value of this attribute before it adds the business object to the database during a Create operation. The value of set_attr_name cannot reference an attribute in a child business object, but it can reference an attribute in the parent business object if there if set_attr_nameis preceded by the two periods.
OB=[ASC DESC]	If you do not include this parameter in the application-specific information, the connector uses the value of the current attribute without copying the attribute's value (CA) from another attribute.  If a value is specified for this parameter and the attribute is in a child business object, the connector uses the value of the attribute in the ORDER BY clause of retrieval queries.
	<ul> <li>The connector can retrieve child business objects in ascending order or descending order.</li> <li>Use ASC to specify retrieval in ascending order.</li> <li>Use DESC to specify retrieval in descending order.</li> </ul>
UNVL=value	If you do not include this parameter in the application-specific information, the connector does not use this attribute when specifying retrieval order.  Specifies the value the connector uses to represent a null when it retrieves a business object with null-valued attributes.
ESC=[true false]	If you do not include this parameter in the application-specific information, the connector inserts a CxIgnore for the attribute's value. Determines whether the connector replaces all instances of each character identified in the ReplaceAllStr property with the substitution strings also specified in the ReplaceStrList property. If this parameter does not contain a value, the connector uses the value of the ReplaceStrList property to make this determination.  Note: The ESC parameter and the ReplaceAllStr and ReplaceStrList
	properties provide support for database escape character functionality (for example, escaping single quotes). Because the same functionality is also available from the Prepared Statements provided by the JDBC driver, these properties will be deprecated in future releases of the connector. The connector currently supports the use of the JDBC Prepared Statements.
FIXEDCHAR=true false	Specifies whether the attribute is of fixed length when the columns in the table are of type CHAR, not VARCHAR. For example, if a particular attribute is linked to a column that is of type CHAR, the connector expects FIXEDCHAR in length; for the application specific information of that attribute specify FIXEDCHAR=true. Ensure that the MaxLength property of the attribute is of the CHAR length, which is specified in the database. By default, FIXEDCHAR=false.
BYTEARRAY=true false	If BYTEARRAY=true, the connector will read and write binary data to the database and will send that data as a string to InterChange Server Express. BYTEARRAY=false is the default. For more information, see "Working with binary data" on page 63.
USE_LIKE=true false	Specifies whether the connector compares strings using the = operator or the LIKE operator. If USE_LIKE is set to true, wildcard queries can be performed by setting WILDCARD_POSITION. If USE_LIKE is set to false, the =operator will be used.

Table 12. Name-value parameters in attribute application-specific information (continued)

Parameter	Description
WILDCARD_POSITION=non-negative number NONE BEGIN END BOTH	If USE_LIKE is true, the WILDCARD_POSITION is used to specify the position that is the wildcard. This value can be any non-negative number, NONE, BEGIN, END, or BOTH. For example, using BEGIN will place the wildcard character in the first position of the string (%string). Using END will place the wildcard character in the last position of the string (string%). Using BOTH will place wildcard characters in both the first and last position in the string (%string%).
CLOB=true	Only applicable for String Attribute Type. Specifies that the database column that corresponds to this attribute is a CLOBdatatype.  Note: A CLOB datatype is defined as follows:.
	<ul> <li>The CLOB attribute has a String Type whose length is used to define the length of the CLOB</li> </ul>
	<ul> <li>The CLOB attribute has ASI=CN=xyz; CLOB=true</li> </ul>
	<ul> <li>Any other attribute type with reference to CLOB in the ASI would result in an error</li> </ul>
	CLOB=false would result in an error
	A regular String Type would be the same and with no reference to CLOB in the ASI. CLOB datatypes of 4k and larger can be inserted or updated. But they can be used only with Oracle and require the latest thin driver with CLOB support. Using any other driver may cause errors.

**Note:** If none of the application-specific information in any of a business object's attributes cause the connector to build or execute a query, the connector logs a warning and continues operating. It does not throw an exception or return a failure.

**Specifying an Attribute's Foreign Key:** The value of this property depends on whether the parent/child relationship is stored in the parent business object or the child:

- Stored in the parent—set the value to include both the type of the child business object and the name of the attribute in the child to be used as the foreign key.
- In the child—set the value to include only the name of the attribute in the parent to be used as the foreign key.

If the value of  $fk_object_name$  does not match the type of the child business object, and the value of  $fk_attribute_name$  does not match the name of the attribute in the parent or child (as applicable), the connector cannot process this attribute as a foreign key. The case of the business object's name and the attribute's name is significant.

For example, assume that the Customer business object contains the Addr[1] attribute, which represents the Address child business object, and the AID attribute, which stores the primary key of the child business object as a foreign key. In this case, the application-specific information of the parent's foreign key attribute must contain the type of the child business object (Address) as well as the name of its primary key attribute (ID). In this example, the application-specific information of the AID attribute would include FK=Address.ID.

**Naming a foreign key attribute:** Multiple parent business objects can contain the same child business object, regardless of whether the child is stored with single cardinality or multiple cardinality, and regardless of whether the parent/child

relationship is stored on the parent or on the child. However, all parent business objects that store the parent/child relationship must use identically named attributes to contain the child's primary key. Moreover, all child business objects that store the parent/child relationship must use identically named attributes to contain the parent's primary key. Figure 5 illustrates these relationships.

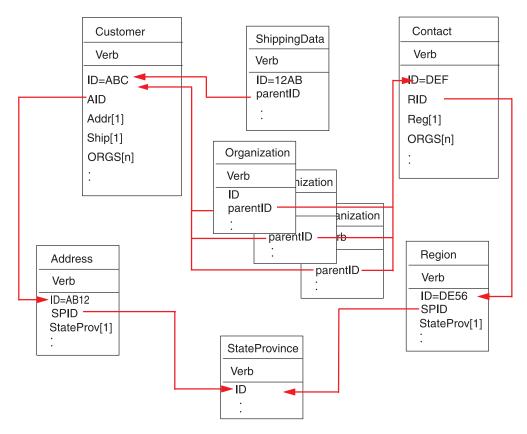


Figure 5. Example of relationships among business objects

Figure 5 illustrates the following relationships:

 The ORGS[n] attribute of Customer ABC and Contact DEF represents an array of Organization business objects. The foreign key value for each business object in the array of Organizations corresponds to the primary key value in the ID attribute in the Customer and Contact business objects. In this case, each business object in the array is contained by multiple parents.

The application-specific information for the ORGS attribute might be:  $\label{eq:KEEP_RELATIONSHIP=true} KEEP\_RELATIONSHIP=true$ 

For more information on the KEEP\_RELATIONSHIP parameter, see "Application-specific information for attributes that represent children" on page 62.

The application-specific information for the parentID attribute of each child in the array of Organizations contains the name of the column in the database that corresponds to the current attribute, and specifies the current attribute's foreign key by containing the name of the parent's primary key attribute; for example: CN=ORG ID:FK=ID

**Note:** For multiple business objects to contain the same child (where the parent/child relationship is stored in the child), all parent business objects must use an identically named attribute to contain the foreign key for the

child. The foreign key parameter of that child's application-specific information identifies only the attribute's name and not the type of the parent business object. The connector assumes that the direct parent is the owner of each child.

 The Addr[1] attribute of Customer represents the Address business object with ownership. The AID attribute of Customer identifies the primary key of the Address business object as a foreign key in the parent. In this case, the parent's foreign key attribute must contain the type of the child business object as well as the name of its primary key attribute. The single-cardinality child, Address, is contained by only one parent.

The application-specific information for the Addr attribute is: CONTAINMENT=OWNERSHIP

The application-specific information for the AID attribute contains the name of the column in the database that corresponds to the current attribute, and specifies the current attribute's foreign key by containing the type of the child business object and the name of its primary key attribute; for example:

CN=FK AD:FK=Address.ID

The application-specific information for the child's primary-key attribute is CN=pk

• The StateProv[1] attributes of the Address and Region business objects represent the StateProvince business object without ownership. The SPID attributes of the Address and Region business objects contain the type of the child business object (StateProvince) and the name of its primary key attribute, which serve as the parent's foreign key. The same single-cardinality child, StateProvince, is contained by multiple parents.

The application-specific information for the SPID attribute is: CONTAINMENT=NOOWNERSHIP

For more information on the CONTAINMENT parameter, see "Application-specific information for attributes that represent children" on page 62.

The application-specific information for the Address SPID attribute contains the name of the column in the database that corresponds to the current attribute, and specifies the current attribute's foreign key by containing the type of the child business object and the name of its primary key attribute; for example: CN=FK SP:FK=StateProvince.ID

The application-specific information for the child's primary key attribute is: CN=SP\_ID

**Note:** For multiple business objects (that store the parent/child relationship in the parent) to contain the same child, all child business objects must use an identically named attribute to contain the foreign key for the parent.

The Ship[1] attribute of Customer represents a ShippingData business object that
contains the customer's shipping information. The ID attribute of Customer
functions as the foreign key for the shipping data. In this case, because
ShippingData cannot exist independently of its parent and is created only after
its parent is created, the parent/child relationship is stored in the child.

The application-specific information for the child's parent ID attribute contains the name of the column in the database that corresponds to the current attribute, and specifies the current attribute's foreign key by containing the name of its parent's primary key attribute; for example:

CN=SD ID:FK=ID

Generating a business object's unique identifier: The connector uses the UID parameter to generate the unique ID for the business object. The connector generates unique IDs by using sequences (as Oracle does), or counters (which are structured as tables), and then issues the INSERT statement.

- If UID = uid\_name, the value of uid\_name provides the name of the Oracle sequence that the connector uses to generate a unique ID for the attribute. After the connector fetches the sequence value, it populates the key attribute and issues the INSERT statement. This syntax is currently used only for Oracle databases.
- If UID = uid name=UseIfMissing and if the value of the attribute is not CxIgnore, the connector uses the attribute's value rather than generating a unique ID. The =UseIfMissing parameter cannot contain blanks and is case-insensitive.
- If UID=CW.uidcolumnname, the connector uses a WebSphere Business Integration Server Express counter table to generate a unique ID for the attribute. The table, whose name is configurable, is created with a single column named id. You can customize the table to add a column for each attribute that requires generation of a UID. Use the uidcolumnname parameter to specify the name of the column for the connector to use when generating the unique ID. Note that the connector supports only the numeric data type for columns that require generation of a UID.

For information on configuring the table's name, see UniqueIDTableName. The script for installing this table is:

\connectors\OracleApps\dependencies\uid table oracle.sql

 If UID=CW.uidcolumnname=UseIfMissing and if the value of the attribute is not CxIgnore, the connector uses the attribute's value rather than generating a unique ID. The =UseIfMissing parameter cannot contain blanks and is case-insensitive.

See the "PreserveUIDSeq" on page 23 property for information on preserving the unique ID sequence during processing.

#### Application-specific information for attributes that represent children

Attributes that represent a single-cardinality child business object can specify whether the child is owned by the parent or shared among multiple parents.

Attributes that represent a single-cardinality child or an array of child business objects can specify the connector's behavior when updating the parent and a subset of the children.

Attributes that represent a single-cardinality child business object: The format of the application-specific information for attributes that represent a single-cardinality child business object is: CONTAINMENT= [OWNERSHIP] NO OWNERSHIP]

Set CONTAINMENT to OWNERSHIP to represent a single-cardinality relationship where the parent owns the child business object. Set CONTAINMENT to NO OWNERSHIP to represent a single-cardinality relationship where the parent shares the child business object. Do not include the CONTAINMENT parameter when you represent a single-cardinality relationship that stores the relationship in the child rather than in the parent.

For more information, see "Single-cardinality relationships and data without ownership" on page 35 and "Single-cardinality relationships that store the relationship in the child" on page 37.

Attributes that represent a child that stores the parent's key: For Update operations on an array of business objects that store the parent/child relationship in the child, there is a special value for the attribute that represents the child: you can set KEEP\_RELATIONSHIP to true to prevent the connector from deleting existing child data that is not represented in the source business object.

For example, assume an existing contract is associated with an existing site, such as New York. Assume further that the connector receives a request to update a Contract business object that contains a single child business object that associates San Francisco as the site. If KEEP\_RELATIONSHIP evaluates to true for the attribute that represents the site data, the connector updates the contract to add its association with San Francisco and does not delete its association with New York.

However, if KEEP\_RELATIONSHIP evaluates to false, the connector deletes all existing child data that is not contained in the source business object. In such a case, the contract is associated only with San Francisco.

The format for this application-specific information is: KEEP\_RELATIONSHIP=[true|false]

Case is ignored in checking for this application-specific information.

Working with binary data: If BYTEARRAY=true, the connector will read and write binary data to the database. Since there is no support for binary data in the current version of the WebSphere business integration system framework, the binary data is converted to a String and then sent to the integration broker. The format of this string is a hexadecimal number with 2 characters per byte. For example, if the binary data in the database is 3 bytes with the (decimal) values (1, 65, 255), the string will be "0141ff".

### **Application-specific information format for verbs**

The connector uses verb application-specific information only for the Retrieve and RetrieveByContent verbs. This text allows you to specify the attributes to be included in the WHERE clause for a retrieval. You can also specify operators and attribute values.

The syntax for application-specific information for the Retrieve and RetrieveByContent verbs is shown below:

[condition\_variable conditional\_operator @ [...]:[..]attribute\_name [, ...]]

#### where:

condition_variable	The name of the database column.
conditonal_operator	The operator supported by the database, for example =, >, OR, AND, and IN (value1, value2).
•	A variable that is substituted with the value retrieved by getAttrValue(attribute_name). The substitution is positional; that is, the connector substitutes the first @ with the value of the first attribute_name variable specified after the : delimiter.  The attribute specified in the attribute_name variable belongs to the immediate parent business object; if this
	value is missing, the attribute belongs in the current business object.

attribute_name	The name of the attribute whose value the connector
	substitutes for 0.

To understand the syntax of this property, assume that an Item business object has an item\_id attribute whose value is XY45 and a Color attribute whose value is RED. Assume further that you specify the Retrieve verb's AppSpecificInfo property

Color='RED'

The above application-specific information value causes the connector to build the following WHERE clause for a retrieval:

```
where item id=XY45 and Color = 'RED'
```

For a more complicated example, assume that the Customer business object has a customer\_id attribute whose value is 1234 and a creation\_date attribute whose value is 01/01/90. Assume also that this business object's parent has a quantity attribute whose value is 20.

Assume further that you specify the Retrieve verb's AppSpecificInfo property as: creation date > @ OR quantity = @ AND customer status IN ('GOLD', 'PLATINUM') : creation date, ..quantity

The above application-specific information value causes the connector to build the following WHERE clause for a retrieval:

```
where customer id=1234 and creation date > '01/01/90' OR quantity = 20
AND customer status IN ('GOLD', 'PLATINUM')
```

The connector gets the date value ('01/01/90') from the creation\_date attribute in the current business object. It gets the quantity value (20) from the quantity attribute in the parent business object (as indicated by .. quantity in the application-specific information.

After the connector parses the application-specific information for the Retrieve verb, it adds the text to the WHERE clause of the RETRIEVE statement that it constructs from the business object's primary or foreign keys. The connector adds the leading AND to the WHERE clause. The value of the application-specific information must be valid SQL syntax. In the case of RetrieveByContent, the application-specific information is added to the WHERE clause of the RETRIEVE statement that it constructs from the business object's attributes that have their values populated.

The WHERE clause can also refer to placeholder attributes instead of the actual attributes in the parent business object. These placeholders do not have any application-specific information. An attribute can be a placeholder if it satisfies one of the following conditions for its ASI:

- 1. Simple attribute with ASI=null or ''
- 2. Simple attribute with ASI=PH=TRUE

For example: An Order business object contains a multiple cardinality line item business object, and retrieval of only specific line items is needed. This retrieval can be handled through a placeholder attribute in the Order business object. This placeholder is required in the parent object because the child objects are all pruned. The placeholder attribute can be populated at runtime by the integration broker with a list of the specific line items, separated by a comma (,).

For this example, you would add the following information to the WHERE clause for the retrieve verb on the child line item business object:

line item id in(@):..placeholder

Where line\_item\_id in is the ID in the child business object, placeholder is the attribute in the parent. If placeholder contains the values 12,13,14 the query would select the following from the WHERE clause:

line\_item\_id in(12,13,14)

Where SELECT:..FROM:..WHERE x in (1,2,3) is a standard database SQL syntax.

In the RetrieveByContent verb, if the length of the WHERE clause is 0, the connector will use the application-specific information in the WHERE clause of the RETRIEVE statement. With this feature, the user can send a business object with no attribute values populated and specify verb application-specific information for RetrieveByContent, and the connector will build the WHERE clause based on what was specified in the verb application-specific information alone.

# Chapter 4. Generating business object definitions using OracleAppsODA

This chapter describes OracleAppsODA, an object discovery agent (ODA), which generates business object definitions for the IBM WebSphere Business Integration Server Express for Oracle Applications. Because the connector works with objects that are table-based or view-based, OracleAppsODA uses database tables and views to discover business object requirements specific to its JDBC data source.

**Note:** Familiarity with database concepts and JDBC drivers (for configuration purposes) can aid in understanding how OracleAppsODA operates.

This chapter contains the following sections:

- · "Installation and usage"
- "Using OracleAppsODA in business object Designer Express" on page 71
- "Contents of the generated definition" on page 78
- "Sample business object definition file" on page 81
- "Inserting attributes that contain child business objects" on page 82
- "Adding information to the business object definition" on page 82

### Installation and usage

This section discusses the following:

- "Installing OracleAppsODA"
- "Before using OracleAppsODA" on page 68
- "Launching OracleAppsODA" on page 69
- "Running multiple instances of OracleAppsODA" on page 70
- "Working with error and trace message files" on page 70

### Installing OracleAppsODA

To install OracleAppsODA, use the Installer for IBM WebSphere Business Integration Server Express and Express Plus. Follow the instructions in the WebSphere Business Integration Server Express installation guide for Windows, for OS/400, or for Linux.

When the installation is complete, the following files are installed in the directory on your system where you have installed the product.

- ODA\OracleApps\OracleAppsODA.jar
- ODA\messages\OracleAppsODAAgent.txt
- ODA\messages\OracleAppsODAAgent\_ll\_TT.txt (message files specific to a language (ll) and a country or territory (TT).
- Windows: ODA\OracleApps\start\_OracleAppsODA.bat
- Linux and OS/400: ODA/OracleApps/start\_OracleAppsODA.sh

Note: For OS/400, the ProductDir path is /QIBM/ProdData/WBIServer43/AdapterCapacityPack/

• Windows: bin\CWODAEnv.bat

© Copyright IBM Corp. 2004 67

Linux and OS/400: bin/CWODAEnv.sh

Note: Except as otherwise noted, this document uses backslashes (\) as the convention for directory paths for Windows. OS/400 and Linux use forward slashes (/) for directory paths. All product pathnames are relative to the directory where the adapter is installed on your system.

### Before using OracleAppsODA

Before you can run OracleAppsODA, you must:

• Install the appropriate JDBC driver, except when using the OS/400 platform. OS/400 has the JDBC driver loaded and configured in the startup script.

Note: OracleAppsODA can connect to any database using a JDBC driver that supports JDBC 2.0 or above.

- Because OracleAppsODA generates business object names and attribute names from the names of corresponding database tables and columns, and because business object names and attribute names must be in ISO Latin-1, verify that the appropriate database components have Latin-1 names. If they do not, you have the following choices:
  - Create the business object definition manually in Business Object Designer Express.
  - Edit the definition generated by OracleAppsODA so that all business object names and attribute names are in Latin-1.
- Open for editing the shell or batch file and configure the values described in Table 13.. For OS/400 this is not necessary because the shell file values are already configured.

Table 13. Shell and batch file configuration variables for Windows

Variable	Explanation	Example
AGENTNAME	Name of the ODA	Windows and Linux: set AGENTNAME=OracleAppsODA
AGENT	Name of the ODA's jar file	Windows: set AGENT=%CROSSWORLDS%\ODA\OracleApps\ OracleAppsODA.jar  Linux: set AGENT=%CROSSWORLDS%/ODA/OracleApps/ OracleAppsODA.jar
DRIVERPATH	Path of JDBC driver library; OracleAppsODA uses the driver classes to establish a connection to a specified database	<pre>Windows: set DRIVERPATH=%CROSSWORLDS%\lib\ xwutil.jar;%CROSSWORLDS%\lib\ xwbase.jar;%CROSSWORLDS%\lib\ xwsqlserver.jar;%CROSSWORLDS%\lib\ spy\lib\spy.jar  Linux: DRIVERPATH=\${CROSSWORLDS}/ lib/xwutil.jar:\${CROSSWORLDS}/lib/ xwbase.jar:\${CROSSWORLDS}/lib/ xwsqlserver.jar:\${CROSSWORLDS}/lib/ xworacle.jar:\${CROSSWORLDS}/lib/ spy/lib/spy.jar:\${CROSSWORLDS}/lib/ db2java.zip</pre>
DRIVVERLIB	Path of the native libraries used by the JDBC driver	Windows: DRIVERLIB=%CROSSWORLDS%\bin\db2jdbc.dll Linux: DRIVERLIB=\${CROSSWORLDS}/bin

After installing the JDBC driver and setting configuration values in the shell or batch file, you must do the following to generate business objects:

- 1. Launch the ODA.
- 2. Launch Business Object Designer Express.
- 3. Follow a six-step process in Business Object Designer Express to configure and run the ODA.

The following sections describe these steps in detail.

### Launching OracleAppsODA

You can launch the OracleAppsODA with the startup script appropriate for your operating system.

- Windows: start OracleAppsODA.bat
- Linux: start\_OracleAppsODA.sh
- OS/400: The preferred methods to start the ODA are to
  - 1. Use the Console function that runs on the Windows client. See the instructions below.
  - 2. Run the script from the OS/400 QShell environment: /QIBM/ProdData/WBIServer43/bin/submit\_oda.sh pathToODAStartScript jobDescriptionName where pathToODAStartScript is the path and name of the start script for the ODA and jobDescriptionName is the name of the job description to use in the QWBISVR43 library (the shipped job description for OracleAppsODA is QWBIOCLODA).
  - 3. Run the startup script: start\_OracleAppsODA.sh from the OS/400 QShell environment.

To Use the Console function to start the ODA on OS/400, perform the following steps. On the Windows machine where the WebSphere Business Integration Server Express Console is installed:

- 1. Select Programs > IBM WebSphere Business Integration Console > Console.
- 2. Type the OS/400 system name or IP address. Also type a user profile and password that has \*JOBCTL special authority.
- 3. Select the connName ODA from the list of ODAs and click Start ODA.

You configure and run OracleAppsODA using Business Object Designer Express. Business Object Designer Express locates each ODA by the name specified in the AGENTNAME variable of each script or batch file. The default ODA name for this connector is OracleAppsODA.

**Stopping OracleAppsODA:** For OS/400, the method you use to stop the ODA depends upon how you started it.

- If you used the startup script to start the ODA, then to stop the ODA press the F3 key from the same screen where you ran the start\_OracleAppsODA.sh script.
- If you used one of the other two methods to start the ODA, do the following steps to stop the ODA:
  - 1. At the OS/400 command entry, run CL Command: WRKACTJOB SBS(QWBISVR43)

- 2. The screen displays all of the jobs running in the subsystem. Scroll through the list to the job with a jobname that matches the job description for the ODA. For OracleAppsODA, the job description is QWBIOCLODA.
- 3. Select option 4 on this job, and press F4 to prompt for the ENDJOB command.
- 4. Type \*IMMED for the OPTION parameter and press Enter.

### Running multiple instances of OracleAppsODA

It is recommended that you change the name of the ODA when you run multiple instances of it. To create additional uniquely named instances of OracleAppsODA:

- Create a separate script or batch file for each instance.
- Specify a unique name in the AGENTNAME variable of each script or batch file.

It is recommended that you prefix each name with the name of the host machine when you run ODA instances on different machines. If you registered the ODA with an Object Activation Daemon, you can use an ORB finder (osfind) to locate existing CORBA object names on your network.

Figure 6 on page 72 illustrates the window in Business Object Designer Express from which you select the ODA to run.

### Working with error and trace message files

Error and trace message files (the default is OracleAppsODAAgent.txt) are located in \ODA\messages\, which is under the product directory. These files use the following naming convention:

AgentNameAgent.txt

If you create multiple instances of the ODA script or batch file and provide a unique name for each represented ODA, you can have a message file for each ODA instance. Alternatively, you can have differently named ODAs use the same message file. There are two ways to specify a valid message file:

- If you change the name of an ODA and do not create a message file for it, you
  must change the name of the message file in Business Object Designer Express
  as part of ODA configuration. Business Object Designer Express provides a
  name for the message file but does not actually create the file. If the file
  displayed as part of ODA configuration does not exist, change the value to point
  to an existing file.
- You can copy the existing message file for a specific ODA, and modify it as required. Business Object Designer Express assumes you name each file according to the naming convention. For example, if the AGENTNAME variable specifies OracleAppsODA1, the tool assumes that the name of the associated message file is OracleAppsODA1Agent.txt. Therefore, when Business Object Designer Express provides the filename for verification as part of ODA configuration, the filename is based on the ODA name. Verify that the default message file is named correctly, and correct it as necessary.

#### **Important**

Failing to correctly specify the message file's name when you configure the ODA causes it to run without messages. For more information on specifying the message file name, see "Configure initialization properties" on page 72.

During the configuration process, you specify:

- The name of the file into which OracleAppsODA writes error and trace information
- The level of tracing, which ranges from 0 to 5.

Table 14 describes these values.

Table 14. Tracing levels

Trace Level	Description
0	Logs all errors
1	Traces all entering and exiting messages for method
2	Traces the ODA's properties and their values
3	Traces the names of all business objects
4	Traces details of all spawned threads
5	<ul> <li>Indicates the ODA initialization values for all of its properties</li> <li>Traces a detailed status of each thread that OracleAppsODA spawned</li> <li>Traces the business object definition dump</li> </ul>

For information on where you configure these values, see "Configure initialization properties" on page 72.

### Using OracleAppsODA in business object Designer Express

This section describes how to use OracleAppsODA in Business Object Designer Express to generate business object definitions. For information on launching Business Object Designer Express, see the *Business Object Development Guide*.

After you launch an ODA, you must launch Business Object Designer Express to configure and run it. There are six steps in Business Object Designer Express to generate a business object definition using an ODA. Business Object Designer Express provides a wizard that guides you through each of these steps.

After starting the ODA, do the following to start the wizard:

- 1. Open Business Object Designer Express.
- 2. From the File menu, select the New Using ODA... submenu. Business Object Designer Express displays the first window in the wizard, named Select Agent. Figure 6 on page 72 illustrates this window.

To select, configure, and run the ODA, follow these steps:

- 1. "Select the ODA" on page 72
- 2. "Configure initialization properties" on page 72
- 3. "Expand nodes and select tables, views and stored procedures" on page 74
- 4. "Confirm selection of database objects" on page 75
- 5. "Generate the definition" on page 76 and, optionally, "Provide additional information" on page 76
- 6. "Saving the definition" on page 78

#### Select the ODA

Figure 6 illustrates the first dialog box in Business Object Designer Express's six-step wizard. From this window, select the ODA to run.

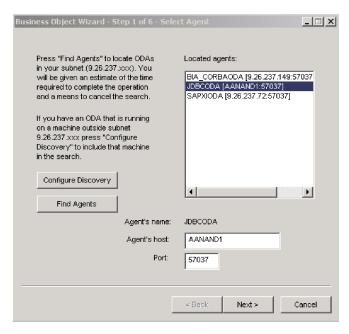


Figure 6. Selecting the ODA

To select the ODA:

1. Click the Find Agents button to display all registered or currently running ODAs in the Located agents field.

**Note:** If Business Object Designer Express does not locate your desired ODA, check the setup of the ODA.

2. Select the desired ODA from the displayed list.

Business Object Designer Express displays your selection in the Agent's name field

# Configure initialization properties

The first time Business Object Designer Express communicates with OracleAppsODA, it prompts you to enter a set of initialization properties as shown in Figure 7. You can save these properties in a named profile so that you do not need to re-enter them each time you use OracleAppsODA. For information on specifying an ODA profile, see the *Business Object Development Guide*.

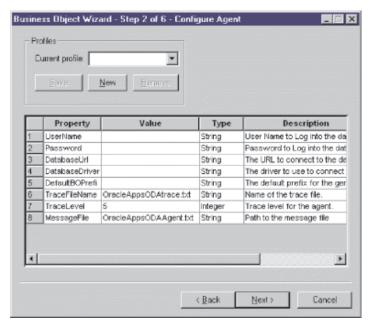


Figure 7. Configuring agent initialization properties

Configure the OracleAppsODA properties described in Table 15.

Table 15. OracleAppsODA properties

Row number	Property name	Property type	Description
1	UserName	String	Name of the user with authorization to connect to the database
2	Password	String	Password of the user with authorization to connect to the database
3	DatabaseUrl	String	URL that enables a connection to the database. For example: jdbc:oracle:thin:@MACHINENAME:1521:SIDNAME
4	DatabaseDriver	String	Name of the driver used to establish the connection. For example: oracle.jdbc.driver.0racleDriver
5	DefaultBOPrefix	String	Text that is prepended to the name of the business object to make it unique.
6	TraceFileName	String	You can change this later, if required, when Business Object Designer Express prompts you for business object properties. For more information, see "Provide additional information" on page 76. File into which OracleAppsODA writes trace information.
			If the file does not exist, OracleAppsODA creates it in the \ODA\OracleApps directory. If the file already exists, OracleAppsODA appends to it.
			OracleAppsODA names the file according to the naming convention. For example, if the agent is named OracleAppsODA, it generates a trace file named OracleAppsODAtrace.txt.
7	TraceLevel	Integer	Use this property to specify a different name for this file. Level of tracing enabled for OracleAppsODA

Table 15. OracleAppsODA properties (continued)

Row number	Property name	Property type	Description
8	MessageFile	String	Name of the error and message file.
			OracleAppsODA displays the filename according to the naming convention. For example, if the agent is named OracleAppsODA, the value of the message file property displays as OracleAppsODAAgent.txt.Important: The error and message file must be located in the \ODA\messages directory.
			Use this property to verify or specify an existing file.

#### **Important**

Correct the name of the message file if the default value displayed in Business Object Designer represents a non-existent file. If the name is not correct when you move forward from this dialog box, Business Object Designer displays an error message in the window from which the ODA was launched. This message does not popup in Business Object Designer. Failing to specify a valid message file causes the ODA to run without messages.

### Expand nodes and select tables, views and stored procedures

After you configure all initialization properties for OracleAppsODA, Business Object Designer Express connects to the specified database and displays a tree with all the schema names in the database. These names, which are presented as nodes in the tree, are expandable. Click on them to display all the tables, views and stored procedures in each schema. Figure 8 illustrates this dialog box with some schema expanded.

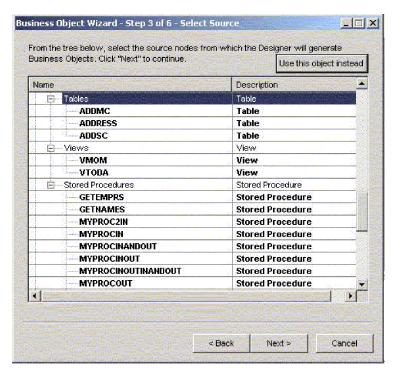


Figure 8. Tree of schema with expanded nodes

To identify all the database objects that store data for the generated business object definition, select all the required tables and views, and click Next. For information on how to filter the objects returned, see the *Business Object Development Guide*.

# Confirm selection of database objects

After you identify all the database objects to be associated with the generated business object definition, Business Object Designer Express displays the dialog box with only the selected tables and views. Figure 9 illustrates this dialog box.

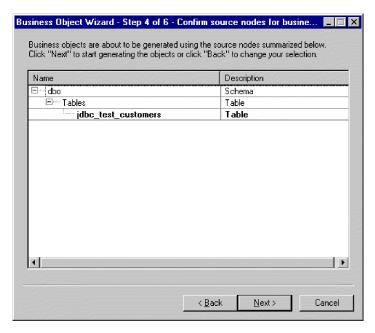


Figure 9. Confirming selection of database objects

This window provides the following options:

- To confirm the selection, click Next.
- If the selection is not correct, click Back to return to the previous window and make the necessary changes. When the selection is correct, click Next.

#### Generate the definition

After you confirm the database objects, the next dialog box informs you that Business Object Designer Express is generating the definitions.

#### Provide additional information

If the OracleAppsODA needs additional information, Business Object Designer Express displays the BO Properties window, which prompts you for the information.

In the BO Properties window, enter or change the following information:

- *Prefix*—The text that is prepended to the name of the business object to make it unique. If you are satisfied with the value you entered for the *DefaultBOPrefix* property in the Configure Agent window (Figure 7), you do not need to change the value here.
- *Verbs* Click in the *Value* field and select one or more verbs from the pop-up menu. These are the verbs supported by the business object.
- Add Stored Procedure—Click Yes or No in the Value field:
  - If you select Yes and click OK, OracleAppsODA displays a window that provides a list of all stored procedure attributes. Select the stored procedure attributes that you want added to the business object.
  - Select No to ensure that no stored procedure attributes are added to the generated business object definition.

The default is Yes.

**Note:** If a field in the BO Properties dialog box has multiple values, the field appears to be empty when the dialog box first displays. Click in the field to display a drop-down list of its values.

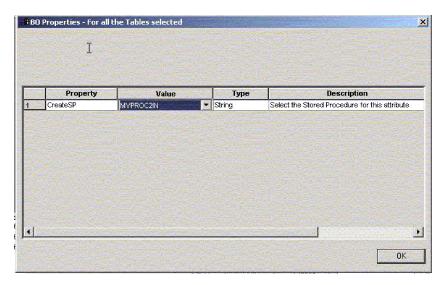


Figure 10. Associating Stored Procedures with Stored Procedure Attributes

The stored procedure attributes to be added to the business object can be associated with one of the stored procedures in the database in that schema. You can choose a stored procedure from a drop down list of all stored procedures in the database in that schema, against each stored procedure attribute. This information will generate the necessary ASI information for that attribute.

The ASI (application-specific information) for the object level will look like TN=tableName

And for the attribute level, the ASI will look like CN=ColumnName

If a business object is being generated from a stored procedure, and if Oracle Applications Adapter stored procedure attributes, such as SPForCreate, are associated with it, then the ODA provides a list of all stored procedure names in that schema against the stored procedure attributes and enables you to associate the required stored procedure with the business object. This will generate the ASI for the Oracle Applications Adapter stored procedure attribute as follows:

SPN=stored procedure Name; IN=a1:a2; OUT=b1:b2; IO=c1:c2

Where IN means the parameter of the stored procedure is INPUT type, OUT means the parameter is OUTPUT type, and IO means it is INPUT/OUTPUT type. The ODA will not set RS to true or false on the ASI, so you need to set it manually.

The verbs added to the business object are the standard verbs, essentially Retrieve, RetrieveByContent, Create, Update and Delete.

If the return parameter of the stored procedure is of ResultSet Type, the ODA will analyst the result set and create a business object, making the columns of the result set attributes of the business object. The ASI for the stored procedure columns will be set as CN=StoredProcedureColumnName. The ODA sets the key attributes based on the JDBC metadata information returned by the driver. If none is returned, the

ODA does not mark any attributes by default as keys. All other attributes, such as length and type, are set as for the attributes generated from tables.

### Saving the definition

After you provide all required information in the BO Properties dialog box and click OK, Business Object Designer Express displays the final dialog box in the wizard. Here, you can save the definition to the server or to a file, or you can open the definition for editing in Business Object Designer Express. For more information, and to make further modifications, see the *Business Object Development Guide*.

### Contents of the generated definition

The business object definition that OracleAppsODA generates contains:

- An attribute for each column in the specified database tables and views
- The verbs specified in the BO Properties window
- Application-specific Information:
  - At the business-object level
  - For each attribute
  - For each verb

This section describes:

- "Business-object-level properties"
- "Attribute properties" on page 79
- "Verbs" on page 81

### **Business-object-level properties**

OracleAppsODA generates the following information at the business-object level:

- Name of the business object
- Version—defaults to 1.0.0
- · Application-specific information

Application-specific information at the business-object level allows you to:

- Specify the name of the corresponding database table
- Provide the information necessary to perform a physical or logical delete

At the business-object level, application-specific information format consists of parameters separated by semicolon (;) delimiters. The name of the parameter and its value are separated by a colon (:) delimiter. The syntax is:

TN=TableName; SCN=StatusColumnName:StatusValue

where TableName identifies the database table, StatusColumnName is the name of the database column used to perform logical deletes, and StatusValue is the value that signifies that a business object is inactive or deleted.

The AppSpecificInfo that OracleAppsODA generates at this level contains a value only for the name of the database table or view. For information on specifying a value for the status column, see "Application-specific information at the business-object level" on page 55.

### **Attribute properties**

This section describes the properties that OracleAppsODA generates for each attribute. For more information about the attributes, see "Business object attribute properties" on page 52.

#### Name property

OracleAppsODA obtains the value of the attribute's name from the column name in the database table or view.

#### Data type property

When setting the type of an attribute, OracleAppsODA converts the data type of a column in the table or view to a corresponding IBM WebSphere Business Integration Server Express Business Object type. This conversion is done in two steps. First, the data type in the database is converted to a JDBC type. Then, the JDBC type is converted to an IBM WebSphere Business Integration Server Express Business Object type. The first conversion is done by the JDBC driver that you are using. Please refer to the JDBC specification (2.0 and above) for details on individual database type mapping to a JDBC type. Table 14 shows the conversion from the JDBC Type to the corresponding IBM WebSphere Business Integration Server Express Business Object type.

Table 16. Correspondence of data types

	WebSphere Business Integration Server Express business object
JDBC type	type
BIT	BOOLEAN
CHAR	STRING
VARCHAR	STRING
LONGVARCHAR	STRING
INTEGER	INTEGER
NUMERIC	INTEGER
SMALLINT	INTEGER
TINYINT	INTEGER
BIGINT	INTEGER
DATE	DATE
TIME	DATE
TIMESTAMP	DATE
DECIMAL	STRING
DOUBLE	DOUBLE
FLOAT	DOUBLE
REAL	FLOAT
BINARY	STRING,
	add
	BYTEARRAY=TRUE
	to
	AppSpecificInfo

Table 16. Correspondence of data types (continued)

JDBC type	WebSphere Business Integration Server Express business object type
VARBINARY	STRING,
	add BYTEARRAY=TRUE
	to
	AppSpecificInfo

**Note:** If a column's data type is not one of those shown in Table 16 on page 79, OracleAppsODA skips the column and displays a message stating that the column cannot be processed.

#### **Cardinality property**

OracleAppsODA sets the cardinality of all simple attributes to 1.

#### MaxLength property

OracleAppsODA obtains the length of a string from the length specified for the varchar, char, or text data type.

#### IsKey property

If the column is a primary key in the table, OracleAppsODA marks it as a key attribute. However, if a view, instead of a table, is selected as the source node to generate Business Objects, OracleAppsODA does not mark the column as a key attribute. In this case, the key attribute needs to be set manually.

#### IsForeignKey property

OracleAppsODA does not set the IsForeignKey property. You can set it in Business Object Designer Express.

#### IsRequired property

If a field is designated not null in the table or view, OracleAppsODA marks it as a required attribute. However, OracleAppsODA does not mark the key field as required because there may be a sequence associated with it, or it may be an identity column.

#### AppSpecificInfo Property

OracleAppsODA includes two parameters for the AppSpecificInfo property at the attribute level. The syntax of the specified parameters are:

CN=ColumnName

where ColumnName is the name of the column in the database table or view associated with the specific attribute.

BYTEARRAY=true | false

OracleAppsODA recognizes columns with binary data and creates an attribute of type String with an AppSpecificInfo property of BYTEARRAY=true.

**Note:** You can set additional AppSpecificInfo parameters in Business Object Designer Express. For information about these parameters, see "Application-specific information format for verbs" on page 63.

#### **Verbs**

OracleAppsODA generates the verbs specified in the BO Properties window. It creates an AppSpecificInfo property for each verb but does not populate it. For more information, see "Application-specific information format for verbs" on page 63.

### Sample business object definition file

```
A sample business object definition follows:
[BusinessObjectDefinition]
Name = CUSTOMER
Version = 1.0.0
AppSpecificInfo = TN=ra customers;SCN=
          [Attribute]
          Name = customer_id
          Type = Integer
          Cardinality = 1
          MaxLength = 0
          IsKey = true
          IsForeignKey = false
          IsRequired = false
          AppSpecificInfo = CN=customer_id
          DefaultValue =
          [End]
          ******Other attributes ******
[Attribute]
          Name = ObjectEventId
          Type = String
          Cardinality = 1
          MaxLength = 0
          IsKey = false
          IsForeignKey = false
          IsRequired = false
          AppSpecificInfo =
          DefaultValue =
          [End]
          [Verb]
          Name = Delete
          AppSpecificInfo =
          [End]
          [Verb]
          Name = Update
          AppSpecificInfo =
          [End]
          [Verb]
          Name = Create
          AppSpecificInfo =
          [End]
          [Verb]
          Name = Retrieve
          AppSpecificInfo =
```

[End]

[End]

# Inserting attributes that contain child business objects

Use Business Object Designer Express to insert attributes that represent single-cardinality or multiple-cardinality child business objects. For more information, see the Business Object Development Guide.

### Adding information to the business object definition

Because the database tables and views may not have all the information that a business object definition requires, it may be necessary to add information to the business object definition that OracleAppsODA creates. For more information, see Chapter 3, "Understanding business objects for the connector," on page 33.

To examine the business object definition or add information, you can use Business Object Designer Express or a text editor. To reload a revised definition into the WebSphere Business Integration Server Express repository, you can use Business Object Designer Express orthe repos\_copy command.

# Chapter 5. Troubleshooting and error handling

The chapter describes problems that you may encounter when starting up or running the IBM WebSphere Business Integration Server Express for Oracle Applications. It contains the following sections:

- · "Startup problems"
- · "Event processing"
- · "Mapping"
- · "Error handling and logging" on page 84
- "Loss of connection to the application" on page 86
- "Resource-busy error" on page 86

### Startup problems

If you encounter difficulties when trying to start the connector, check to make sure that the integration broker is up and running.

### **Event processing**

If there are events in the event table, and they are not being processed while the connector is running, ensure that:

- The relevant business process is running.
- The name of the business object in the event table matches the name of the business object specified for the business process port.

# **Mapping**

This section discusses the following:

- "Mapping problems"
- "Date conversion"

### Mapping problems

If the business objects are not being mapped or mapping is not being invoked, check to make sure the maps have been installed in the correct directory.

#### **Date conversion**

Use WebSphere Business Integration Server Express maps to convert data stored in Date format in the database to the String format used by a WebSphere Business Integration Server Express business object.

For example, assume that you want to convert the following date, which is stored in an Oracle database:

Sun Jan 01 00:00:00 CEST 1999

to the following string, which is processed in a WebSphere Business Integration Server Express Oracle Applications business object:

Jan 01 1999 00:00:00

© Copyright IBM Corp. 2004

To perform this conversion, use the DtpDate() and DtpSplitString() constructors defined for data transformation in mapping. For the syntax and a description of these constructors and the classes whose objects they construct, see the Map Development Guide.

To use a map to convert the Date value to a String, follow these steps:

1. Use DtpSplitString() with a space delimiter to split the string into its six pieces and rearrange it into an order that DtpDate can use. To convert the example date, use:

```
DtpSplitString OurSplitString = new DtpSplitString
    ("Sun Jan 01 00:00:00 CEST 1999"," ");
```

In the above statement, OurSplitString is a user-defined variable of type DtpSplitString, and a space is specified as the delimiter.

2. Use the nextElement() method of the DtpSplitString class to loop through the newly created OurSplitString variable, putting each of the variable's six elements into an array whose elements are of type String. The following example specifies OurStringPieces as the output array:

```
String[] OurStringPieces = new String[6];
for (i=0; i<=5; i=i+1){
  OurStringPieces[i]=OurSplitString.nextElement();
```

This looping produces the following array elements:

```
OurStringPieces[0] = Sun
OurStringPieces[1] = Jan
OurStringPieces[2] = 01
OurStringPieces [3] = 00:00:00
OurStringPieces[4] = CEST
OurStringPieces[5] = 1999
```

3. Concatenate the pieces of the string needed for DtpDate input. The example conversion uses "M D Y h:m:s" as the input format for DtpDate, which requires the converted string to look like "Jan 01 1999 00:00:00". This example String uses elements 1, 2, 5, and 3 of the OurStringPieces array:

```
OurConcatenatedString =
OurStringPieces[1]+OurStringPieces[2]+OurStringPieces[5]+OurStringPieces[3];
```

4. Use your new concatenated string as input into DtpDate:

```
DtpDate OurDtpDate = new DtpDate(OurConcatenatedString, "M D Y h:m:s");
```

After you have put the Date value into DtpDate format, you are ready to work with the date in your map.

### Error handling and logging

The connector logs an error message whenever it encounters a condition that causes its current processing of a business object and verb to fail. When such an error occurs, the connector also prints a textual representation of the failed business object as it was received from the business process. It writes the text to the connector log file or the standard output stream, depending on its configuration. You can use the text as an aid in determining the source of the error.

# Error types

Table 17 describes the types of tracing messages that the connector outputs at each trace level. These messages are in addition to any tracing messages output by the WebSphere Business Integration Server Express architecture, such as the Java connector execution wrapper and the WebSphere MQ message interface.

Table 17. Connector tracing messages

Tracing level	Tracing messages
Level 0	Message that identifies the connector version. No other tracing is done at this level. This is the default value.
Level 1	Status messages
	<ul> <li>Messages that provide identifying (key) information for each business object processed</li> </ul>
	<ul> <li>Messages delivered each time the pollForEvents method is executed</li> </ul>
Level 2	<ul> <li>Business object handler messages that contain information such as the arrays and child business objects that the connector encounters or retrieves during the processing of a business object</li> </ul>
	<ul> <li>Messages logged each time a business object is posted to the integration broker, either from gotApplEvent() or executeCollaboration()</li> </ul>
	<ul> <li>Messages that indicate that a business object has been received as an integration broker request</li> </ul>
Level 3	<ul> <li>Foreign key processing messages that contain such information as when the connector has found or has set a foreign key in a business object</li> </ul>
	<ul> <li>Messages that provide information about business object processing. For example, these messages are delivered when the connector finds a match between business objects, or finds a business object in an array of child business objects</li> </ul>
Level 4	<ul> <li>Application-specific information messages, for example, messages showing the values returned by the functions that parse the business object's application-specific information fields</li> </ul>
	<ul> <li>Messages that identify when the connector enters or exits a function, which helps trace the process flow of the connector</li> </ul>
	<ul> <li>All thread-specific messages. If the connector spawns multiple threads, a message appears for the creation of each new thread.</li> </ul>
Level 5	<ul> <li>Messages that indicate connector initialization, for example, messages showing the value of each configuration property retrieved from the integration broker.</li> </ul>
	<ul> <li>Messages that include statements executed in the application. At this trace level, the connector log file contains all statements executed in the destination application and the value of any variables that are substituted.</li> </ul>
	<ul> <li>Messages that comprise a representation of a business object before the connector begins processing it (displaying its state as the connector receives it from the business process) and after the connector has completed its processing (displaying its state as the connector returns it to the business process)</li> </ul>
	<ul> <li>Messages that comprise a business object dump</li> </ul>
	<ul> <li>Messages that indicate the status of each thread the connector spawns while it is running</li> </ul>

# **Error messages**

#### Connector message file

All the error messages that the connector generates are stored in a message file named OracleAppsConnector.txt or OracleAppsConnector\_II\_TT.txt (where ll

specifies a language, and *TT* specifies a country or territory). Each error has an error number followed by the error message. For example:

20017

Connector Infrastructure version does not match.

20018

Connection from  $\{1\}$  to the Application is lost! Please enter 'q' to stop the connector, then restart it after the problem is fixed.

20019

Error: ev id is NULL in pollForEvent().

### Problem with dates in business objects

If the date is wrong in business objects, check the date style specified in the connector's RDBMS.initsession configuration property. The date format must correspond to the date format used in maps for the business objects.

WebSphere Business Integration Server Express native maps assume that the NT short date style is MM/dd/yyyy. If the short date style is any other format, change the map rules to reflect the new date format and recompile the maps. Use the RDBMS.initsession configuration property to issue SQL statements that set the date format in the database.

## Loss of connection to the application

If the connector fails to establish connection, it sends FAIL to the integration broker and terminates.

When AutoCommit is set to false and the PingQuery fails, the connector will attempt to create a new connection to the database. If it succeeds in creating a new connection to the database it will continue processing, otherwise the connector returns an APPRESPONSETIMEOUT, which results in the termination of the connector.

# Fetch out-of-sequence error

The AutoCommit property must be set to false when using Oracle 8.1 with Windows  $NT^{(R)}/2000$ . Otherwise, you will experience ORA-01002 (fetch out of sequence) error messages. In prior versions of Oracle databases this error will not occur. Setting AutoCommit to false will improve performance.

### Resource-busy error

**Note:** This connector only encounters this error when it is running on an Oracle database.

The connector sometimes encounters an error when retrieving or changing data in an application. This error occurs when the connector tries to update a record that is currently locked. The connector must lock the record before it can update it. The record may be locked by another process, or because the connector is multi-threaded, it may be locked by the connector itself.

An error message like the following displays:

```
[Time: 2001/05/29 16:30:07.356] [System: ConnectorAgent] [SS: SOVTConnector] [Type: Trace] [Mesg: Select CLIENT,COUNTRY,STRT_CODE,CITY_CODE, CITYP_CODE,STRTYPEAB,COMMU_CODE,REGIOGROUP,TAXJURCODE from ADRSTREET where CLIENT='100' and COUNTRY='DE' and STRT_CODE='000001114136' FOR UPDATE NOWAIT]
```

```
[Time: 2001/05/29 16:30:07.526] [System: ConnectorAgent] [SS: SOVTConnector]
[Type: Trace ] [Mesg: :logMsg]
[Time: 2001/05/29 16:30:07.536] [System: ConnectorAgent] [SS: SOVTConnector]
[Type: Error ] [MsgID: 37002]
[Mesg: Execution of Retrieve statement failed : java.
sql.SQLException: ORA-00054: Versuch, mit NOWAIT eine bereits
belegte Ressourceanzufordern.]
```

To resolve this problem, you can stop the process that is preventing the connector from obtaining a lock on the record, or you can adjust the RetryCountInterval configuration property for the connector.

# Appendix A. Standard configuration properties for connectors

This appendix describes the standard configuration properties for the connector component of the adapters in WebSphere Business Integration Server Express, running on WebSphere InterChange Server Express.

Not every connector makes use of all these standard properties. When you select an integration broker from Connector Configurator Express, you will see a list of the standard properties that you need to configure for your adapter.

For information about properties specific to the connector, see the relevant adapter user guide.

### Configuring standard connector properties

Adapter connectors have two types of configuration properties:

- Standard configuration properties
- Connector-specific configuration properties

This section describes the standard configuration properties. For information on configuration properties specific to a connector, see its adapter user guide.

### **Using Connector Configurator Express**

You configure connector properties from Connector Configurator Express, which you access from System Manager. For more information on using Connector Configurator Express, refer to the Connector Configurator Express appendix.

# Setting and updating property values

The default length of a property field is 255 characters.

The connector uses the following order to determine a property's value (where the highest number overrides other values):

- 1. Default
- 2. Repository
- 3. Local configuration file
- 4. Command line

A connector obtains its configuration values at startup. If you change the value of one or more connector properties during a run-time session, the property's **Update Method** determines how the change takes effect. There are four different update methods for standard connector properties:

#### • Dynamic

The change takes effect immediately after it is saved in System Manager.

#### • Component restart

The change takes effect only after the connector is stopped and then restarted in System Manager. You do not need to stop and restart the application-specific component or the integration broker.

© Copyright IBM Corp. 2004

#### Server restart

The change takes effect only after you stop and restart the application-specific component and the integration broker.

#### Agent restart

The change takes effect only after you stop and restart the application-specific component.

To determine how a specific property is updated, refer to the **Update Method** column in the Connector Configurator Express window, or see the Update Method column in the Property Summary table below.

## **Summary of standard properties**

Table 18 provides a quick reference to the standard connector configuration properties. Not all the connectors make use of all these properties, and property settings may differ from integration broker to integration broker, as standard property dependencies are based on RepositoryDirectory.

You must set the values of some of these properties before running the connector. See the following section for an explanation of each property.

Table 18. Summary of standard configuration properties

Property name	Possible values	Default value	Update method	Notes
AdminInQueue	Valid JMS queue name	CONNECTORNAME /ADMININQUEUE	Component restart	Delivery Transport is JMS
AdminOutQueue	Valid JMS queue name	CONNECTORNAME/ADMINOUTQUEUE	Component restart	Delivery Transport is JMS
AgentConnections	1-4	1	Component restart	Delivery Transport is IDL
AgentTraceLevel	0-5	0	Dynamic	
ApplicationName	Application name	Value specified for the connector application name	Component restart	
BrokerType	ICS	ICS		
CharacterEncoding	ascii7, ascii8, SJIS, Cp949, GBK, Big5, Cp297, Cp273, Cp280, Cp284, Cp037, Cp437 Note: This is a subset of supported values.	ascii7	Component restart	
ConcurrentEventTriggeredFlows	1 to 32,767	1	Component restart	Repository directory is <remote></remote>
ContainerManagedEvents	No value or JMS	No value	Component restart	Delivery Transport is JMS
ControllerStoreAndForwardMode	true or false	truetrue	Dynamic	Repository directory is <remote></remote>

Table 18. Summary of standard configuration properties (continued)

,			Update	
Property name	Possible values	Default value	method	Notes
ControllerTraceLevel	0-5	0	Dynamic	Repository directory is <remote></remote>
DeliveryQueue		CONNECTORNAME/DELIVERYQUEUE	Component restart	JMS transport only
DeliveryTransport	IDL or JMS	IDL	Component restart	
DuplicateEventElimination	true or false	false	Component restart	JMS transport only: Container Managed Events must be <none></none>
EnableOidForFlowMonitoring	true or false	false	Component restart	
FaultQueue		CONNECTORNAME/FAULTQUEUE	Component restart	JMS transport only
jms.FactoryClassName	CxCommon.Messaging.jms .IBMMQSeriesFactory or any Java class name	CxCommon.Messaging. jms.IBMMQSeriesFactory	Component restart	JMS transport only
jms.MessageBrokerName	crossworlds.queue. manager	crossworlds.queue.manager	Component restart	JMS transport only
jms.NumConcurrentRequests	Positive integer	10	Component restart	JMS transport only
jms.Password	Any valid password		Component restart	JMS transport only
jms.UserName	Any valid name		Component restart	JMS transport only
JvmMaxHeapSize	Heap size in megabytes	128m	Component restart	Repository directory is <remote></remote>
JvmMaxNativeStackSize	Size of stack in kilobytes	128k	Component restart	Repository directory is <remote></remote>
JvmMinHeapSize	Heap size in megabytes	1m	Component restart	Repository directory is <remote></remote>
Locale	en_US, ja_JP, ko_KR, zh_CN, zh_TW, fr_FR, de_DE, it_IT, es_ES, pt_BR Note: This is a subset of the supported locales.	en_US	Component restart	
LogAtInterchangeEnd	true or false	false	Component restart	
MaxEventCapacity	1-2147483647	2147483647	Dynamic	Repository Directory is <remote></remote>
MessageFileName	Path or filename	InterchangeSystem.txt	Component restart	

Table 18. Summary of standard configuration properties (continued)

Property name	Possible values	Default value	Update method	Notes
MonitorQueue	Any valid queue name	CONNECTORNAME/MONITORQUEUE	Component restart	JMS transport only: DuplicateEvent Elimination must be true
OADAutoRestartAgent	true or false	false	Dynamic	Repository Directory is <remote></remote>
OADMaxNumRetry	A positive number	1000	Dynamic	Repository Directory is <remote></remote>
OADRetryTimeInterval	A positive number in minutes	10	Dynamic	Repository Directory is <remote></remote>
PollEndTime	HH:MM (HH is 0-23, MM is 0-59)	HH:MM	Component restart	
PollFrequency	A positive integer in milliseconds  no (to disable polling)  key (to poll only when the letter p is entered in the connector's Command Prompt window)	10000	Dynamic	
PollQuantity	1-500	1	Agent restart	JMS transport only: Container Managed Events is specified
PollStartTime	HH:MM(HH is 0-23, MM is 0-59)	HH:MM	Component restart	
RequestQueue	Location of metadata repository		Agent restart	Set to <remote></remote>
RequestQueue	Valid JMS queue name	CONNECTORNAME/REQUESTQUEUE	Component restart	Delivery Transport is JMS
ResponseQueue	Valid JMS queue name	CONNECTORNAME/RESPONSEQUEUE	Component restart	Delivery Transport is JMS:
RestartRetryCount	0-99	3	Dynamic	
RestartRetryCount	A sensible positive value in minutes: 1 - 2147483547	1	Dynamic	
SourceQueue	Valid JMS queue name	CONNECTORNAME/SOURCEQUEUE	Agent restart	Only if Delivery Transport is JMS and Container Managed Events is specified
SynchronousRequestQueue	Valid JMS queue name	CONNECTORNAME/ SYNCHRONOUSREQUESTQUEUE	Component restart	Delivery Transport is JMS

Table 18. Summary of standard configuration properties (continued)

Property name	Possible values	Default value	Update method	Notes
SynchronousRequestTimeout	0 - any number (millisecs)	0	Component restart	Delivery Transport is JMS
SynchronousResponseQueue	Valid JMS queue name	CONNECTORNAME/ SYNCHRONOUSRESPONSEQUEUE	Component restart	Delivery Transport is JMS
WireFormat	CwBO	CwBO	Agent restart	

# Standard configuration properties

This section lists and defines each of the standard connector configuration properties.

#### **AdminInQueue**

The queue that is used by the integration broker to send administrative messages to the connector.

The default value is CONNECTORNAME/ADMININQUEUE.

#### **AdminOutQueue**

The queue that is used by the connector to send administrative messages to the integration broker.

The default value is CONNECTORNAME/ADMINOUTQUEUE.

# **AgentConnections**

The AgentConnections property controls the number of ORB connections opened by orb.init[].

By default, the value of this property is set to 1. There is no need to change this default.

# AgentTraceLevel

Level of trace messages for the application-specific component. The default is 0. The connector delivers all trace messages applicable at the tracing level set or lower.

# **ApplicationName**

Name that uniquely identifies the connector's application. This name is used by the system administrator to monitor the WebSphere business integration system environment. This property must have a value before you can run the connector.

# **BrokerType**

Identifies the integration broker that you are using, which is ICS.

# CharacterEncoding

Specifies the character code set used to map from a character (such as a letter of the alphabet, a numeric representation, or a punctuation mark) to a numeric value.

Note: Java-based connectors do not use this property. A C++ connector currently uses the value ascii7 for this property.

By default, a subset of supported character encodings only is displayed in the drop list. To add other supported values to the drop list, you must manually modify the \Data\Std\stdConnProps.xml file in the product directory. For more information, see the appendix on using Connector Configurator Express in this guide.

### ConcurrentEventTriggeredFlows

Determines how many business objects can be concurrently processed by the connector for event delivery. Set the value of this attribute to the number of business objects you want concurrently mapped and delivered. For example, set the value of this property to 5 to cause five business objects to be concurrently processed. The default value is 1.

Setting this property to a value greater than 1 allows a connector for a source application to map multiple event business objects at the same time and deliver them to multiple collaboration instances simultaneously. This speeds delivery of business objects to the integration broker, particularly if the business objects use complex maps. Increasing the arrival rate of business objects to collaborations can improve overall performance in the system.

To implement concurrent processing for an entire flow (from a source application to a destination application), you must:

- Configure the collaboration to use multiple threads by setting its Maximum number of concurrent events property high enough to use multiple threads.
- Ensure that the destination application's application-specific component can process requests concurrently. That is, it must be multi-threaded, or be able to use connector agent parallelism and be configured for multiple processes. Set the Parallel Process Degree configuration property to a value greater than 1.

The ConcurrentEventTriggeredFlows property has no effect on connector polling, which is single-threaded and performed serially.

# **ContainerManagedEvents**

This property allows a JMS-enabled connector with a JMS event store to provide guaranteed event delivery, in which an event is removed from the source queue and placed on the destination queue as a single JMS transaction.

This property only appears if the DeliveryTransport property is set to the value JMS.

The default value is No value.

When ContainerManagedEvents is set to JMS, you must configure the following properties to enable guaranteed event delivery:

- PollQuantity = 1 to 500
- SourceQueue = CONNECTORNAME/SOURCEQUEUE

You must also configure a data handler with the MimeType, DHClass, and DataHandlerConfigMOName (optional) properties. To set those values, use the Data Handler tab in Connector Configurator Express. The fields for the values under the Data Handler tab will be displayed only if you have set ContainerManagedEvents to JMS.

**Note:** When ContainerManagedEvents is set to JMS, the connector does *not* call its pollForEvents() method, thereby disabling that method's functionality.

#### **ControllerStoreAndForwardMode**

Sets the behavior of the connector controller after it detects that the destination application-specific component is unavailable.

If this property is set to true and the destination application-specific component is unavailable when an event reaches ICS, the connector controller blocks the request to the application-specific component. When the application-specific component becomes operational, the controller forwards the request to it.

However, if the destination application's application-specific component becomes unavailable **after** the connector controller forwards a service call request to it, the connector controller fails the request.

If this property is set to false, the connector controller begins failing all service call requests as soon as it detects that the destination application-specific component is unavailable.

The default is true.

#### ControllerTraceLevel

Level of trace messages for the connector controller. The default is  $\theta$ .

### **DeliveryQueue**

Applicable only if DeliveryTransport is JMS.

The queue that is used by the connector to send business objects to the WebSphere InterChange Server Express.

The default value is CONNECTORNAME/DELIVERYQUEUE.

# **DeliveryTransport**

Specifies the transport mechanism for the delivery of events. Possible values are IDL for CORBA IIOP or JMS for Java Messaging Service. The default is IDL.

The connector sends service call requests and administrative messages over CORBA IIOP if the value configured for the DeliveryTransport property is IDL.

#### **JMS**

Enables communication between the connector and client connector framework using Java Messaging Service (JMS).

If you select JMS as the delivery transport, additional JMS properties such as jms.MessageBrokerName, jms.FactoryClassName, jms.Password, and jms.UserName, appear in Connector Configurator Express. The first two of these properties are required for this transport.

**Important:** There may be a memory limitation if you use the JMS transport mechanism for a connector running on WebSphere InterChange Server Express.

In this environment, you may experience difficulty starting both the connector controller (on the server side) and the connector (on the client side) due to memory use within the WebSphere MQ client.

### **DuplicateEventElimination**

When you set this property to true, a JMS-enabled connector can ensure that duplicate events are not delivered to the delivery queue. To use this feature, the connector must have a unique event identifier set as the business object's ObjectEventId attribute in the application-specific code. This is done during connector development.

This property can also be set to false.

Note: When DuplicateEventElimination is set to true, you must also configure the MonitorQueue property to enable guaranteed event delivery.

### **EnableOidForFlowMonitoring**

When you set this property to true, the adapter framework will mark the incoming ObjectEventId as a foreign key for the purpose of flow monitoring.

The default is false.

#### **FaultQueue**

If the connector experiences an error while processing a message then the connector moves the message to the queue specified in this property, along with a status indicator and a description of the problem.

The default value is CONNECTORNAME/FAULTQUEUE.

# JvmMaxHeapSize

The maximum heap size for the agent (in megabytes).

The default value is 128m.

#### JvmMaxNativeStackSize

The maximum native stack size for the agent (in kilobytes).

The default value is 128k.

# **JvmMinHeapSize**

The minimum heap size for the agent (in megabytes).

The default value is 1m.

### jms.FactoryClassName

Specifies the class name to instantiate for a JMS provider. You must set this connector property when you choose JMS as your delivery transport mechanism (DeliveryTransport).

The default is CxCommon.Messaging.jms.IBMMQSeriesFactory.

### jms.MessageBrokerName

Specifies the broker name to use for the JMS provider. You *must* set this connector property when you choose JMS as your delivery transport mechanism (see DeliveryTransport).

The default is crossworlds.queue.manager.

### jms.NumConcurrentRequests

Specifies the maximum number of concurrent service call requests that can be sent to a connector at the same time. Once that maximum is reached, new service calls block and wait for another request to complete before proceeding.

The default value is 10.

### jms.Password

Specifies the password for the JMS provider. A value for this property is optional.

There is no default.

### jms.UserName

Specifies the user name for the JMS provider. A value for this property is optional.

There is no default.

#### Locale

Specifies the language code, country or territory, and, optionally, the associated character code set. The value of this property determines such cultural conventions as collation and sort order of data, date and time formats, and the symbols used in monetary specifications.

A locale name has the following format:

 $ll\_TT.codeset$ 

where:

ll a two-character language code (usually in lower

case)

a two-letter country or territory code (usually in

upper case)

codeset the name of the associated character code set; this

portion of the name is often optional.

By default, only a subset of supported locales appears in the drop list. To add other supported values to the drop list, you must manually modify the \Data\Std\stdConnProps.xml file in the product directory. For more information, see the appendix on using Connector Configurator Express in this guide.

The default value is en\_US. If the connector has not been globalized, the only valid value for this property is en\_US. To determine whether a specific connector has been globalized, see the connector version list on these websites:

http://www.ibm.com/software/websphere/wbiadapters/infocenter, or http://www.ibm.com/websphere/integration/wicserver/infocenter

### LogAtInterchangeEnd

Specifies whether to log errors to the integration broker's log destination. Logging to the broker's log destination also turns on e-mail notification, which generates e-mail messages for the MESSAGE\_RECIPIENT specified in the InterchangeSystem.cfg file when errors or fatal errors occur.

For example, when a connector loses its connection to its application, if LogAtInterChangeEnd is set to true, an e-mail message is sent to the specified message recipient. The default is false.

### **MaxEventCapacity**

The maximum number of events in the controller buffer. This property is used by flow control.

The value can be a positive integer between 1 and 2147483647. The default value is 2147483647.

### MessageFileName

The name of the connector message file. The standard location for the message file is \connectors\messages. Specify the message filename in an absolute path if the message file is not located in the standard location.

If a connector message file does not exist, the connector uses InterchangeSystem.txt as the message file. This file is located in the product directory.

**Note:** To determine whether a specific connector has its own message file, see the individual adapter user guide.

#### **MonitorQueue**

The logical queue that the connector uses to monitor duplicate events. It is used only if the DeliveryTransport property value is JMS and DuplicateEventElimination is set to TRUE.

The default value is CONNECTORNAME/MONITORQUEUE

# **OADAutoRestartAgent**

Specifies whether the connector uses the automatic and remote restart feature. This feature uses the MQ-triggered Object Activation Daemon (OAD) to restart the connector after an abnormal shutdown, or to start a remote connector from System Monitor.

This property must be set to true to enable the automatic and remote restart feature. For information on how to configure the MQ-triggered OAD feature, see the *Installation Guide for Windows*.

The default value is false.

# **OADMaxNumRetry**

Specifies the maximum number of times that the MQ-triggered OAD automatically attempts to restart the connector after an abnormal shutdown. The OADAutoRestartAgent property must be set to true for this property to take effect.

The default value is 1000.

# **OADRetryTimeInterval**

Specifies the number of minutes in the retry-time interval for the MQ-triggered OAD. If the connector agent does not restart within this retry-time interval, the connector controller asks the OAD to restart the connector agent again. The OAD repeats this retry process as many times as specified by the OADMaxNumRetry property. The OADAutoRestartAgent property must be set to true for this property to take effect.

The default is 10.

#### **PollEndTime**

Time to stop polling the event queue. The format is HH:MM, where HH represents 0-23 hours, and MM represents 0-59 seconds.

You must provide a valid value for this property. The default value is HH:MM, but must be changed.

# **PollFrequency**

The amount of time between polling actions. Set PollFrequency to one of the following values:

- The number of milliseconds between polling actions.
- The word key, which causes the connector to poll only when you type the letter p in the connector's Command Prompt window. Enter the word in lowercase.
- The word no, which causes the connector not to poll. Enter the word in lowercase.

The default is 10000.

**Important:** Some connectors have restrictions on the use of this property. To determine whether a specific connector does, see the installing and configuring chapter of its adapter guide.

# **PollQuantity**

Designates the number of items from the application that the connector should poll for. If the adapter has a connector-specific property for setting the poll quantity, the value set in the connector-specific property will override the standard property value.

#### **PollStartTime**

The time to start polling the event queue. The format is HH:MM, where HH represents 0-23 hours, and MM represents 0-59 seconds.

You must provide a valid value for this property. The default value is HH:MM, but must be changed.

# RequestQueue

The queue that is used by WebSphere InterChange Server Express to send business objects to the connector.

The default value is CONNECTOR/REQUESTQUEUE.

# RepositoryDirectory

The location of the repository from which the connector reads the XML schema documents that store the meta-data for business object definitions.

This value must be set to <REMOTE> because the connector obtains this information from the InterChange Server Express repository.

# ResponseQueue

Applicable only if DeliveryTransport is JMS.

Designates the JMS response queue, which delivers a response message from the connector framework to the integration broker. WebSphere InterChange Server Express sends the request and waits for a response message in the JMS response queue.

## RestartRetryCount

Specifies the number of times the connector attempts to restart itself. When used for a parallel connector, specifies the number of times the master connector application-specific component attempts to restart the slave connector application-specific component.

The default is 3.

# RestartRetryInterval

Specifies the interval in minutes at which the connector attempts to restart itself. When used for a parallel connector, specifies the interval at which the master connector application-specific component attempts to restart the slave connector application-specific component. Possible values ranges from 1 to 2147483647.

The default is 1.

## SourceQueue

Applicable only if DeliveryTransport is JMS and ContainerManagedEvents is specified.

Designates the JMS source queue for the connector framework in support of guaranteed event delivery for JMS-enabled connectors that use a JMS event store. For further information, see "ContainerManagedEvents" on page 94

The default value is CONNECTOR/SOURCEQUEUE.

# **SynchronousRequestQueue**

Applicable only if DeliveryTransport is JMS.

Delivers request messages that require a synchronous response from the connector framework to the broker. This queue is necessary only if the connector uses synchronous execution. With synchronous execution, the connector framework sends a message to the SynchronousRequestQueue and waits for a response back from the broker on the SynchronousResponseQueue. The response message sent to the connector bears a correlation ID that matches the ID of the original message.

The default is CONNECTORNAME/SYNCHRONOUSREQUESTQUEUE

# SynchronousResponseQueue

Applicable only if DeliveryTransport is JMS.

Delivers response messages sent in reply to a synchronous request from the broker to the connector framework. This queue is necessary only if the connector uses synchronous execution.

The default is CONNECTORNAME/SYNCHRONOUSRESPONSEQUEUE

# SynchronousRequestTimeout

Applicable only if DeliveryTransport is JMS.

Specifies the time in minutes that the connector waits for a response to a synchronous request. If the response is not received within the specified time, then the connector moves the original synchronous request message into the fault queue along with an error message.

The default value is 0.

#### WireFormat

This is the message format on the transport. The setting isCwB0.

# **Appendix B. Connector Configurator Express**

This appendix describes how to use Connector Configurator Express to set configuration property values for your adapter.

The topics covered in this appendix are:

- "Overview of Connector Configurator Express" on page 103
- "Starting Connector Configurator Express" on page 104
- "Creating a connector-specific property template" on page 104
- "Creating a new configuration file" on page 107
- "Setting the configuration file properties" on page 109
- "Using Connector Configurator Express in a globalized environment" on page 114

# **Overview of Connector Configurator Express**

Connector Configurator Express allows you to configure the connector component of your adapter for use with WebSphere InterChange Server Express.

You use Connector Configurator Express to:

- Create a **connector-specific property template** for configuring your connector.
- Create a **connector configuration file**; you must create one configuration file for each connector you install.
- Set properties in a configuration file.
   You may need to modify the default values that are set for properties in the connector templates. You must also designate supported business object definitions and maps for use with collaborations as well as specify messaging, logging and tracing, and data handler parameters, as required.

Connector configuration properties include both standard configuration properties (the properties that all connectors have) and connector-specific properties (properties that are needed by the connector for a specific application or technology).

Because **standard properties** are used by all connectors, you do not need to define those properties from scratch; Connector Configurator Express incorporates them into your configuration file as soon as you create the file. However, you do need to set the value of each standard property in Connector Configurator Express.

The range of standard properties may not be the same for all brokers and all configurations. Some properties are available only if other properties are given a specific value. The Standard Properties window in Connector Configurator Express will show the properties available for your particular configuration.

For **connector-specific properties**, however, you need first to define the properties and then set their values. You do this by creating a connector-specific property template for your particular adapter. There may already be a template set up in your system, in which case, you simply use that. If not, follow the steps in "Creating a new template" on page 105 to set up a new one.

© Copyright IBM Corp. 2004

Note: Connector Configurator Express runs only in a Windows environment. If you are running the connector in another environment, use Connector Configurator Express in Windows to modify the configuration file and then copy the file to the other environment.

# Starting Connector Configurator Express

You can start and run Connector Configurator Express in either of two modes:

- Independently, in stand-alone mode
- From System Manager

# Running Configurator Express in stand-alone mode

You can run Connector Configurator Express independently and work with connector configuration files, irrespective of your broker.

To do so:

- From Start>Programs, click IBM WebSphere Business Integration Server **Express> Toolset Express> Development> Connector Configurator Express.**
- Select File>New>Configuration File.

You may choose to run Connector Configurator Express independently to generate the file, and then connect to System Manager to save it in a System Manager project (see "Completing a configuration file" on page 109.)

# **Running Configurator Express from System Manager**

You can run Connector Configurator Express from System Manager.

To run Connector Configurator Express:

- 1. Open the System Manager.
- 2. In the System Manager window, expand the Integration Component Libraries icon and highlight Connectors.
- 3. From the System Manager menu bar, click Tools>Connector Configurator Express. The Connector Configurator Express window opens and displays a **New Connector** dialog box.

To edit an existing configuration file:

- 1. In the System Manager window, select any of the configuration files listed in the Connector folder and right-click on it.
- Click the Standard Properties tab to see which properties are included in this configuration file.

# Creating a connector-specific property template

To create a configuration file for your connector, you need a connector-specific property template as well as the system-supplied standard properties.

You can create a brand-new template for the connector-specific properties of your connector, or you can use an existing file as the template.

- To create a new template, see "Creating a new template" on page 105.
- To use an existing file, simply modify an existing template and save it under the new name.

## Creating a new template

This section describes how you create properties in the template, define general characteristics and values for those properties, and specify any dependencies between the properties. Then you save the template and use it as the base for creating a new connector configuration file.

To create a template:

- 1. Click File>New>Connector-Specific Property Template.
- 2. The **Connector-Specific Property Template** dialog box appears, with the following fields:
  - Template, and Name

Enter a unique name that identifies the connector, or type of connector, for which this template will be used. You will see this name again when you open the dialog box for creating a new configuration file from a template.

- Old Template, and Select the Existing Template to Modify
   The names of all currently available templates are displayed in the Template Name display.
- To see the connector-specific property definitions in any template, select that
  template's name in the **Template Name** display. A list of the property
  definitions contained in that template will appear in the **Template Preview**display. You can use an existing template whose property definitions are
  similar to those required by your connector as a starting point for your
  template.
- 3. Select a template from the **Template Name** display, enter that template name in the **Find Name** field (or highlight your selection in **Template Name**), and click **Next**.

If you do not see any template that displays the connector-specific properties used by your connector, you will need to create one.

### Specifying general characteristics

When you click **Next** to select a template, the **Properties - Connector-Specific Property Template** dialog box appears. The dialog box has tabs for General characteristics of the defined properties and for Value restrictions. The General display has the following fields:

· General:

Property Type Updated Method Description

• Flags
Standard flags

• Custom Flag Flag

After you have made selections for the general characteristics of the property, click the **Value** tab.

### Specifying values

The **Value** tab enables you to set the maximum length, the maximum multiple values, a default value, or a value range for the property. It also allows editable values. To do so:

1. Click the **Value** tab. The display panel for Value replaces the display panel for General.

- 2. Select the name of the property in the **Edit properties** display.
- 3. In the fields for Max Length and Max Multiple Values, make any changes. The changes will not be accepted unless you also open the Property Value dialog box for the property, described in the next step.
- 4. Right-click the box in the top left-hand corner of the value table and click Add. A **Property Value** dialog box appears. Depending on the property type, the dialog box allows you to enter either a value, or both a value and range. Enter the appropriate value or range, and click **OK**.
- 5. The Value panel refreshes to display any changes you made in Max Length and Max Multiple Values. It displays a table with three columns:

The Value column shows the value that you entered in the Property Value dialog box, and any previous values that you created.

The **Default Value** column allows you to designate any of the values as the

The Value Range shows the range that you entered in the Property Value dialog box.

After a value has been created and appears in the grid, it can be edited from within the table display. To make a change in an existing value in the table, select an entire row by clicking on the row number. Then right-click in the Value field and click Edit Value.

### Setting dependencies

When you have made your changes to the General and Value tabs, click Next. The Dependencies - Connector-Specific Property Template dialog box appears.

A dependent property is a property that is included in the template and used in the configuration file *only if* the value of another property meets a specific condition. For example, PollQuantity appears in the template only if JMS is the transport mechanism and DuplicateEventElimination is set to True. To designate a property as dependent and to set the condition upon which it depends, do this:

- 1. In the **Available Properties** display, select the property that will be made dependent.
- 2. In the **Select Property** field, use the drop-down menu to select the property that will hold the conditional value.
- 3. In the **Condition Operator** field, select one of the following:
  - == (equal to)
  - != (not equal to)
  - > (greater than)
  - < (less than)
  - >= (greater than or equal to)
  - <=(less than or equal to)
- 4. In the Conditional Value field, enter the value that is required in order for the dependent property to be included in the template.
- 5. With the dependent property highlighted in the Available Properties display, click an arrow to move it to the **Dependent Property** display.
- 6. Click Finish. Connector Configurator Express stores the information you have entered as an XML document, under \data\app in the\bin directory where you have installed Connector Configurator Express.

# Creating a new configuration file

You create a connector configuration file from a connector-specific template or by modifying an existing configuration file.

# Creating a configuration file from a connector-specific template

Once a connector-specific template has been created, you can use it to create a configuration file:

- 1. Click File>New>Connector Configuration.
- 2. The New Connector dialog box appears, with the following fields:
  - Name

Enter the name of the connector. Names are case-sensitive. The name you enter must be unique, and must be consistent with the file name for a connector that is installed on the system.

**Important:** Connector Configurator Express does not check the spelling of the name that you enter. You must ensure that the name is

System Connectivity

The default broker is ICS. You cannot change this value.

• Select Connector-Specific Property Template

Type the name of the template that has been designed for your connector. The available templates are shown in the **Template Name** display. When you select a name in the Template Name display, the **Property Template Preview** display shows the connector-specific properties that have been defined in that template.

Select the template you want to use and click **OK**.

- 3. A configuration screen appears for the connector that you are configuring. The title bar shows the integration broker and connector names. You can fill in all the field values to complete the definition now, or you can save the file and complete the fields later.
- 4. To save the file, click **File>Save>To File** or **File>Save>To Project**. To save to a project, System Manager must be running.

If you save as a file, the **Save File Connector** dialog box appears. Choose \*.cfg as the file type, verify in the File Name field that the name is spelled correctly and has the correct case, navigate to the directory where you want to locate the file, and click **Save**. The status display in the message panel of Connector Configurator Express indicates that the configuration file was successfully created.

**Important:** The directory path and name that you establish here must match the connector configuration file path and name that you supply in the startup file for the connector.

5. To complete the connector definition, enter values in the fields for each of the tabs of the Connector Configurator Express window, as described later in this chapter.

# Using an existing file

To use an existing file to configure a connector, you must open the file in Connector Configurator Express, revise the configuration, and then save the file as a configuration file (\*.cfg).

You may have an existing file available in one or more of the following formats:

- A connector definition file.
   This is a text file that lists properties and applicable default values for a specific connector. Some connectors include such a file in a \repository directory in their delivery package (the file typically has the extension .txt; for example, CN\_XML.txt for the XML connector).
- An InterChange Server Express repository file.
   Definitions used in a previous InterChange Server Express implementation of the connector may be available to you in a repository file that was used in the configuration of that connector. Such a file typically has the extension .in or .out.
- A previous configuration file for the connector.
   Such a file typically has the extension \*.cfg.

Although any of these file sources may contain most or all of the connector-specific properties for your connector, the connector configuration file will not be complete until you have opened the file and set properties, as described later in this chapter.

To use an existing file to configure a connector, you must open the file in Connector Configurator Express, revise the configuration, and then resave the file.

Follow these steps to open a \*.txt, \*.cfg or \*.in file from a directory:

- 1. In Connector Configurator Express, click File>Open>From File.
- 2. In the **Open File Connector** dialog box, select one of the following file types to see the available files:
  - Configuration (\*.cfg)
  - InterChange Server Express Repository (\*.in, \*.out)
     Choose this option if a repository file was used to configure the connector. A repository file may include multiple connector definitions, all of which will appear when you open the file.
  - All files (\*.\*)
     Choose this option if a \*.txt file was delivered in the adapter package for the connector, or if a definition file is available under another extension.
- 3. In the directory display, navigate to the appropriate connector definition file, select it, and click **Open**.

Follow these steps to open a connector configuration from a System Manager project:

- 1. Start System Manager. A configuration can be opened from or saved to System Manager only if System Manager has been started.
- 2. Start Connector Configurator Express.
- 3. Click File>Open>From Project.

# Completing a configuration file

When you open a configuration file or a connector from a project, the Connector Configurator Express window displays the configuration screen, with the current attributes and values.

Connector Configurator Express requires values for properties described in the following sections:

- "Setting standard connector properties"
- "Setting application-specific configuration properties" on page 110
- "Specifying supported business object definitions" on page 111
- "Associated maps" on page 112
- "Setting trace/log file values" on page 113

**Note:** For connectors that use JMS messaging, an additional category may display, for special configuration of data handlers that convert the data to business objects. For further information, see "Data handlers" on page 114.

# Setting the configuration file properties

When you create and name a new connector configuration file, or when you open an existing connector configuration file, Connector Configurator Express displays a configuration screen with tabs for the categories of required configuration values.

Standard properties differ from connector-specific properties as follows:

- Standard properties of a connector are shared by both the application-specific component of a connector and its broker component. All connectors have the same set of standard properties. These properties are described in Appendix A of each adapter guide. You can change some but not all of these values.
- Application-specific properties apply only to the application-specific component
  of a connector, that is, the component that interacts directly with the application.
  Each connector has application-specific properties that are unique to its
  application. Some of these properties provide default values and some do not;
  you can modify some of the default values. The installation and configuration
  chapters of each adapter guide describe the application-specific properties and
  the recommended values.

The fields for **Standard Properties** and **Connector-Specific Properties** are color-coded to show which are configurable:

- A field with a grey background indicates a standard property. You can change the value but cannot change the name or remove the property.
- A field with a white background indicates an application-specific property. These
  properties vary according to the specific needs of the application or connector.
  You can change the value and delete these properties.
- You can configure Value fields.
- The **Update Method** displayed for each property indicates whether a component or agent restart is necessary to activate changed values.

# Setting standard connector properties

To change the value of a standard property:

- 1. Click in the field whose value you want to set.
- 2. Either enter a value, or select one from the drop-down menu if it appears.

- 3. After entering all the values for the standard properties, you can do one of the following:
  - To discard the changes, preserve the original values, and exit Connector Configurator Express, click File>Exit (or close the window), and click No when prompted to save changes.
  - To enter values for other categories in Connector Configurator Express, select the tab for the category. The values you enter for **Standard Properties** (or any other category) are retained when you move to the next category. When you close the window, you are prompted to either save or discard the values that you entered in all the categories as a whole.
  - To save the revised values, click File>Exit (or close the window) and click
    Yes when prompted to save changes. Alternatively, click Save>To File from
    either the File menu or the toolbar.

## Setting application-specific configuration properties

For application-specific configuration properties, you can add or change property names, configure values, delete a property, and encrypt a property. The default property length is 255 characters.

- Right-click in the top left portion of the grid. A pop-up menu bar will appear. Click Add to add a property. To add a child property, right-click on the parent row number and click Add child.
- 2. Enter a value for the property or child property.
- 3. To encrypt a property, select the **Encrypt** box.
- 4. Choose to save or discard changes, as described for "Setting standard connector properties" on page 109.

The Update Method displayed for each property indicates whether a component or agent restart is necessary to activate changed values.

**Important:** Changing a preset application-specific connector property name may cause a connector to fail. Certain property names may be needed by the connector to connect to an application or to run properly.

#### **Encryption for connector properties**

Application-specific properties can be encrypted by selecting the **Encrypt** check box in the **Edit Property** window. To decrypt a value, click to clear the **Encrypt** check box, enter the correct value in the **Verification** dialog box, and click **OK**. If the entered value is correct, the value is decrypted and displays.

The adapter user guide for each connector contains a list and description of each property and its default value.

If a property has multiple values, the **Encrypt** check box will appear for the first value of the property. When you select **Encrypt**, all values of the property will be encrypted. To decrypt multiple values of a property, click to clear the **Encrypt** check box for the first value of the property, and then enter the new value in the **Verification** dialog box. If the input value is a match, all multiple values will decrypt.

#### Update method

Refer to the descriptions of update methods found in the *Standard configuration* properties for connectors appendix, under "Setting and updating property values" on page 89.

Connector properties are almost all static and the **Update Method** is Component restart. For changes to take effect, you must restart the connector after saving the revised connector configuration file.

## Specifying supported business object definitions

Use the **Supported Business Objects** tab in Connector Configurator Express to specify the business objects that the connector will use. You must specify both generic business objects and application-specific business objects, and you must specify associations for the maps between the business objects.

For you to specify a supported business object, the business objects and their maps must exist in the system. Business object definitions, including those for data handler meta-objects, and map definitions should be saved into Integration Component Library (ICL) projects. For more information on ICL projects, see the *User Guide for WebSphere Business Integration Server Express*.

**Note:** Some connectors require that certain business objects be specified as supported in order to perform event notification or additional configuration (using meta-objects) with their applications. For more information, see the chapter on business objects in this guide as well as the *Business Object Development Guide*.

To specify that a business object definition is supported by the connector, or to change the support settings for an existing business object definition, click the **Supported Business Objects** tab and use the following fields.

# **Business object name**

To designate that a business object definition is supported by the connector, with System Manager running:

- 1. Click an empty field in the **Business Object Name** list. A drop-down list displays, showing all the business object definitions that exist in the System Manager project.
- 2. Click on a business object to add it.
- 3. Set the **Agent Support** (described below) for the business object.
- 4. In the File menu of the Connector Configurator Express window, click **Save to Project**. The revised connector definition, including designated support for the added business object definition, is saved to the project in System Manager.

To delete a business object from the supported list:

- 1. To select a business object field, click the number to the left of the business object.
- 2. From the **Edit** menu of the Connector Configurator Express window, click **Delete Row**. The business object is removed from the list display.
- 3. From the File menu, click Save to Project.

Deleting a business object from the supported list changes the connector definition and makes the deleted business object unavailable for use in this implementation of this connector. It does not affect the connector code, nor does it remove the business object definition itself from System Manager.

# **Agent support**

If a business object has Agent Support, the system will attempt to use that business object for delivering data to an application via the connector agent.

Typically, application-specific business objects for a connector are supported by that connector's agent, but generic business objects are not.

To indicate that the business object is supported by the connector agent, check the Agent Support box. The Connector Configurator Express window does not validate your Agent Support selections.

### Maximum transaction level

The maximum transaction level for a connector is the highest transaction level that the connector supports.

For most connectors, Best Effort is the only possible choice.

You must restart the server for changes in transaction level to take effect.

# Associated maps

Each connector supports a list of business object definitions and their associated maps that are currently active in InterChange Server Express. This list appears when you select the Associated Maps tab.

The list of business objects contains the application-specific business object which the agent supports and the corresponding generic object that the controller sends to the subscribing collaboration. The association of a map determines which map will be used to transform the application-specific business object to the generic business object or the generic business object to the application-specific business object.

If you are using maps that are uniquely defined for specific source and destination business objects, the maps will already be associated with their appropriate business objects when you open the display, and you will not need (or be able) to change them.

If more than one map is available for use by a supported business object, you will need to explicitly bind the business object with the map that it should use.

The **Associated Maps** tab displays the following fields:

#### Business Object Name

These are the business objects supported by this connector, as designated in the Supported Business Objects tab. If you designate additional business objects under the Supported Business Objects tab, they will be reflected in this list after you save the changes by choosing Save to Project from the File menu of the Connector Configurator Express window.

#### Associated Maps

The display shows all the maps that have been installed to the system for use with the supported business objects of the connector. The source business object for each map is shown to the left of the map name, in the Business Object Name display.

#### Explicit

In some cases, you may need to explicitly bind an associated map. Explicit binding is required only when more than one map exists for a particular supported business object. When InterChange Server Express boots, it tries to automatically bind a map to each supported business object for each connector.

If more than one map takes as its input the same business object, the server attempts to locate and bind one map that is the superset of the others.

If there is no map that is the superset of the others, the server will not be able to bind the business object to a single map, and you will need to set the binding explicitly.

To explicitly bind a map:

- 1. In the Explicit column, place a check in the check box for the map you want
- 2. Select the map that you intend to associate with the business object.
- 3. In the File menu of the Connector Configurator Express window, click Save to Project.
- 4. Deploy the project to InterChange Server Express.
- 5. Reboot the server for the changes to take effect.

#### Resources

The Resource tab allows you to set a value that determines whether and to what extent the connector agent will handle multiple processes concurrently, using connector agent parallelism.

Not all connectors support this feature. If you are running a connector agent that was designed in Java to be multi-threaded, you are advised not to use this feature, since it is usually more efficient to use multiple threads than multiple processes.

# Setting trace/log file values

When you open a connector configuration file or a connector definition file, Connector Configurator Express uses the logging and tracing values of that file as default values. You can change those values in Connector Configurator Express.

To change the logging and tracing values:

- 1. Click the **Trace/Log Files** tab.
- 2. For either logging or tracing, you can choose to write messages to one or both of the following:
  - To console (STDOUT): Writes logging or tracing messages to the STDOUT display.

**Note:** You can only use the STDOUT option from the **Trace/Log Files** tab for connectors running on the Windows platform.

To File:

Writes logging or tracing messages to a file that you specify. To specify the file, click the directory button (ellipsis), navigate to the preferred location, provide a file name, and click Save. (If your connector is not running on the Windows platform on which you have installed Connector Configurator Express, you must first map a drive to a location on the system where you want the file. ) Logging or tracing message are written to the file and location that you specify.

Note: Both logging and tracing files are simple text files. You can use the file extension that you prefer when you set their file names. For tracing files, however, it is advisable to use the extension .trace rather than .trc, to avoid confusion with other files that might reside on the system. For logging files, .log and .txt are typical file extensions.

### **Data handlers**

The data handlers section is available for configuration only if you have designated a value of JMS for DeliveryTransport and a value of JMS for ContainerManagedEvents. Adapters that make use of the guaranteed event delivery enable this tab.

See the descriptions under ContainerManagedEvents in the Standard Properties appendix for values to use for these properties.

# Saving your configuration file

After you have created the configuration file and set its properties, you need to deploy it to the correct location for your connector. Save the configuration in an ICL project, and use System Manager to load the file into InterChange Server Express.

The file is saved as an XML document. You can save the XML document in three ways:

- From System Manager, as a file with a \*.con extension in an Integration Component Library, or
- In a directory that you specify.
- In stand-alone mode, as a file with a \*.cfg extension in a directory folder.

For details about using projects in System Manager, and for further information about deployment, see the *User Guide for IBM WebSphere Business Integration Server Express*.

# Completing the configuration

After you have created a configuration file for a connector and modified it, make sure that the connector can locate the configuration file when the connector starts up.

To do so, open the startup file used for the connector, and verify that the location and file name used for the connector configuration file match exactly the name you have given the file and the directory or path where you have placed it.

# Using Connector Configurator Express in a globalized environment

Connector Configurator Express is globalized and can handle character conversion between the configuration file and the integration broker. Connector Configurator Express uses native encoding. When it writes to the configuration file, it uses UTF-8 encoding.

Connector Configurator Express supports non-English characters in:

- All value fields
- Log file and trace file path (specified in the Trace/Log files tab)

The drop list for the CharacterEncoding and Locale standard configuration properties displays only a subset of supported values. To add other values to the drop list, you must manually modify the \Data\Std\stdConnProps.xml file in the product directory.

For example, to add the locale en\_GB to the list of values for the Locale property, open the stdConnProps.xml file and add the line in boldface type below:

```
<Property name="Locale"</pre>
isRequired="true"
updateMethod="component restart">
                  <ValidType>String</ValidType>
              <ValidValues>
                                     <Value>ja JP</Value>
                                     <Value>ko KR</Value>
                                     <Value>zh CN</Value>
                                     <Value>zh_TW</Value>
                                     <Value>fr_FR</Value>
                                     <Value>de_DE</Value>
<Value>it_IT
<Value>es_ES</value>
<Value>es_ES</value>
                                     <Value>pt_BR</Value>
                                     <Value>en_US</Value>
                                     <Value>en_GB</Value>
                       <DefaultValue>en_US</DefaultValue>
              </ValidValues>
    </Property>
```

# Appendix C. About sample business objects and stored procedures

This chapter describes the sample business objects and stored procedures included with the IBM WebSphere Business Integration Server Express for Oracle Applications. Use the samples as models for developing custom business objects for Oracle applications. The samples are based on the standard schema for Oracle 11i Applications.

## Overview of stored procedures

When processing business object requests, the connector uses stored procedures to invoke APIs that operate on the data present in the interface tables to perform the required operations on the application base tables. These required operations are insert, update, and delete. A stored procedure is a schema object that encapsulates a set of operations that the connector performs on an object in the Oracle application database.

The connector calls stored procedures under the following circumstances:

- Before processing a business object, to perform preparatory operational processes
- After processing a business object, to perform post-operational processes
- To perform a set of operations on a business object instead of using a simple INSERT, UPDATE, RETRIEVE, or DELETE statement

**Note:** For event notification, the connector uses triggers on the application base tables to generate event business objects. Stored procedures are not used for event notification.

Included with the connector are sample business objects and wrapper stored procedures that demonstrate how to invoke concurrent programs and APIs using the connector's stored procedure functionality. Table 19 lists the sample business objects and their corresponding wrapper stored procedures.

Table 19. Sample business objects and wrapper stored procedures

Sample business objects	Wrapper stored procedure
BO_ORACLEAPPS_CUSTINTERFACE	CW_CUSTOMER_INTERFACE
BO_ORACLEAPPS_CUSTRETRIEVE	Not applicable. This object is based on views.
BO_ORACLEAPPS_ITEMINTERFACE	CW_ITEM_INTERFACE
BO_ORACLEAPPS_ITEMRETRIEVE	Not applicable. This object is based on views.
BO_ORACLEAPPS_ORDER	CW_PUBLIC_API_PROCESS_ORDER
BO_ORACLEAPPS_ORDERRETRIEVE	Not applicable. This object is based on views.

The sample wrapper stored procedures CW\_CUSTOMER\_INTERFACE and CW\_ITEM\_INTERFACE contain logic to call the concurrent program. The parameters required to run the concurrent program can be taken from the business object or can be found in the wrapper stored procedures. The sample stored procedures take their parameters from attributes in the business objects.

The sample business objects and wrapper stored procedures are located in Appendix D, "Business object and stored procedure samples," on page 121

© Copyright IBM Corp. 2004 117

## **Customer business object**

In Oracle, some of the Receivables objects have been modified, and a new schema, HZ, has been added. Customer data is now stored in the HZ tables. Views such as RA CUSTOMERS and RA ADDRESSES are built on these HZ tables.

Customer and related business objects such as Address, Contacts, Sites, and Site\_Usage can be maintained by using either the HZ tables or the Customer Interface. The sample business object BO\_ORACLEAPPS\_CUSTINTERFACE for Oracle uses the Customer Interface to maintain data in the application.

The Customer Interface includes the following five tables:

RA\_CUSTOMER\_INTERFACE
RA\_CUSTOMER\_PROFILES\_INTERFACE
RA\_CONTACT\_PHONES\_INTERFACE
RA\_CUSTOMER\_BANKS\_INTERFACE
RA\_CUST\_PAY\_METHOD\_INTERFACE

The Customer business object is hierarchical. Customer details, addresses, and sites details are inserted into the RA\_CUSTOMER\_INTERFACE table. The details of profile, contact details, bank details, and payment methods are inserted into the RA\_CUSTOMER\_PROFILES\_INTERFACE, RA\_CONTACT\_PHONES\_INTERFACE, RA\_CUSTOMER\_BANKS\_INTERFACE, and RA\_CUST\_PAY\_METHOD\_INTERFACE tables.

Once data has been inserted into the Customer Interface tables, the Customer Interface concurrent program must be run to import the customer data into the HZ tables. Three options are available for running the Customer Interface concurrent program:

- The application administrator can run the program manually.
- The application administrator can schedule the program to run at set intervals using the scheduling feature in Oracle.
- A wrapper stored procedure can be written to invoke the concurrent program
  each time data is inserted into the Customer Interface tables. The sample
  wrapper stored procedure CW CUSTOMER INTERFACE provides an example of this.

The Customer Interface concurrent program generates log and out files that detail the customers imported into the Oracle application. The log and out files also contain error messages generated in the event that the interface table data conflicts with the Receivables setup. Check your specific Oracle installation to determine the directory where the log and out files are written.

**Note:** Because the concurrent program is used to import data into the HZ tables, key values are not returned.

The Customer Interface allows only Create and Update operations. Create and Update operations are both performed using the Create verb. Delete is not supported through the Customer Interface. However, a logical delete can be performed by updating the customer status to "Inactive". Retrieve operations must use either the base tables or a view defined on the base tables. The sample business object BO\_ORACLEAPPS\_CUSTRETRIEVE supports Retrieve operations based on the interface tables.

# Inventory item business object

The sample Item business object for the connector populates data directly into the MTL\_SYSTEM\_ITEM base table. The sample Item business object, which is hierarchical, uses the Item Interface tables. The following three tables must be populated in the Item Interface:

- MTL\_SYSTEM\_ITEMS\_INTERFACE—holds information about Item
- MTL ITEM REVISIONS INTERFACE—holds information required for revision control
- MTL\_ITEM\_CATEGORIES\_INTERFACE—holds all the details of item categories

After data has been inserted into the Item Interface tables, the Item Interface concurrent program must be run to import the data into the application tables. Three options are available for running the Item Interface concurrent program:

- The application administrator can run the program manually.
- The application administrator can schedule the program to run at set intervals using the scheduling feature in Oracle.
- A wrapper stored procedure can be written to invoke the concurrent program
  each time data is inserted into the Item Interface tables. The sample wrapper
  stored procedure CW\_ITEM\_INTERFACE provides an example of this.

The interface table MTL\_INTERFACE\_ERRORS stores any error messages that are generated when the Item concurrent program runs. When an error occurs, the application administrator must correct the error and remove the error record from the MTL\_INTERFACE\_ERRORS table before restarting the concurrent program.

**Note:** Because the concurrent program is used to import data in to the HZ tables, key values are not returned.

The Item Interface tables support Create and Update operations only. Create and Update operations both use the Create verb. Retrieve operations must use either the base tables or a view defined on the base tables. The sample business object Item\_B0 supports Retrieve and Delete operations based on the interface tables. An Item can be deleted only if it is not used in any transactions. Otherwise, you must perform a logical delete by setting the status of the item to "Inactive".

# Order business object

In the sample Order business object for the connector, data is populated into the following S0 interface tables

- so headers interface all
- so lines interface all
- so line details interface
- so price adjustments interface
- · so sales credits interface.

The user runs the Import Order concurrent program to import the orders into the application.

In Oracle, Sales orders can be imported using interface tables and Order APIs. Oracle provides the following interface tables for order:

- OE ACTIONS IFACE ALL
- OE\_CREDITS\_IFACE\_ALL

- OE HEADERS IFACE ALL
- OE\_LINES\_IFACE\_ALL
- OE\_PRICE\_ADJS\_IFACE\_ALL
- OE\_PRICE\_ATTS\_IFACE\_ALL

The sample Order business object is designed to use the Oracle API. Oracle provides an API for each order record in the <code>OE\_Order\_Pub</code> package. These APIs cannot be accessed directly because they take parameters of type <code>PL/SQL</code> or <code>RECORD</code>. Therefore, a wrapper API is required to provide access. When data is inserted into the interface table, the wrapper API is called to take data from these tables and put it into the base tables. The sample stored procedure <code>CW\_PUBLIC\_API\_PROCESS\_ORDER</code> provides an example of using a wrapper API.

The Order business object for Oracle uses the same interface tables as Sales except Order does not use OE\_ACTIONS\_IFACE\_ALL.

Additionally, the table CW\_OE\_API\_ERRORS stores error messages that are generated during the API call. When an error occurs, the application administrator must correct the error and remove the error record from the CW\_OE\_API\_ERRORS table before restarting the concurrent program. Here is the script for creating this error table:

```
DROP TABLE CW_Oe_Api_Errors;

CREATE TABLE CW_Oe_Api_Errors (
    ERROR MESSAGE VARCHAR2 (4000))
```

Procedure CW\_PUBLIC\_API\_PROCESS\_ORDER contains the logic for order processing and calls to the API routines. Calls to this procedure migrate data from the interface tables to the Oracle application base tables. When an error occurs, the application administrator must correct the error and remove the error record from the CW\_OE\_API\_ERRORS table before restarting the concurrent program. The procedure takes the Orig\_Sys\_Document\_Ref attribute value as its order number parameter. This attribute is present in all objects related to order. You must ensure that the Orig\_Sys\_Document\_Ref attribute is populated with the same value across all objects in an order. This can be enforced through foreign key specifications or can be defined in the map.

The Order business object for Oracle, supports Create, Update, and Delete operations. Retrieve operations must use either the base tables or a view defined on the base tables. The sample business object BO\_ORACLEAPPS\_ORDERRETRIEVE supports Retrieve operations based on the interface tables.

# Appendix D. Business object and stored procedure samples

This appendix details some sample business objects for the Oracle Applications connector, as follows:

- BO ORACLEAPPS CUSTINTERFACE
- BO\_ORACLEAPPS\_CUSTRETRIEVE
- BO\_ORACLEAPPS\_ITEMINTERFACE
- BO\_ORACLEAPPS\_ITEMRETRIEVE
- BO\_ORACLEAPPS\_ORDER
- BO\_ORACLEAPPS\_ORDERRETRIEVE

This appendix also contains sample stored procedures, as follows:

- CW CUSTOMER INTERFACE
- CW ITEM INTERFACE
- CW\_PUBLIC\_API\_PROCESS\_ORDER

## **BO ORACLEAPPS CUST INTERFACE**

#### Business object used for testing:

```
[ReposCopy]
Version = 3.1.0
[End]
[BusinessObjectDefinition]
Name = ORACLEAPPS_Customer_Profile_Interface_BO
Version = 1.0.0
AppSpecificInfo = TN=ra_customer_profiles_interface
    [Attribute]
    Name = customer profile class name
    Type = String
    Cardinality = 1
    MaxLength = 255
    IsKey = true
    IsForeignKey = false
IsRequired = false
    AppSpecificInfo = CN=customer profile class name:::::
    IsRequiredServerBound = false
    [Attribute]
    Name = orig_system_customer_ref
Type = String
    Cardinality = 1
MaxLength = 255
IsKey = false
    IsForeignKey = false
IsRequired = true
    AppSpecificInfo = CN=orig_system_customer_ref:FK=ra_customers_interface.orig_system_customer_ref::::
     IsRequiredServerBound = false
     [End]
     [Attribute]
    Name = last_updated_by
Type = Integer
    Cardinality = 1
MaxLength = 1
    IsKey = false
     IsForeignKey = false
    IsRequired = true
    AppSpecificInfo = CN=last_updated_by:::::
    IsRequiredServerBound = false
    [End]
     [Attribute]
    Name = last_update_date
    Type = Date
    Cardinality = 1
    MaxLength = 1
    IsKey = false
    IsForeignKey = false
    IsRequired = true
```

© Copyright IBM Corp. 2004

```
AppSpecificInfo = CN=last_update_date::::
 IsRequiredServerBound = false
 [End]
 [Attribute]
Name = created_by
Type = Integer
Cardinality = 1
MaxLength = 1
IsKey = false
IsForeignKey = false
IsRequired = true
AppSpecificInfo = CN=created_by::::
IsRequiredServerBound = false
 [End]
 [Attribute]
Name = creation_date
 Type = Date
Cardinality = 1
MaxLength = 1
IsKey = false
IsForeignKey = false
IsRequired = true
AppSpecificInfo = CN=creation_date::::
 IsRequiredServerBound = false
 [Attribute]
LATTIBUTE]
Name = orig_system_address_ref
Type = String
Cardinality = 1
MaxLength = 255
ISKey = false
IsForeignKey = false
IsRequired = false
AppSpecificInfo = CN=orig_system_address_ref:::::
IsRequiredServerBound = false
 [End]
 [Attribute]
Name = status
Type = String
Iype = String
Cardinality = 1
MaxLength = 255
IsKey = false
IsForeignKey = false
IsRequired = false
AppSpecificInfo = CN=status:::::
LSRequiredServenGenumd = false
 IsRequiredServerBound = false
 [End]
[Attribute]
Name = collector_name
Type = String
Cardinality = 1
MaxLength = 255
IsKey = false
IsForeignKey = false
IsRequired = false
AppSpecificInfo = CN=colletctor_name
IsRequiredServerBound = false
 [End]
[Attribute]
Name = credit_checking
Type = String
Cardinality = 1
MaxLength = 255
IsKey = false
IsForeignKey = false
IsRequired = false
AppSpecificInfo = CN=credit checking
 IsRequiredServerBound = false
 [End]
 [Attribute]
[Attribute]
Name = tolerance
Type = String
Cardinality = 1
MaxLength = 255
Iskey = false
IsForeignKey = false
IsRequired = false
AppSpecificInfo = CN=tolerance::::
 IsRequiredServerBound = false
 [End]
 [Attribute]
Name = discount_terms
Type = String
Cardinality = 1
MaxLength = 255
IsKey = false
 IsForeignKey = false
IsRequired = false
```

```
AppSpecificInfo = CN=discount_terms::::
IsRequiredServerBound = false
[End]
[Attribute]
Name = dunning_letters
Type = String
Cardinality = 1
MaxLength = 255
IsKey = false
IsForeignKey = false
IsRequired = false
AppSpecificInfo = CN=dunning_letters::::
IsRequiredServerBound = false
[End]
[Attribute]
Name = interest_charges
Type = String
Cardinality = 1
MaxLength = 255
IsKey = false
IsForeignKey = false
IsRequired = false
AppSpecificInfo = CN=interest_charges::::
IsRequiredServerBound = false
[End]
[Attribute]
Name = statements
Type = String
Type - String
Cardinality = 1
MaxLength = 255
Iskey = false
IsForeignKey = false
IsRequired = false
AppSpecificInfo = CN=statements:::::
IsRequiredServerBound = false
[End]
[Attribute]
Name = credit_balance_statements
Type = String
Cardinality = 1
MaxLength = 255
IsKey = false
IsForeignKey = false
IsRequired = false
AppSpecificInfo = Cn=credit_balance_statements:::::
IsRequiredServerBound = false
[End]
[Attribute]
Name = credit_hold
Type = String
Cardinality = 1
MaxLength = 255
IsKey = false
IsForeignKey = false
IsRequired = true
AppSpecificInfo = CN=credit_hold:::::
IsRequiredServerBound = false
[End]
[Attribute]
Name = auto_rec_incl_disputed_flag
Type = String
Cardinality = 1
MaxLength = 255
IsKey = false
IsForeignKey = false
IsRequired = false
AppSpecificInfo = CN=auto_rec_incl_disputed_flag::::
IsRequiredServerBound = false
[End]
[Attribute]
Name = cons_inv_flag
Type = String
Cardinality = 1
MaxLength = 255
IsKey = false
IsForeignKey = false
IsRequired = false
AppSpecificInfo = CN=cons_inv_flag::::
IsRequiredServerBound = false
[End]
[Attribute]
Name = cons_inv_type
Type = String
Cardinality = 1
MaxLength = 255
IsKey = false
IsForeignKey = false
IsRequired = false
```

```
AppSpecificInfo = CN=cons_inv_type::::
 IsRequiredServerBound = false
 [End]
 [Attribute]
Name = standard_term_name
Type = String
Cardinality = 1
MaxLength = 255
IsKey = false
IsForeignKey = false
IsRequired = false
AppSpecificInfo = CN=standard_term_name::::
IsRequiredServerBound = false
 [End]
 [Attribute]
Name = override_terms
 Type = String
Cardinality = 1
MaxLength = 255
IsKey = false
IsForeignKey = false
IsRequired = false
AppSpecificInfo = CN=override_terms::::
 IsRequiredServerBound = false
 [Attribute]
Name = tax_printing_option
Type = String
Type - String
Cardinality = 1
MaxLength = 255
IsKey = false
IsForeignKey = false
IsRequired = false
AppSpecificInfo = CN=tax_printing_option:::::
 IsRequiredServerBound = \overline{f}alse
 [End]
 [Attribute]
Name = charge_on_finance_charge_flag
Type = String
Cardinality = 1
MaxLength = 255
maxLength = 255
ISKey = false
IsForeignKey = false
IsRequired = false
AppSpecificInfo = CN=charge_on_finance_charge_flag::::
 IsRequiredServerBound = false
 [End]
 [Attribute]
Name = grouping_rule_name
Type = String
Cardinality = 1
MaxLength = 1
IsKey = false
IsForeignKey = false
IsRequired = false
AppSpecificInfo = CN=grouping_rule_name::::
IsRequiredServerBound = false
 [End]
[Attribute]
Name = statement_cycle_name
Type = String
Cardinality = 1
MaxLength = 255
IsKey = false
IsForeignKey = false
IsRequired = false
AppSpecificInfo = CN=statement cycle name:::::
 IsRequiredServerBound = false
 [End]
 [Attribute]
[Attribute]
Name = payment_grace_days
Type = String
Cardinality = 1
MaxLength = 255
IsKey = false
IsForeignKey = false
IsRequired = false
 AppSpecificInfo = CN=payment_grace_days:::::
 IsRequiredServerBound = false
 [End]
 [Attribute]
Name = credit_rating
Type = String
Cardinality = 1
MaxLength = 255
IsKey = false
 IsForeignKey = false
IsRequired = false
```

```
AppSpecificInfo = CN=credit_rating:::::
     IsRequiredServerBound = false
     [End]
     [Attribute]
     Name = risk_code
Type = String
     Cardinality = 1
     MaxLength = 255
     IsKey = false
     IsForeignKey = false
     IsRequired = false
AppSpecificInfo = CN=risk_code::::
     IsRequiredServerBound = false
     [End]
     [Attribute]
     Name = account_status
     Type = String
     Cardinality = 1
MaxLength = 255
IsKey = false
     IsForeignKey = false
IsRequired = false
AppSpecificInfo = CN=account_status::::
     IsRequiredServerBound = false
     [End]
     [Attribute]
     Name = percent_collectable
Type = Integer
     Cardinality = 1
MaxLength = 1
     Iskey = false
IsForeignKey = false
IsRequired = false
     AppSpecificInfo = CN=percent_collectable::::
     IsRequiredServerBound = false
     [End]
     [Attribute]
    Name = insert_update_flag
Type = String
Cardinality = 1
MaxLength = 1
     Iskey = false
IsForeignKey = false
IsRequired = true
     AppSpecificInfo = CN=insert_update_flag::::
     IsRequiredServerBound = false
     [End]
     [Attribute]
     Name = ObjectEventId
Type = String
     MaxLength = 255
     IsKey = false
     IsForeignKey = false
IsRequired = false
     Is Required Server Bound = false\\
     [End]
     [Verb]
     Name = Create
     [End]
     [Verb]
     Name = Delete
     [End]
     [Verb]
Name = Retrieve
     [End]
     [Verb]
     Name = Update
     [End]
[End]
[BusinessObjectDefinition]
Name = ORACLEAPPS_Customer_Bank_Interface_BO
Version = 1.0.0
AppSpecificInfo = TN=ra customer banks interface
     [Attribute]
     Name = orig_system_customer_ref
Type = String
     Cardinality = 1
MaxLength = 255
IsKey = true
     IsForeignKey = false
IsRequired = false
     AppSpecificInfo = CN-orig_system_customer_ref:FK-ra_customers_interface.orig_system_customer_ref
     IsRequiredServerBound = false
```

```
[End]
 [Attribute]
Name = bank_account_name
Type = String
Cardinality = 1
MaxLength = 80
IsKey = true
IsForeignKey = false
IsRequired = false
 AppSpecificInfo = CN=bank_account_name:::::
 IsRequiredServerBound = \overline{\text{false}}
 [End]
 [Attribute]
Name = primary_flag
Type = String
Cardinality = 1
MaxLength = 1
 IsKey = false
IsForeignKey = false
IsRequired = true
AppSpecificInfo = CN=primary_flag::::
IsRequiredServerBound = false
 [End]
 [Attribute]
Name = orig_system_address_ref
Type = String
Cardinality = 1
MaxLength = 255
Iskey = false
IsForeignKey = false
IsRequired = false
AppSpecificInfo = CN=orig_system_address_ref::::
 IsRequiredServerBound = false
 [End]
 [Attribute]
Name = start_date
Type = Date
Cardinality = 1
MaxLength = 1
IsKey = false
IsForeignKey = false
IsRequired = true
AppSpecificInfo = CN=start date::::
 IsRequiredServerBound = false
 [End]
 [Attribute]
Name = end_date
Type = Date
Iype = Date
Cardinality = 1
MaxLength = 1
IsKey = false
IsForeignKey = false
IsRequired = false
AppSpecificInfo = CN=end_date::::
IsRequiredServerRequired = false
IsRequiredServerBound = \overline{false}
[End]
[Attribute]
[Attribute]
Name = attribute_category
Type = String
Cardinality = 1
MaxLength = 255
Iskey = false
IsForeignKey = false
IsRequired = false
AppSpecificInfo = CN=attribute_category::::
IsRequiredServerBound = false
 [End]
[Attribute]
Name = attribute1
Type = String
Cardinality = 1
MaxLength = 255
IsKey = false
IsForeignKey = false
IsRequired = false
 AppSpecificInfo = CN=attribute1::::
 IsRequiredServerBound = false
 [End]
 [Attribute]
Name = last_update_date
Type = Date
Cardinality = 1
MaxLength = 1
IsKey = false
IsForeignKey = false
IsRequired = true
AppSpecificInfo = CN=last_update_date::::
IsRequiredServerBound = false
```

```
[End]
      [Attribute]
     Type = Integer
Cardinality = 1
MaxLength = 1
Iskey = false
     IsforeignKey = false
IsRequired = true
AppSpecificInfo = CN=last_updated_by::::
      IsRequiredServerBound = false
      [End]
     [Attribute]
     Name = created_by
Type = Integer
     Cardinality = 1
     MaxLength = 1
     IsKey = false
     IsForeignKey = false
     IsRequired = true
AppSpecificInfo = CN=created_by::::
IsRequiredServerBound = false
     [End]
     [Attribute]
     Name = creation_date
Type = Date
     Cardinality = 1
     MaxLength = 1
     MAXLength - 1
ISKey = false
IsForeignKey = false
IsRequired = true
AppSpecificInfo = CN=creation_date
     IsRequiredServerBound = false
      [End]
      [Attribute]
     Name = last_update_login
Type = Integer
     Cardinality = 1
MaxLength = 1
     IsKey = false
IsForeignKey = false
IsRequired = false
     AppSpecificInfo = CN=last update login:::::
      IsRequiredServerBound = false
      [End]
     [Attribute]
     Name = org_id
Type = Integer
     MaxLength = 1
Iskey = false
IsForeignKey = false
IsRequired = false
     AppSpecificInfo = CN=org_id::::
IsRequiredServerBound = false
     [End]
[Attribute]
     Name = ObjectEventId
Type = String
     MaxLength = 255
     IsKey = false
      IsForeignKey = false
     IsRequired = false
     IsRequiredServerBound = false
     [End]
     [Verb]
     Name = Create
     [End]
     [Verb]
     Name = Delete
     [End]
     [Verb]
     Name = Retrieve
     [End]
     Name = Update
     [End]
[End]
[BusinessObjectDefinition]
Name = ORACLEAPPS_Customer_Payment_Method_Interface_BO
Version = 1.0.0
AppSpecificInfo = TN=ra_cust_pay_method_interface
     [Attribute]
```

```
Name = orig_system_customer_ref
 Type = String
Cardinality = 1
MaxLength = 255
IsKey = true
 IsForeignKey = false
IsRequired = false
 \label{lem:power_ref} App S \dot{p} e cific Info = CN = orig\_system\_customer\_ref : FK = ra\_customers\_interface.orig\_system\_customer\_ref : FK = ra\_customers\_interface.orig\_system\_customers\_interface.orig\_system\_customers\_interface.orig\_system\_customers\_interface.orig\_system\_customers\_interface.orig\_system\_customers\_interface.orig\_system\_customers\_interface.orig\_system\_customers\_interface.orig\_system\_customers\_interface.orig\_system\_customers\_interface.orig\_system\_customers\_interface.orig\_system\_customers\_interface.orig\_system\_customers\_interface.orig\_system\_customers\_interface.orig\_system\_customers\_interface.orig\_system\_customers\_interface.orig\_system\_customers\_interface.orig\_system\_customers\_interface.orig\_system\_customers\_interface.orig\_system\_customers\_interface.orig\_system\_customers\_interface.orig\_system\_customers\_interface.orig\_system\_customers\_interface.orig\_system\_customers\_interface.orig\_system\_customers\_interface.orig\_system\_customers\_interface.orig\_system\_customers\_interface.orig\_system\_customers\_interface.orig\_system\_customers\_interface.orig\_system\_customers\_interface.orig\_system\_customers\_interface.orig\_system\_customers\_interface.orig\_system\_customers\_interface.orig\_system\_customers\_interface.
  IsRequiredServerBound = false
  [End]
  [Attribute]
Name = payment_method_name
Type = String
Cardinality = 1
MaxLength = 30
IsKey = true
  IsForeignKey = false
  IsRequired = false
  AppSpecificInfo = CN=payment_method_name:::::
  IsRequiredServerBound = false
  [End]
  [Attribute]
Name = primary_flag
Type = String
 Cardinality = 1
 MaxLength = 1
 IsKey = false
IsForeignKey = false
IsRequired = true
AppSpecificInfo = CN=primary_flag::::
IsRequiredServerBound = false
  [End]
  [Attribute]
Name = orig_system_address_ref
Type = String
Cardinality = 1
MaxLength = 255
Iskey = false
IsForeignKey = false
IsRequired = false
AppSpecificInfo = CN=orig_system_address_ref::::
IsRequiredServerBound = false
  [End]
  [Attribute]
Name = start_date
Type = Date
Cardinality = 1
MaxLength = 1
IsKey = false
IsForeignKey = false
IsRequired = true
 AppSpecificInfo = CN=start_date::::
  IsRequiredServerBound = false
  [End]
  [Attribute]
Name = end_date
Type = Date
 Cardinality = 1
 MaxLength = 1
  IsKey = false
 IsForeignKey = false
IsRequired = false
  AppSpecificInfo = CN=end_date::::
 IsRequiredServerBound = false
  [End]
[Attribute]
Name = attribute_category
Type = String
Cardinality = 1
MaxLength = 255
 IsKey = false
Iskequired = false
IsRequired = false
AppSpecificInfo = CN-attribute_category::::
IsRequiredServerBound = false
  [End]
  [Attribute]
Name = attribute1
Type = String
Cardinality = 1
MaxLength = 255
 IsKey = false
 IsForeignKey = false
IsRequired = false
 AppSpecificInfo = CN=attribute1::::
  IsRequiredServerBound = false
  [End]
  [Attribute]
```

```
Name = last_update_date
Type = Date
Cardinality = 1
MaxLength = 1
IsKey = false
IsForeignKey = false
IsRequired = true
AppSpecificInfo = CN=last_update_date::::
IsRequiredServerBound = false
[End]
[Attribute]
Name = last_updated_by
Type = Integer
Cardinality = 1
MaxLength = 1
IsKey = false
IsForeignKey = false
IsRequired = true
AppSpecificInfo = CN=last_updated_by::::
IsRequiredServerBound = false
[End]
[Attribute]
Name = created_by
Type = Integer
Cardinality = 1
MaxLength = 1
IsKey = false
IsForeignKey = false
IsRequired = true
AppSpecificInfo = CN=created_by::::
IsRequiredServerBound = false
[End]
[Attribute]
Name = creation_date
Type = Date
Cardinality = 1
MaxLength = 1
Iskey = false
IsForeignKey = false
IsRequired = true
AppSpecificInfo = CN=creation_date
IsRequiredServerBound = false
[End]
[Attribute]
Name = last_update_login
Type = Integer
Cardinality = 1
MaxLength = 1
IsKey = false
IsForeignKey = false
IsRequired = false
AppSpecificInfo = CN=last_update_login:::::
IsRequiredServerBound = false
[End]
[Attribute]
Name = org_id
Type = Integer
Cardinality = 1
MaxLength = 1
IsKey = false
IsForeignKey = false
IsRequired = false
AppSpecificInfo = CN=org_id::::
IsRequiredServerBound = false
[End]
[Attribute]
Name = ObjectEventId
Type = String
MaxLength = 255
IsKey = false
IsForeignKey = false
IsRequired = false
IsRequiredServerBound = false
[End]
[Verb]
Name = Create
[End]
[Verb]
Name = Delete
[End]
[Verb]
Name = Retrieve
[End]
[Verb]
```

```
Name = Update
      [End]
[End]
[BusinessObjectDefinition]
Name = ORACLEAPPS_Customer_Contact_Interface_BO
Version = 1.0.0
AppSpecificInfo = TN=RA CONTACT PHONES INTERFACE
      [Attribute]
     Name = orig_system_customer_ref
Type = String
      Cardinality =
     MaxLength = 255
IsKey = true
      IsForeignKey = false
IsRequired = false
      AppSpecificInfo = CN=orig_system_customer_ref::::
      IsRequiredServerBound = false
      [End]
      [Attribute]
     Name = orig_system_address_ref
Type = String
Cardinality = 1
     MaxLength = 255
IsKey = false
      IsForeignKey = false
      IsRequired = false
      AppSpecificInfo = CN=orig_system_address_ref:::::
      IsRequiredServerBound = false
      [End]
      [Attribute]
     Name = orig_system_contact_ref
Type = String
     Cardinality = 1
MaxLength = 255
      IsKey = false
     IsForeignKey = false
IsRequired = false
AppSpecificInfo = CN=orig_system_contact_ref::::
      IsRequiredServerBound = false
      [End]
      [Attribute]
     Name = orig_system_telephone_ref
Type = String
     Cardinality = 1
MaxLength = 255
     Iskey = false
IsForeignKey = false
IsRequired = false
AppSpecificInfo = CN=orig_system_telephone_ref::::
IsRequiredServerBound = false
      [Attribute]
     Name = contact_first_name
Type = String
     Cardinality = 1
MaxLength = 255
IsKey = false
     IsForeignKey = false
IsRequired = false
      AppSpecificInfo = CN=contact_first_name:::::
      IsRequiredServerBound = false
      [End]
      [Attribute]
     Name = contact_last_name
Type = String
Cardinality = 1
MaxLength = 255
      IsKey = false
      IsForeignKey = false
IsRequired = false
AppSpecificInfo = CN=contact_last_name::::
      IsRequiredServerBound = false
      [End]
     [Attribute]
Name = contact_title
Type = String
     Cardinality = 1
MaxLength = 255
Iskey = false
     IsForeignKey = false
IsRequired = false
AppSpecificInfo = CN=contact_title::::
      IsRequiredServerBound = false
      [End]
      [Attribute]
     Name = salutation
Type = String
```

```
Cardinality = 1
MaxLength = 255
IsKey = false
IsForeignKey = false
IsRequired = false
AppSpecificInfo = CN=salutation::::
IsRequiredServerBound = false
[End]
[Attribute]
Name = contact_job_title
Type = String
Cardinality = 1
MaxLength = 255
IsKey = false
IsForeignKey = false
IsRequired = false
AppSpecificInfo = CN=contact job title::::
IsRequiredServerBound = false
[End]
[Attribute]
Name = contact_attribute_category
Type = String
Cardinality = 1
MaxLength = 255
IsKey = false
IsForeignKey = false
IsRequired = false
AppSpecificInfo = CN=contact_attribute_category:::::
IsRequiredServerBound = false
[End]
[Attribute]
Name = contact_attribute1
Type = String
Cardinality = 1
MaxLength = 255
IsKey = false
IsForeignKey = false
IsRequired = false
AppSpecificInfo = CN=contact_attribute1::::
IsRequiredServerBound = false
[End]
[Attribute]
Name = email_address
Type = String
Cardinality = 1
MaxLength = 255
IsKey = false
IsForeignKey = false
IsRequired = false
AppSpecificInfo = CN=email address:::::
IsRequiredServerBound = false
[End]
[Attribute]
Name = last_update_date
Type = Date
Cardinality = 1
MaxLength = 1
IsKey = false
IsForeignKey = false
IsRequired = true
AppSpecificInfo = CN=last_update_date::::
IsRequiredServerBound = false
[End]
[Attribute]
Name = last_updated_by
Type = Integer
Cardinality = 1
MaxLength = 1
IsKey = false
IsForeignKey = false
IsRequired = true
AppSpecificInfo = CN=last_updated_by::::
IsRequiredServerBound = false
[End]
[Attribute]
Name = creation_date
Type = Date
Cardinality =
MaxLength = 1
IsKey = false
IsForeignKey = false
IsRequired = true
AppSpecificInfo = CN=creation_date::::
IsRequiredServerBound = false
[End]
[Attribute]
Name = created_by
Type = Integer
```

```
Cardinality = 1
      MaxLength = 1
IsKey = false
      IsForeignKey = false
IsRequired = true
AppSpecificInfo = CN=created_by::::
      IsRequiredServerBound = false
      [Attribute]
      Name = telephone
Type = String
      Type - String
Cardinality = 1
MaxLength = 255
IsKey = false
IsForeignKey = false
IsRequired = false
      AppSpecificInfo = CN=telephone:::::
      IsRequiredServerBound = false
      [End]
      [Attribute]
      Name = telephone_type
Type = String
Cardinality = 1
MaxLength = 255
IsKey = false
      IsForeignKey = false
IsRequired = false
      AppSpecificInfo = CN=telephone_type
      IsRequiredServerBound = false
      [End]
      [Attribute]
      Name = telephone_extension
Type = String
      Cardinality = 1
MaxLength = 255
      IsKey = false
      IsForeignKey = false
IsRequired = false
AppSpecificInfo = CN=telephone_extension
      IsRequiredServerBound = false
      [End]
      [Attribute]
      Name = telephone_area_code
Type = String
     Type = String
Cardinality = 1
MaxLength = 255
IsKey = false
IsForeignKey = false
IsRequired = false
AppSpecificInfo = telephone_area_code
      IsRequiredServerBound = false
      [End]
      [Attribute]
      Name = ObjectEventId
Type = String
      MaxLength = 255
IsKey = false
IsForeignKey = false
IsRequired = false
      IsRequiredServerBound = false
      [End]
      [Verb]
Name = Create
      [End]
      [Verb]
Name = Delete
      [End]
      [Verb]
      Name = Retrieve
[End]
      [Verb]
Name_= Update
      [End]
[End]
[BusinessObjectDefinition]
Name = ORACLEAPPS_Customer_Interface_BO
Version = 1.0.0
AppSpecificInfo = TN=ra_customers_interface
      [Attribute]
      Name = AfterCreateSP
Type = String
      Cardinality = 1
      MaxLength = 0
```

```
IsKey = false
IsForeignKey = false
IsRequired = false
AppSpecificInfo = SPN=CW_Customer_Interface;IP=Userid:Responsibility_Id:Application_Id
IsRequiredServerBound = \overline{false}
[End]
[Attribute]
Name = Userid
Type = Integer
Cardinality = 1
MaxLength = 1
IsKey = false
IsForeignKey = false
IsRequired = false
IsRequiredServerBound = false
[Attribute]
Name = Responsibility_Id
Type = Integer
Cardinality = 1
MaxLength = 1
IsKey = false
IsForeignKey = false
IsRequired = false
IsRequiredServerBound = false
[End]
[Attribute]
Name = Application_Id
Type = Integer
Cardinality = 1
MaxLength = 1
IsKey = false
IsForeignKey = false
IsRequired = false
IsRequiredServerBound = false
[End]
[Attribute]
Name = AfterUpdateSP
Type = String
Cardinality = 1
MaxLength = 0
IsKey = false
IsForeignKey = false
IsRequired = false
AppSpecificInfo = SPN=CW_Customer_Interface; IP=Userid: Responsibility_Id: Application_Id
IsRequiredServerBound = false
[End]
[Attribute]
Name = customer_Id
Type = Integer
Cardinality = 1
MaxLength = 1
IsKey = false
IsForeignKey = false
IsRequired = false
IsRequiredServerBound = false
[End]
[Attribute]
Name = customer_name
Type = String
Cardinality = 1
MaxLength = 50
IsKey = false
IsForeignKey = false
IsRequired = true
AppSpecificInfo = CN=customer_name::::
IsRequiredServerBound = false
[End]
[Attribute]
Name = customer_class_code
Type = String
Type = String
Cardinality = 1
MaxLength = 30
IsKey = false
IsForeignKey = false
IsRequired = false
AppSpecificInfo = CN=customer_class_code
IsRequiredServerBound = false
[End]
[Attribute]
Name = customer_number
Type = Integer
Cardinality = 1
MaxLength = 1
IsKey = false
IsForeignKey = false
IsRequired = false
AppSpecificInfo = CN=customer_number:::::
```

```
IsRequiredServerBound = false
 [End]
 [Attribute]
Name = orig_system_customer_ref
Type = String
Cardinality = 1
MaxLength = 240
IsKey = true
IsForeignKey = false
IsRequired = true
 AppSpecificInfo = CN=orig_system_customer_ref:::::
 IsRequiredServerBound = false
 [End]
[Attribute]
Name = customer_status
Type = String
Cardinality = 1
Lardinality = 1
MaxLength = 1
Iskey = false
IsForeignKey = false
IsRequired = true
AppSpecificInfo = CN=customer_status::::
IsRequiredServerBound = false
 [End]
[Attribute]
Name = customer_type
Type = String
Cardinality = 1
MaxLength = 25
IsKey = false
IsForeignKey = false
IsRequired = false
AppSpecificInfo = CN=customer_type::::
 IsRequiredServerBound = false
 [End]
 [Attribute]
Name = customer_category_code
Type = String
Cardinality = 1
MaxLength = 30
IsKey = false
IsForeignKey = false
IsRequired = false
 AppSpecificInfo = CN=customer_category_code
 IsRequiredServerBound = false
 [End]
 [Attribute]
Name = statement_site_use_id
Type = Integer
Cardinality = 1
MaxLength = 1
 IsKey = false
IsForeignKey = false
IsRequired = false
AppSpecificInfo = CN=statement_site_use_id::::
 IsRequiredServerBound = false
 [End]
 [Attribute]
Name = last_update_date
Type = Date
Cardinality = 1
MaxLength = 1
IsKey = false
IsForeignKey = false
IsRequired = true
AppSpecificInfo = CN=last_update_date::::
 IsRequiredServerBound = false
 [End]
 [Attribute]
Name = last_updated_by
Type = Integer
Type = Integer
Cardinality = 1
MaxLength = 1
IsKey = false
IsForeignKey = false
IsRequired = true
AppSpecificInfo = CN=last_updated_by::::
 IsRequiredServerBound = false
 [End]
 [Attribute]
Name = creation_date
Type = Date
Cardinality = 1
MaxLength = 1
IsKey = false
IsForeignKey = false
IsRequired = true
AppSpecificInfo = CN=creation_date
```

```
IsRequiredServerBound = false
[End]
[Attribute]
Name = created_by
Type = Integer
Cardinality = 1
MaxLength = 1
IsKey = false
IsForeignKey = false
IsRequired = true
AppSpecificInfo = CN=created_by
IsRequiredServerBound = false
[End]
[Attribute]
Name = customer_prospect_code
Type = String
Cardinality = 1
MaxLength = 255
IsKey = false
IsForeignKey = false
IsRequired = false
AppSpecificInfo = CN=customer_prospect_code::::
IsRequiredServerBound = false
[End]
[Attribute]
Name = freight_term
Type = String
Cardinality = 1
MaxLength = 255
IsKey = false
IsForeignKey = false
IsRequired = false
AppSpecificInfo = CN=freight term::::
IsRequiredServerBound = false
[End]
[Attribute]
Name = cust_tax_code
Type = String
Cardinality = 1
MaxLength = 255
IsKey = false
IsForeignKey = false
IsRequired = false
AppSpecificInfo = CN=cust_tax_code:::::
IsRequiredServerBound = false
[End]
[Attribute]
Name = Cust_tax_reference
Type = String
Cardinality = 1
MaxLength = 255
IsKey = false
IsForeignKey = false
IsRequired = false
AppSpecificInfo = CN=cust_tax_reference::::
IsRequiredServerBound = false
[End]
[Attribute]
Name = insert_update_flag
Type = String
Cardinality = 1
MaxLength = 255
IsKey = false
IsForeignKey = false
IsRequired = true
AppSpecificInfo = CN=insert_update_flag::::
IsRequiredServerBound = false
[End]
[Attribute]
Name = orig_system_address_ref
Type = String
Cardinality = 1
MaxLength = 255
IsKey = false
IsForeignKey = false
IsRequired = false
AppSpecificInfo = CN=orig_system_address_ref::::
IsRequiredServerBound = false
[End]
[Attribute]
Name = site_use_code
Type = String
Cardinality = 1
MaxLength = 30
IsKey = false
IsForeignKey = false
IsRequired = false
AppSpecificInfo = CN=site_use_code:::::
```

```
IsRequiredServerBound = false
 [End]
 [Attribute]
Name = orig_system_parent_ref
Type = String
Cardinality = 1
MaxLength = 255
 IsKey = false
IsForeignKey = false
IsRequired = false
 AppSpecificInfo = CN=orig_system_parent_ref:::::
 IsRequiredServerBound = false
 [End]
[Attribute]
Name = primary_site_use_flag
Type = String
Cardinality = 1
MaxLength = 1
Iskey = false
IsForeignKey = false
IsRequired = false
AppSpecificInfo = CN=primary_site_use_flag::::
IsRequiredServerBound = false
 [End]
[Attribute]
Name = location
Type = String
Cardinality = 1
MaxLength = 255
IsKey = false
IsForeignKey = false
IsRequired = false
AppSpecificInfo = CN=location::::
 IsRequiredServerBound = false
 [End]
 [Attribute]
Name = address1
Type = String
Cardinality = 1
MaxLength = 255
IsKey = false
IsForeignKey = false
IsRequired = false
 AppSpecificInfo = CN=address1:::::
 IsRequiredServerBound = false
 [End]
 [Attribute]
Name = address2
Type = String
Cardinality = 1
MaxLength = 255
 IsKey = false
IsForeignKey = false
IsRequired = false
AppSpecificInfo = CN=address2:::::
 IsRequiredServerBound = false
 [End]
[Attribute]
Name = address3
Type = String
Cardinality = 1
MaxLength = 255
Iskey = false
IsForeignKey = false
IsRequired = false
AppSpecificInfo = CN=address3
 IsRequiredServerBound = false
 [End]
 [Attribute]
Name = address4
Type = String
Type = String
Cardinality = 1
MaxLength = 255
IsKey = false
IsForeignKey = false
IsRequired = false
AppSpecificInfo = CN=address4
 IsRequiredServerBound = false
 [End]
 [Attribute]
Name = city
Type = String
Cardinality = 1
MaxLength = 255
IsKey = false
IsForeignKey = false
IsRequired = false
AppSpecificInfo = CN=city::::
```

```
IsRequiredServerBound = false
[End]
[Attribute]
Name = state
Type = String
Cardinality = 1
MaxLength = 255
IsKey = false
IsForeignKey = false
IsRequired = false
AppSpecificInfo = CN=state::::
IsRequiredServerBound = false
[End]
[Attribute]
Name = province
Type = String
Cardinality = 1
MaxLength = 255
IsKey = false
IsForeignKey = false
IsRequired = false
AppSpecificInfo = CN=province
IsRequiredServerBound = false
[End]
[Attribute]
Name = county
Type = String
Cardinality = 1
MaxLength = 255
IsKey = false
IsForeignKey = false
IsRequired = false
AppSpecificInfo = CN=county:::::
IsRequiredServerBound = false
[End]
[Attribute]
Name = postal_code
Type = String
Cardinality = 1
MaxLength = 255
IsKey = false
IsForeignKey = false
IsRequired = false
AppSpecificInfo = CN=postal_code
IsRequiredServerBound = false
[End]
[Attribute]
Name = country
Type = String
Cardinality = 1
MaxLength = 255
IsKey = false
IsForeignKey = false
IsRequired = false
AppSpecificInfo = CN=country
IsRequiredServerBound = false
[End]
[Attribute]
Name = bill_to_orig_address_ref
Type = String
Cardinality = 1
MaxLength = 255
IsKey = false
IsForeignKey = false
IsRequired = false
AppSpecificInfo = CN=bill_to_orig_address_ref::::
IsRequiredServerBound = false
[End]
[Attribute]
Name = address_lines_phonetic
Type = String
Type = String
Cardinality = 1
MaxLength = 255
IsKey = false
IsForeignKey = false
IsRequired = false
AppSpecificInfo = CN=address_lines_phonetic::::
IsRequiredServerBound = false
[End]
[Attribute]
Name = person_first_name
Type = String
Cardinality = 1
MaxLength = 255
IsKey = false
IsForeignKey = false
IsRequired = false
AppSpecificInfo = CN=person_first_name::::
```

```
IsRequiredServerBound = false
      [End]
      [Attribute]
     Name = person_last_name
Type = String
     Cardinality = 1
MaxLength = 255
IsKey = false
      IsForeignKey = false
IsRequired = false
      AppSpecificInfo = CN=person_last_name:::::
      IsRequiredServerBound = false
      [End]
      [Attribute]
     Name = ORACLEAPPS_Customer_Profile_Interface
Type = ORACLEAPPS_Customer_Profile_Interface_B0
      ContainedObjectVersion = 1.0.0
      Relationship = Containment
     Cardinality = n
MaxLength = 1
     IsKey = false
IsForeignKey = false
IsRequired = false
      IsRequiredServerBound = false
      [Attribute]
     Name = ORACLEAPPS Customer Bank_Interface
Type = ORACLEAPPS_Customer_Bank_Interface_BO
ContainedObjectVersion = 1.0.0
      Relationship = Containment
     Cardinality = n
MaxLength = 1
IsKey = false
      IsForeignKey = false
IsRequired = false
      IsRequiredServerBound = false
      [End]
     [Attribute]
Name = ORACLEAPPS_Customer_Payment_Method_Interface
Type = ORACLEAPPS_Customer_Payment_Method_Interface_BO
ContainedObjectVersion = 1.0.0
      Relationship = Containment
      Cardinality = n
      MaxLength = 1
      IsKey = false
     IsForeignKey = false
IsRequired = false
IsRequiredServerBound = false
      [End]
      [Attribute]
     Name = ORACLEAPPS_Customer_Contact_Interface
Type = ORACLEAPPS_Customer_Contact_Interface_BO
      ContainedObjectVersion = 1.0.0
     Relationship = Containment
Cardinality = n
MaxLength = 1
IsKey = false
      IsForeignKey = false
IsRequired = false
      IsRequiredServerBound = false
      [End]
      [Attribute]
     Name = ObjectEventId
Type = String
     MaxLength = 255
IsKey = false
IsForeignKey = false
IsRequired = false
      IsRequiredServerBound = false
      [End]
     [Verb]
Name = Create
      [End]
      [Verb]
      Name = Delete
      [End]
      [Verb]
      Name = Retrieve
      [End]
      [Verb]
      Name = Update
      [End]
[End]
```

## **BO\_ORACLEAPPS\_CUSTRETRIEVE**

### Business object used for testing:

```
[ReposCopy]
Version = 3.1.0
[End]
[BusinessObjectDefinition]
Name = ORACLEAPPS_Customer_Retrieve
Version = 1.0.0
AppSpecificInfo = TN=hz_parties
     [Attribute]
     Name = party_id
Type = Integer
     Cardinality = 1
     MaxLength = 1
     Iskey = true
IsForeignKey = false
IsRequired = false
AppSpecificInfo = CN=party_id::::
      IsRequiredServerBound = false
      [End]
      [Attribute]
     Name = party_name
Type = String
     Cardinality = 1
MaxLength = 1
IsKey = false
     IsForeignKey = false
IsRequired = false
     AppSpecificInfo = CN=party_name:::::
     IsRequiredServerBound = false
     [End]
[Attribute]
     Name = party_number
Type = Integer
     Cardinality = 1
     MaxLength = 1
      IsKey = false
     IsForeignKey = false
IsRequired = false
     AppSpecificInfo = CN=party_number::::
IsRequiredServerBound = false
      [End]
     [Attribute]
     Name = ObjectEventId
Type = String
     MaxLength = 255
     IsKey = false
IsForeignKey = false
IsRequired = false
     IsRequiredServerBound = false
     [End]
     [Verb]
     Name = Create
     [End]
     [Verb]
     Name = Delete
     [End]
     [Verb]
     Name = Retrieve
     [End]
     [Verb]
     Name = Update
     [End]
[End]
```

# BO\_ORACLEAPPS\_ITEMINTERFACE

### Business object used for testing:

```
[ReposCopy]
Version = 3.1.0
[End]
[BusinessObjectDefinition]
Name = ORACLEAPPS_Item_Revision_Interface_BO
Version = 1.0.0
AppSpecificInfo = TN=MTL_ITEM_REVISIONS_INTERFACE

[Attribute]
```

```
Name = Inventory_Item_ID
Type = Integer
Cardinality = 1
MaxLength = 1
IsKey = false
IsForeignKey = false
IsRequired = false
AppSpecificInfo = CN=Inventory_Item_ID::::
 IsRequiredServerBound = false
 [End]
 [Attribute]
Name = Organization_Id
Type = Integer
Cardinality = 1
MaxLength = 1
IsKey = true
IsForeignKey = false
IsRequired = false
AppSpecificInfo = CN=Organization_Id::::
IsRequiredServerBound = false
 [End]
 [Attribute]
Name = Revision
Type = String
Cardinality = 1
MaxLength = 3
IsKey = true
IsForeignKey = false
IsRequired = false
AppSpecificInfo = CN=Revision::::
IsRequiredServerBound = false
 [End]
 [Attribute]
Name = Last_Updated_date
Type = Date
Cardinality = 1
MaxLength = 1
IsKey = false
IsForeignKey = false
IsRequired = true
AppSpecificInfo = CN=Last_Updated_date::::
 IsRequiredServerBound = false
 [End]
 [Attribute]
Name = Last_Updated_By
Type = Integer
Cardinality = 1
MaxLength = 1
IsKey = false
IsForeignKey = false
IsRequired = true
AppSpecificInfo = CN=Last_Updated_By::::
 IsRequiredServerBound = false
[End]
[Attribute]
Name = Creation_Date
Type = Date
Cardinality = 1
MaxLength = 1
IsKey = false
IsForeignKey = false
IsRequired = true
AppSpecificInfo = CN=Creation_Date::::
IsRequiredServerBound = false
 [End]
 [Attribute]
Name = Created_by
Type = Integer
Cardinality = 1
MaxLength = 1
IsKey = false
IsForeignKey = false
IsRequired = true
AppSpecificInfo = CN=Created_by::::
IsRequiredServerBound = false
 [End]
 [Attribute]
Name = Last_Update_Login
Type = Integer
Cardinality = 1
MaxLength = 1
IsKey = false
IsForeignKey = false
IsRequired = false
AppSpecificInfo = CN=Last Update Login::::
 IsRequiredServerBound = false
 [End]
 [Attribute]
```

```
Name = Change_Notice
Type = String
Cardinality = 1
MaxLength = 10
IsKey = false
IsForeignKey = false
IsRequired = false
AppSpecificInfo = CN=Change_Notice
IsRequiredServerBound = false
[End]
[Attribute]
Name = ECN_Initiation_Date
Type = Date
Cardinality = 1
MaxLength = 1
IsKey = false
IsForeignKey = false
IsRequired = false
AppSpecificInfo = CN=ECN_Initiation_Date::::
IsRequiredServerBound = \overline{false}
[End]
[Attribute]
Name = Implementation Date
Type = Date
Cardinality = 1
MaxLength = 1
IsKey = false
IsForeignKey = false
IsRequired = false
AppSpecificInfo = CN=Implementation_Date::::
IsRequiredServerBound = false
[End]
[Attribute]
Name = Effectivity_Date
Type = Date
Cardinality = 1
MaxLength = 1
Iskey = false
IsForeignKey = false
IsRequired = false
AppSpecificInfo = CN=Effectivity_Date::::
IsRequiredServerBound = false
[End]
[Attribute]
Name = Attribute_Category
Type = String
Cardinality = 1
MaxLength = 30
IsKey = false
IsForeignKey = false
IsRequired = false
AppSpecificInfo = CN=Attribute_Category::::
IsRequiredServerBound = false
[End]
[Attribute]
Name = Arribute1
Type = String
Cardinality = 1
MaxLength = 150
IsKey = false
IsForeignKey = false
IsRequired = false
AppSpecificInfo = CN=Arribute1::::
IsRequiredServerBound = false
[End]
[Attribute]
Name = Arribute2
Type = String
Cardinality =
MaxLength = 150
IsKey = false
IsForeignKey = false
IsForeignKey = false
IsRequired = false
AppSpecificInfo = CN=Arribute2::::
IsRequiredServerBound = false
[End]
[Attribute]
Name = Arribute3
Type = String
Cardinality = 1
MaxLength = 150
IsKey = false
IsForeignKey = false
IsRequired = false
AppSpecificInfo = CN=Arribute3::::
IsRequiredServerBound = false
[End]
[Attribute]
```

```
Name = Arribute4
Type = String
Cardinality = 1
MaxLength = 150
IsKey = false
IsForeignKey = false
IsRequired = false
AppSpecificInfo = CN=Arribute4::::
IsRequiredServerBound = false
[End]
[Attribute]
Name = Arribute5
Type = String
Cardinality = 1
MaxLength = 150
IsKey = false
IsForeignKey = false
IsRequired = false
AppSpecificInfo = CN=Arribute5::::
IsRequiredServerBound = false
[End]
[Attribute]
Name = Request Id
Type = Integer
Cardinality = 1
MaxLength = 1
IsKey = false
IsForeignKey = false
IsRequired = false
AppSpecificInfo = CN=Request_Id::::
IsRequiredServerBound = false
[End]
[Attribute]
Name = Program_application_Id
Type = Integer
Cardinality = 1
MaxLength = 1
Iskey = false
IsForeignKey = false
IsRequired = false
AppSpecificInfo = CN=Program_application_Id::::
IsRequiredServerBound = false
[End]
 [Attribute]
Name = Program_Id
Type = Integer
Cardinality = 1
MaxLength = 1
Iskey = false
IsForeignKey = false
IsRequired = false
AppSpecificInfo = CN=Program_Id::::
IsRequiredServerBound = false
[End]
[Attribute]
Name = Program_Update_Date
Type = Date
Cardinality = 1
MaxLength = 1
IsKey = false
IsForeignKey = false
IsRequired = false
AppSpecificInfo = CN=Program_Update_Date::::
IsRequiredServerBound = false
[End]
[Attribute]
Name = Revised_Item_Sequence_Id
Type = Integer
Cardinality = 1
MaxLength = 1
IsKey = false
IsForeignKey = false
IsForeignKey = false
IsRequired = false
AppSpecificInfo = CN=Revised_Item_Sequence_Id:::
IsForeign = false
[End]
[Attribute]
Name = Process_Flag
Type = String
Cardinality = 1
MaxLength = 1
IsKey = false
IsForeignKey = false
IsRequired = false
AppSpecificInfo = CN=Process Flag::::
IsRequiredServerBound = false
 [End]
[Attribute]
```

```
Name = Transaction_Type
Type = String
           Cardinality = 1
MaxLength = 10
IsKey = false
           IsForeignKey = false
IsRequired = true
           AppSpecificInfo = CN=Transaction_Type::::
            IsRequiredServerBound = false
            [End]
            [Attribute]
           Name = Set_Process_Id
Type = Integer
           Cardinality = 1
MaxLength = 1
IsKey = false
           IsForeignKey = false
IsRequired = false
           AppSpecificInfo = CN=Set_Process_Id::::
IsRequiredServerBound = false
            [End]
            [Attribute]
           Name = Item Number
           Type = Integer
           Cardinality = 1
           MaxLength = 1
           IsKey = false
           IsForeignKey = false
IsRequired = true
AppSpecificInfo = CN=Item_Number::::
            IsRequiredServerBound = false
            [End]
            [Attribute]
           Name = Organization_Code
Type = Integer
           Cardinality = 1
MaxLength = 1
           Iskey = false
IsForeignKey = false
IsRequired = false
AppSpecificInfo = CN=Organization_Code::::
            IsRequiredServerBound = false
            [End]
            [Attribute]
           Name = ObjectEventId
Type = String
           MaxLength = 255
IsKey = false
           IsForeignKey = false
IsRequired = false
            IsRequiredServerBound = false
            [End]
           [Verb]
Name = Create
           [End]
           [Verb]
           Name = Delete
           [End]
            [Verb]
           Name = Retrieve
           [End]
           [Verb]
Name = Update
           [End]
[BusinessObjectDefinition]
Name = ORACLEAPPS_Item_Category_Interface_BO
Version = 1.0.0
AppSpecificInfo = TN=MTL_ITEM_CATEGORIES_INTERFACE
            [Attribute]
           Name = Inventory_Item_ID
Type = Integer
           Cardinality = 1
MaxLength = 1
IsKey = false
           Iskey = Talse
IsForeignKey = false
IsRequired = false
AppSpecificInfo = CN=Inventory_Item_ID::::
IsRequiredServerBound = false
            [End]
            [Attribute]
           Name = Category_Set_Id
           Type = Integer
```

```
Cardinality = 1
MaxLength = 1
IsKey = false
IsForeignKey = false
IsForeignKey = false
IsRequired = false
AppSpecificInfo = CN=Category_Set_Id::::
IsRequiredServerBound = false
 [Attribute]
Name = Category_ID
Type = Integer
Cardinality = 1
MaxLength = 1
IsKey = true
IsForeignKey = false
IsRequired = false
AppSpecificInfo = CN=Category_ID::::
IsRequiredServerBound = false
 [End]
 [Attribute]
Name = Last_Updated_date
Type = Date
Cardinality = 1
MaxLength = 1
IsKey = false
IsForeignKey = false
IsRequired = true
AppSpecificInfo = CN=Last_Updated_date::::
IsRequiredServerBound = false
 [End]
[Attribute]
Name = Last_Updated_By
Type = Integer
Cardinality = 1
MaxLength = 1
IsKey = false
IsForeignKey = false
IsRequired = true
AppSpecificInfo = CN=Last_Updated_By::::
 IsRequiredServerBound = false
 [End]
 [Attribute]
Name = Creation_Date
Type = Date
Cardinality = 1
MaxLength = 1
Iskey = false
IsForeignKey = false
IsRequired = true
AppSpecificInfo = CN=Creation_Date::::
 IsRequiredServerBound = false
 [End]
 [Attribute]
Name = Created_by
Type = Integer
Cardinality = 1
MaxLength = 1
IsKey = false
IsForeignKey = false
IsRequired = true
AppSpecificInfo = CN=Created_by::::
 IsRequiredServerBound = false
 [End]
 [Attribute]
Name = Last_Update_Login
Type = Integer
Cardinality = 1
MaxLength = 1
 IsKey = false
IsForeignKey = false
IsRequired = false
AppSpecificInfo = CN=Last_Update_Login::::
IsRequiredServerBound = false
 [End]
 [Attribute]
Name = Organization_ID
Type = Integer
Cardinality = 1
MaxLength = 1
Iskey = true
IsForeignKey = false
IsRequired = false
AppSpecificInfo = CN=Organization_ID::::
IsRequiredServerBound = false
 [End]
 [Attribute]
Name = Category_Set_Name
Type = String
```

```
Cardinality = 1
MaxLength = 10
IsKey = false
IsForeignKey = false
IsRequired = false
AppSpecificInfo = CN=Category Set Name::::
IsRequiredServerBound = false
[End]
[Attribute]
Name = Category_Name
Type = String
Cardinality = 1
MaxLength = 81
IsKey = false
IsForeignKey = false
IsRequired = false
AppSpecificInfo = CN=Category_Name::::
IsRequiredServerBound = false
[End]
[Attribute]
Name = Request_Id
Type = Integer
Cardinality = 1
MaxLength = 1
IsKey = false
IsForeignKey = false
IsRequired = false
AppSpecificInfo = CN=Request_Id::::
IsRequiredServerBound = false
[End]
[Attribute]
Name = Program_application_Id
Type = Integer
Cardinality = 1
MaxLength = 1
IsKey = false
IsForeignKey = false
IsRequired = false
AppSpecificInfo = CN=Program_application_Id::::
IsRequiredServerBound = false
[End]
[Attribute]
Name = Program_Id
Type = Integer
Cardinality = 1
MaxLength = 1
IsKey = false
IsForeignKey = false
IsRequired = false
AppSpecificInfo = CN=Program Id::::
IsRequiredServerBound = false
[End]
[Attribute]
Name = Program_Update_Date
Type = Date
Cardinality = 1
MaxLength = 1
IsKey = false
IsForeignKey = false
IsRequired = false
AppSpecificInfo = CN=Program_Update_Date::::
IsRequiredServerBound = false
[End]
[Attribute]
Name = Process_Flag
Type = String
Cardinality =
MaxLength = 1
IsKey = false
IsForeignKey = false
IsRequired = false
AppSpecificInfo = CN=Process_Flag::::
IsRequiredServerBound = false
[End]
[Attribute]
Name = Transaction_Type
Type = String
Cardinality = 1
MaxLength = 10
IsKey = false
IsforeignKey = false
IsRequired = true
AppSpecificInfo = CN=Transaction_Type::::
IsRequiredServerBound = false
[End]
[Attribute]
Name = Set_Process_Id
Type = Integer
```

```
Cardinality = 1
           MaxLength = 1
           IsKey = false
           IsForeignKey = false
IsRequired = false
AppSpecificInfo = CN=Set_Process_Id::::
           IsRequiredServerBound = \overline{false}
           [Attribute]
           Name = Item_Number
Type = Integer
          Cardinality = 1
MaxLength = 1
IsKey = true
           IsForeignKey = false
IsRequired = false
           AppSpecificInfo = CN=Item_Number::::
IsRequiredServerBound = false
           [End]
           [Attribute]
           Name = Organization_Code
Type = Integer
Cardinality = 1
           MaxLength = 1
           IsKey = false
           IsForeignKey = false
IsRequired = false
           AppSpecificInfo = CN=Organization_Code::::
IsRequiredServerBound = false
           [End]
           [Attribute]
           Name = ObjectEventId
Type = String
           MaxLength = 255
IsKey = false
           IsForeignKey = false
IsRequired = false
           IsRequiredServerBound = false
           [End]
           [Verb]
Name = Create
           [End]
           [Verb]
          Name = Delete
[End]
           [Verb]
Name = Retrieve
           [End]
           [Verb]
           Name = Update
           [End]
[End]
[BusinessObjectDefinition]
Name = ORACLEAPPS_Item_Interface_BO
Version = 1.0.0
AppSpecificInfo = TN=mtl_system_items_interface
            [Attribute]
           Name = AfterCreateSP
Type = String
          Type - String
Cardinality = 1
MaxLength = 0
IsKey = false
IsForeignKey = false
IsRequired = false
           AppSpecificInfo = SPN=CW_Item_Interface;
                      IP=Userid:Responsibility_Id:Application_Id:Organization_Id:All_Organization:
                                   Transaction_Type:Set_Process_Id
           IsRequiredServerBound = false
           [End]
           [Attribute]
           Name = Userid
Type = Integer
          Type - Integer
Cardinality = 1
MaxLength = 1
Iskey = false
IsForeignKey = false
IsRequired = false
           IsRequiredServerBound = false
           [End]
           [Attribute]
           Name = Responsibility_Id
Type = Integer
           Cardinality = 1
```

```
MaxLength = 1
IsKey = false
IsForeignKey = false
IsRequired = false
IsRequiredServerBound = false
[End]
[Attribute]
Name = Application_Id
Type = Integer
Cardinality = 1
MaxLength = 1
IsKey = false
IsForeignKey = false
IsRequired = false
IsRequiredServerBound = false
[End]
[Attribute]
Name = Organization_Id
Type = Integer
Cardinality = 1
MaxLength = 1
IsKey = true
IsForeignKey = false
IsRequired = false
AppSpecificInfo = CN=Organization Id:::::
IsRequiredServerBound = false
[End]
[Attribute]
Name = All_Organization
Type = Integer
Cardinality = 1
MaxLength = 1
IsKey = false
IsForeignKey = false
IsRequired = false
IsRequiredServerBound = false
[End]
[Attribute]
Name = Transaction_Type
Type = String
Cardinality = MaxLength = 10
IsKey = false
IsForeignKey = false
IsRequired = true
AppSpecificInfo = CN=Transaction_Type::::
IsRequiredServerBound = false
[End]
[Attribute]
Name = Set_Process_Id
Type = Integer
Cardinality = 1
MaxLength = 1
IsKey = false
IsForeignKey = false
IsRequired = true
AppSpecificInfo = CN=Set_Process_Id::::
DefaultValue = 0
IsRequiredServerBound = false
[End]
[Attribute]
Name = AfterUpdateSP
Type = String
Cardinality = 1
MaxLength = 0
IsKey = false
IsForeignKey = false
IsRequired = false
AppSpecificInfo = SPN=CW Item Interface;
         IP=Userid:Responsibility_Id:Application_Id:Organization_Id:
                   All_Organization:Transaction_Type:Set_Process_Id
IsRequiredServerBound = false
[End]
[Attribute]
Name = Item Number
Type = Integer
Cardinality = 1
MaxLength = 1
IsKey = false
IsForeignKey = false
IsRequired = false
AppSpecificInfo = CN=Item_Number:::::
IsRequiredServerBound = false
[End]
[Attribute]
Name = Process_Flag
Type = Integer
Cardinality = 1
```

```
MaxLength = 1
IsKey = false
IsForeignKey = false
IsRequired = true
AppSpecificInfo = CN=Process_Flag
IsRequiredServerBound = false
[End]
[Attribute]
Name = Description
Type = String
Cardinality = 1
MaxLength = 50
IsKey = false
IsForeignKey = false
IsRequired = false
AppSpecificInfo = CN=Description:::::
IsRequiredServerBound = false
 [Attribute]
Name = Segment1
Type = String
Cardinality = 1
MaxLength = 240
IsKey = true
IsForeignKey = false
IsRequired = false
AppSpecificInfo = CN=Segment1:::::
IsRequiredServerBound = false
[End]
[Attribute]
Name = Segment2
Type = String
Cardinality = 1
MaxLength = 240
IsKey = false
IsForeignKey = false
IsRequired = false
AppSpecificInfo = CN=Segment2
IsRequiredServerBound = false
[End]
[Attribute]
Name = Segment3
Type = String
Cardinality = 1
MaxLength = 240
IsKey = false
IsForeignKey = false
IsRequired = false
AppSpecificInfo = CN=Segment3:::::
IsRequiredServerBound = false
 [End]
[Attribute]
Name = Inventory_Item_Status_Code
Type = String
Cardinality = 1
MaxLength = 10
IsKey = false
IsForeignKey = false
IsRequired = false
AppSpecificInfo = CN=INVENTORY_ITEM_STATUS_CODE:::::
IsRequiredServerBound = false
 [End]
[Attribute]
Name = Item_Type
Type = String
Cardinality = 1
MaxLength = 30
IsKey = false
IsForeignKey = false
IsRequired = false
AppSpecificInfo = CN=ITEM_TYPE
IsRequiredServerBound = false
[End]
[Attribute]
Name = Item_Catalog_Group_Id
Type = Integer
Cardinality = 1
MaxLength = 1
IsKey = false
IsForeignKey = false
IsRequired = false
AppSpecificInfo = CN=Item_Catalog_Group_Id:::::
IsRequiredServerBound = false
[End]
[Attribute]
Name = Customer_Order_Flag
Type = String
Cardinality = 1
```

```
MaxLength = 1
IsKey = false
IsForeignKey = false
IsRequired = false
AppSpecificInfo = CN=Customer_Order_Flag::::
 IsRequiredServerBound = false
 [End]
 [Attribute]
Name = Serviceable_Product_Flag
Type = String
Cardinality = 1
MaxLength = 1
IsKey = false
IsForeignKey = false
IsRequired = false
AppSpecificInfo = CN=Serviceable_Product_Flag::::
 IsRequiredServerBound = false
 [End]
 [Attribute]
Name = Returnable_Flag
Type = String
Cardinality = 1
MaxLength = 1
IsKey = false
IsForeignKey = false
IsRequired = false
AppSpecificInfo = CN=Returnable_Flag::::
IsRequiredServerBound = false
 [End]
[Attribute]
Name = Primary_Uom_Code
Type = String
Cardinality = 1
MaxLength = 3
IsKey = false
IsForeignKey = false
IsForeignKey = false
IsRequired = false
AppSpecificInfo = CN=Primary_Uom_Code
IsRequiredServerBound = false
 [End]
 [Attribute]
Name = List_price_per_unit
Type = Integer
Cardinality = 1
MaxLength = 1
IsKey = false
IsForeignKey = false
IsRequired = false
AppSpecificInfo = CN=List_price_per_unit::::
IsRequiredServerBound = false
 [End]
 [Attribute]
Name = Unit_weight
Type = Integer
Cardinality = 1
MaxLength = 1
Iskey = false
IsForeignKey = false
IsRequired = false
AppSpecificInfo = CN=Unit_weight::::
 IsRequiredServerBound = false
 [End]
 [Attribute]
Name = Weight_Uom_Code
Type = String
Cardinality = 1
MaxLength = 3
IsKey = false
IsForeignKey = false
IsRequired = false
 AppSpecificInfo = CN=Weight_Uom_Code:::::
 IsRequiredServerBound = false
 [End]
 [Attribute]
Name = Unit Volumn
Type = Integer
Cardinality = 1
MaxLength = 1
IsKey = false
IsForeignKey = false
IsRequired = false
 AppSpecificInfo = CN=Unit_Volumn::::
 IsRequiredServerBound = false
 [End]
 [Attribute]
Name = Volumn_Uom_Code
Type = String
Cardinality = 1
```

```
MaxLength = 3
IsKey = false
IsForeignKey = false
IsRequired = false
AppSpecificInfo = CN=Volumn_Uom_Code::::
 IsRequiredServerBound = false
 [End]
 [Attribute]
Name = Created_By
Type = Integer
Cardinality = 1
MaxLength = 1
Iskey = false
IsForeignKey = false
IsRequired = true
AppSpecificInfo = CN=Created_By::::
 IsRequiredServerBound = false
 [Attribute]
Name = Creation_date
Type = Date
Cardinality = 1
MaxLength = 1
IsKey = false
IsForeignKey = false
IsRequired = true
AppSpecificInfo = CN=Creation_date::::
IsRequiredServerBound = false
 [End]
[Attribute]
Name = Last_Updated_by
Type = Integer
Cardinality = 1
MaxLength = 1
IsKey = false
IsForeignKey = false
IsForeignKey = false
IsRequired = true
AppSpecificInfo = CN=Last_Updated_by::::
IsRequiredServerBound = false
 [End]
 [Attribute]
Name = Last_update_date
Type = Date
Cardinality = 1
MaxLength = 1
IsKey = false
IsForeignKey = false
IsRequired = true
AppSpecificInfo = CN=Last_update_date::::
IsReguiredServerBound = false
 [End]
 [Attribute]
Name = Summary_Flag
Type = String
Cardinality = 1
MaxLength = 1
IsKey = false
IsForeignKey = false
IsRequired = false
AppSpecificInfo = CN=Summary_Flag::::
IsRequiredServerBound = false
 [End]
 [Attribute]
Name = Enabled_Flag
Type = String
Cardinality = 1
MaxLength = 1
IsKey = false
IsForeignKey = false
IsRequired = false
AppSpecificInfo = CN=Enabled_Flag::::
IsRequiredServerBound = false
 [End]
 [Attribute]
Name = Purchasing_Item_Flag
Type = String
Cardinality = 1
MaxLength = 1
IsKey = false
IsForeignKey = false
IsRequired = false
\label{eq:appSpecificInfo} \mbox{$\tt AppSpecificInfo} = \mbox{$\tt CN=Purchasing\_Item\_Flag::::}
 IsRequiredServerBound = false
 [End]
 [Attribute]
Name = Shippable_Item_Flag
Type = String
Cardinality = 1
```

```
MaxLength = 1
IsKey = false
IsForeignKey = false
IsRequired = false
AppSpecificInfo = CN=Shippable_Item_Flag::::
IsRequiredServerBound = false
[End]
[Attribute]
Name = Internal_Order_Flag
Type = String
Cardinality = 1
MaxLength = 1
IsKey = false
IsForeignKey = false
IsRequired = false
AppSpecificInfo = CN=Internal_Order_Flag::::
IsRequiredServerBound = false
[End]
[Attribute]
Name = Service_Item_Flag
Type = String
Cardinality = 1
MaxLength = 1
IsKey = false
IsForeignKey = false
IsRequired = false
AppSpecificInfo = CN=Service_Item_Flag::::
IsRequiredServerBound = false
[End]
[Attribute]
Name = Inventory_item_flag
Type = String
Cardinality = 1
MaxLength = 1
IsKey = false
IsForeignKey = false
IsRequired = false
AppSpecificInfo = CN=Inventory_item_flag::::
IsRequiredServerBound = false
[End]
[Attribute]
Name = Eng_Item_Flag
Type = String
Cardinality = 1
MaxLength = 1
IsKey = false
IsForeignKey = false
IsRequired = false
AppSpecificInfo = CN=Eng_Item_Flag::::
IsRequiredServerBound = false
 [End]
[Attribute]
Name = Inventory_Asset_flag
Type = String
Cardinality = 1
MaxLength = 1
IsKey = false
IsForeignKey = false
IsRequired = false
AppSpecificInfo = CN=Inventory_Asset_flag::::
IsRequiredServerBound = false
[End]
[Attribute]
Type = String
Cardinality = 1
MaxLength = 1
IsKey = false
IsForeignKey = false
IsRequired = false
AppSpecificInfo = CN=Purchasing_enabled_flag::::
IsRequiredServerBound = false
[End]
[Attribute]
Name = Customer_Order_Enabled_Flag
Type = String
Cardinality = 1
MaxLength = 1
IsKey = false
IsForeignKey = false
IsRequired = false
AppSpecificInfo = CN=Customer_Order_Enabled_Flag::::
IsRequiredServerBound = false
[End]
[Attribute]
Name = Internal_order_enabled_flag
Type = String
Cardinality = 1
```

```
MaxLength = 1
IsKey = false
IsForeignKey = false
IsRequired = false
AppSpecificInfo = CN=Internal_order_enabled_flag::::
 IsRequiredServerBound = false
 [Attribute]
Name = So_Transactions_Flag
Type = String
Cardinality = 1
MaxLength = 1
Iskey = false
IsForeignKey = false
IsRequired = false
AppSpecificInfo = CN=So_Transactions_Flag::::
 IsRequiredServerBound = false
[End]
[Attribute]
Name = Mtl_Transactions_Enabled_Flag
Type = String
Cardinality = 1
MaxLength = 1
Taken = false
IsKey = false
IsForeignKey = false
IsRequired = false
AppSpecificInfo = CN=Mtl_Transactions_Enabled_Flag::::
IsRequiredServerBound = false
 [End]
[Attribute]
Name = Stock_Enabled_flag
Type = String
Cardinality = 1
MaxLength = 1
IsKey = false
IsForeignKey = false
IsForeignKey = false
IsRequired = false
AppSpecificInfo = CN=Stock_Enabled_flag::::
IsRequiredServerBound = false
 [End]
 [Attribute]
Name = Bom_Enabled_Flag
Type = String
Cardinality = 1
MaxLength = 1
IsKey = false
IsForeignKey = false
IsRequired = false
AppSpecificInfo = CN=Bom_Enabled_Flag::::
IsRequiredServerBound = false
 [End]
 [Attribute]
Name = Build_in_Wip_Flag
Type = String
Cardinality = 1
MaxLength = 1
IsKey = false
IsForeignKey = false
IsRequired = false
AppSpecificInfo = CN=Build_in_Wip_Flag::::
IsRequiredServerBound = false
 [End]
 [Attribute]
Name = Revision_Qty_Control_Code
Type = Integer
Cardinality = 1
MaxLength = 1
IsKey = false
IsForeignKey = false
IsRequired = false
AppSpecificInfo = CN=Revision_Qty_Control_Code::::
IsRequiredServerBound = false
 [End]
 [Attribute]
Name = Taxable_Flag
Type = String
Cardinality = 1
MaxLength = 1
IsKey = false
IsForeignKey = false
IsRequired = false
AppSpecificInfo = CN=Taxable_Flag::::
 IsRequiredServerBound = false
 [End]
 [Attribute]
Name = Allow_Item_Desc_Update_Flag
Type = String
Cardinality = 1
```

```
MaxLength = 1
IsKey = false
IsForeignKey = false
IsRequired = false
AppSpecificInfo = CN=Allow_Item_Desc_Update_Flag::::
IsRequiredServerBound = false
[End]
[Attribute]
Name = Receipt_Required_Flag
Type = String
Cardinality = 1
MaxLength = 1
IsKey = false
IsForeignKey = false
IsRequired = false
AppSpecificInfo = CN=Receipt_Required_Flag::::
IsRequiredServerBound = false
[End]
[Attribute]
Name = Market_Price
Type = Integer
Cardinality = 1
MaxLength = 1
IsKey = false
IsForeignKey = false
IsRequired = false
AppSpecificInfo = CN=Market_Price::::
IsRequiredServerBound = false
[End]
[Attribute]
Name = RFQ_Required_Flag
Type = String
Cardinality = 1
MaxLength = 1
IsKey = false
IsForeignKey = false
IsRequired = false
AppSpecificInfo = CN=RFQ_Required_Flag::::
IsRequiredServerBound = false
[End]
[Attribute]
Name = Price_Tolerance_percent
Type = Integer
Cardinality = 1
MaxLength = 1
IsKey = false
IsForeignKey = false
IsRequired = false
AppSpecificInfo = CN=Price_Tolerance_percent::::
IsRequiredServerBound = false
[End]
[Attribute]
Name = Lot_Control_code
Type = Integer
Cardinality = 1
MaxLength = 1
Iskey = false
IsForeignKey = false
IsRequired = false
AppSpecificInfo = CN=Lot_Control_code::::
IsRequiredServerBound = false
[End]
[Attribute]
Name = Shelf_Life_Code
Type = Integer
Cardinality = 1
MaxLength = 1
IsKey = false
IsForeignKey = false
IsRequired = false
AppSpecificInfo = CN=Shelf_Life_Code::::
IsRequiredServerBound = false
[End]
[Attribute]
Name = Shelf_Life_Days
Type = Integer
Cardinality = 1
MaxLength = 1
IsKey = false
IsForeignKey = false
IsRequired = false
AppSpecificInfo = CN=Shelf_Life_Days::::
IsRequiredServerBound = false
[End]
[Attribute]
Name = Serial_Number_Control_Code
Type = Integer
Cardinality = 1
```

```
MaxLength = 1
IsKey = false
IsforeignKey = false
IsRequired = false
AppSpecificInfo = CN=Serial_Number_Control_Code::::
 IsRequiredServerBound = false
 [End]
 [Attribute]
Name = Expense_Account
Type = Integer
Cardinality = 1
MaxLength = 1
Iskey = false
IsForeignKey = false
IsRequired = false
AppSpecificInfo = CN=Expense_Account::::
 IsRequiredServerBound = false
 [Attribute]
Name = Encumbrance_Account
Type = Integer
Cardinality = 1
MaxLength = 1
IsKey = false
IsForeignKey = false
IsRequired = false
AppSpecificInfo = CN=Encumbrance_Account::::
IsRequiredServerBound = false
 [End]
[Attribute]
Name = Restrict_Subinventories_code
Type = Integer
Cardinality = 1
MaxLength = 1
IsKey = false
IsForeignKey = false
IsRequired = false
AppSpecificInfo = CN=Restrict_Subinventories_code::::
IsRequiredServerBound = false
 [End]
 [Attribute]
Name = Restrict_Locators_Code
Type = Integer
Cardinality = 1
MaxLength = 1
IsKey = false
IsForeignKey = false
IsRequired = false
AppSpecificInfo = CN=Restrict_Locators_Code::::
IsRequiredServerBound = false
 [End]
 [Attribute]
Name = Location_control_code
Type = Integer
Cardinality = 1
MaxLength = 1
IsKey = false
IsForeignKey = false
IsRequired = false
AppSpecificInfo = CN=Location_control_code::::
IsRequiredServerBound = false
 [End]
 [Attribute]
Name = Planning_Time_Fence_Code
Type = Integer
Cardinality = 1
MaxLength = 1
IsKey = false
IsForeignKey = false
IsRequired = false
AppSpecificInfo = CN=Planning_Time_Fence_Code::::
IsRequiredServerBound = false
 [End]
 [Attribute]
Name = Acceptable_rate_increase
Type = Integer
Cardinality = 1
MaxLength = 1
IsKey = false
IsForeignKey = false
IsRequired = false
AppSpecificInfo = CN=Acceptable_rate_increase::::
 IsRequiredServerBound = false
 [End]
 [Attribute]
Name = Acceptable_rate_decrease
Type = Integer
Cardinality = 1
```

```
MaxLength = 1
IsKey = false
IsForeignKey = false
IsRequired = false
AppSpecificInfo = CN=Acceptable_rate_decrease::::
IsRequiredServerBound = false
[End]
[Attribute]
Name = Panning_Time_Fence_Days
Type = Integer
Cardinality = 1
MaxLength = 1
IsKey = false
IsForeignKey = false
IsRequired = false
AppSpecificInfo = CN=Panning_Time_Fence_Days::::
IsRequiredServerBound = false
[End]
[Attribute]
Name = End_Assembly_Pegging_Flag
Type = String
Cardinality = 1
MaxLength = 1
IsKey = false
IsForeignKey = false
IsRequired = false
AppSpecificInfo = CN=End_Assembly_Pegging_Flag::::
IsRequiredServerBound = \overline{false}
[End]
[Attribute]
Name = Repetitive_Planning_Flag
Type = String
Cardinality = 1
MaxLength = 1
IsKey = false
IsForeignKey = false
IsForeignKey = false
IsRequired = false
AppSpecificInfo = CN=Repetitive_Planning_Flag::::
IsRequiredServerBound = false
[End]
[Attribute]
Name = Bom_Item_type
Type = Integer
Cardinality = 1
MaxLength = 1
IsKey = false
IsForeignKey = false
IsRequired = false
AppSpecificInfo = CN=Bom_Item_type
IsRequiredServerBound = false
[End]
[Attribute]
Name = Pick_Components_Flag
Type = String
Cardinality = 1
MaxLength = 1
IsKey = false
IsForeignKey = false
IsRequired = false
AppSpecificInfo = CN+Pick_Components_Flag::::
IsRequiredServerBound = false
[End]
[Attribute]
Type = String
Cardinality = 1
MaxLength = 1
IsKey = false
IsForeignKey = false
IsRequired = false
AppSpecificInfo = CN=Replenish_to_Order_Flag::::
IsRequiredServerBound = false
[End]
[Attribute]
Name = ATP_Components_Flag
Type = String
Cardinality = 1
MaxLength = 1
IsKey = false
IsForeignKey = false
IsRequired = false
AppSpecificInfo = CN=ATP_Components_Flag::::
IsRequiredServerBound = false
[End]
[Attribute]
Name = ATP_Flag
Type = String
Cardinality = 1
```

```
MaxLength = 1
IsKey = false
IsForeignKey = false
IsRequired = false
AppSpecificInfo = CN=ATP_Flag::::
 IsRequiredServerBound = false
 [Attribute]
Name = Wip_Supply_Type
Type = Integer
Cardinality = 1
MaxLength = 1
Iskey = false
IsForeignKey = false
IsRequired = false
AppSpecificInfo = CN=Wip_Supply_Type::::
 IsRequiredServerBound = false
[End]
[Attribute]
Name = Primary_Unit_Of_Measure
Type = String
Cardinality = 1
MaxLength = 25
IsKey = false
IsForeignKey = false
IsRequired = false
AppSpecificInfo = CN=Primary_Unit_Of_Measure::::
IsRequiredServerBound = false
 [End]
[Attribute]
Name = Allowed_Unit_lookup_code
Type = Integer
Cardinality = 1
MaxLength = 1
IsKey = false
IsForeignKey = false
IsRequired = false
AppSpecificInfo = CN=Allowed_Unit_lookup_code::::
IsRequiredServerBound = false
 [End]
 [Attribute]
Name = Cost_of_Sales_account
Type = Integer
Cardinality = 1
MaxLength = 1
IsKey = false
IsForeignKey = false
IsRequired = false
AppSpecificInfo = CN=Cost_of_Sales_account::::
IsRequiredServerBound = false
 [End]
 [Attribute]
Name = Sales_account
Type = Integer
Cardinality = 1
MaxLength = 1
IsKey = false
IsForeignKey = false
IsRequired = false
AppSpecificInfo = CN=Sales_account::::
IsRequiredServerBound = false
 [End]
 [Attribute]
Name = Inventory_Planning_code
Type = Integer
Cardinality = 1
MaxLength = 1
IsKey = false
IsForeignKey = false
IsRequired = false
AppSpecificInfo = CN=Inventory_Planning_code::::
IsRequiredServerBound = false
 [End]
 [Attribute]
Name = Planning_Make_buy_code
Type = Integer
Cardinality = 1
MaxLength = 1
IsKey = false
IsForeignKey = false
IsRequired = false
AppSpecificInfo = CN=Planning_Make_buy_code::::
 IsRequiredServerBound = false
 [End]
 [Attribute]
Name = Postprocessing_Lead_Time
Type = Integer
Cardinality = 1
```

```
MaxLength = 1
IsKey = false
IsForeignKey = false
IsRequired = false
AppSpecificInfo = CN=Postprocessing_Lead_Time::::
IsRequiredServerBound = false
[End]
[Attribute]
Name = MRP_Safety_Stock_Code
Type = Integer
Cardinality = 1
MaxLength = 1
IsKey = false
IsForeignKey = false
IsRequired = false
AppSpecificInfo = CN=MRP_Safety_Stock_Code
IsRequiredServerBound = false
[End]
[Attribute]
Name = Reversable_Type
Type = Integer
Cardinality = 1
MaxLength = 1
IsKey = false
IsForeignKey = false
IsRequired = false
AppSpecificInfo = CN=Reversable_Type::::
IsRequiredServerBound = false
[End]
[Attribute]
Name = Vendor_Warranty_Flag
Type = String
Cardinality = 1
MaxLength = 1
IsKey = false
Iskequired = false
IsRequired = false
AppSpecificInfo = CN=Vendor_Warranty_Flag::::
IsRequiredServerBound = false
[End]
[Attribute]
Name = Serviceable_Component_Flag
Type = String
Cardinality = 1
MaxLength = 1
IsKey = false
IsForeignKey = false
IsRequired = false
AppSpecificInfo = CN=Serviceable_Component_Flag::::
IsRequiredServerBound = false
[End]
[Attribute]
Name = Preventive_Maintenance_Flag
Type = String
Cardinality = 1
MaxLength = 1
IsKey = false
IsForeignKey = false
IsRequired = false
AppSpecificInfo = CN=Preventive_Maintenance_Flag::::
IsRequiredServerBound = false
[End]
[Attribute]
Name = Material_Billable_Flag
Type = String
Cardinality = 1
MaxLength = 1
IsKey = false
IsForeignKey = false
IsRequired = false
AppSpecificInfo = CN=Material_Billable_Flag::::
IsRequiredServerBound = false
[End]
[Attribute]
Name = Prorate_Service_Flag
Type = String
Cardinality = 1
MaxLength = 1
IsKey = false
IsForeignKey = false
IsRequired = false
AppSpecificInfo = CN=Prorate_Service_Flag::::
IsRequiredServerBound = false
[End]
[Attribute]
Name = Service_Duration
Type = Integer
Cardinality = 1
```

```
MaxLength = 1
IsKey = false
IsForeignKey = false
IsRequired = false
AppSpecificInfo = CN=Service_Duration::::
 IsRequiredServerBound = false
 [Attribute]
Name = Invoiceable_Item_Flag
Type = String
Cardinality = 1
MaxLength = 1
Iskey = false
IsForeignKey = false
IsRequired = false
AppSpecificInfo = CN=Invoiceable_Item_Flag::::
 IsRequiredServerBound = false
 [Attribute]
Name = Invoice_Enabled_Flag
Type = String
Cardinality = 1
MaxLength = 1
IsKey = false
IsForeignKey = false
IsRequired = false
AppSpecificInfo = CN=Invoice_Enabled_Flag::::
IsRequiredServerBound = false
 [End]
[Attribute]
Name = Must_Use_Approved_Vendor_Flag
Type = String
Cardinality = 1
MaxLength = 1
IsKey = false
IsForeignKey = false
IsRequired = false
AppSpecificInfo = CN=Must_Use_Approved_Vendor_Flag::::
IsRequiredServerBound = false
 [End]
 [Attribute]
Name = Outside_Operation_Flag
Type = String
Cardinality = 1
MaxLength = 1
IsKey = false
IsForeignKey = false
IsRequired = false
AppSpecificInfo = CN=Outside_Operation_Flag::::
IsRequiredServerBound = false
 [End]
 [Attribute]
Name = Costing_Eabled_Flag
Type = String
Cardinality = 1
MaxLength = 1
IsKey = false
IsForeignKey = false
IsRequired = false
AppSpecificInfo = CN=Costing_Eabled_Flag::::
IsRequiredServerBound = false
 [End]
 [Attribute]
Name = Auto_created_Config_Flag
Type = String
Cardinality = 1
MaxLength = 1
IsKey = false
IsForeignKey = false
IsRequired = false
AppSpecificInfo = CN=Auto_created_Config_Flag::::
IsReguiredServerBound = false
 [End]
 [Attribute]
Name = Cycle_count_enabled_flag
Type = String
Cardinality = 1
MaxLength = 1
IsKey = false
IsForeignKey = false
IsRequired = false
AppSpecificInfo = CN=Cycle_count_enabled_flag::::
 IsRequiredServerBound = false
 [End]
 [Attribute]
Name = Ship_Model_Complete_flag
Type = String
Cardinality = 1
```

```
MaxLength = 1
IsKey = false
Iskey = Talse
IsForeignKey = false
IsRequired = false
AppSpecificInfo = CN=Ship_Model_Complete_flag:::
IsRequiredServerBound = false
[End]
[Attribute]
Name = MRP_Planning_code
Type = String
Cardinality = 1
MaxLength = 1
IsKey = false
IsForeignKey = false
IsRequired = false
AppSpecificInfo = CN=MRP_Planning_code::::
IsRequiredServerBound = false
[End]
[Attribute]
Name = Return_Inspection_requirement
Type = Integer
Cardinality = 1
MaxLength = 1
IsKey = false
IsForeignKey = false
IsRequired = false
AppSpecificInfo = CN=Return_Inspection_requirement::::
IsRequiredServerBound = false
[End]
[Attribute]
Name = Container_Item_Flag
Type = String
Cardinality = 1
MaxLength = 1
IsKey = false
IsForeignKey = false
IsRequired = false
AppSpecificInfo = CN=Container_Item_Flag::::
IsRequiredServerBound = false
[End]
[Attribute]
Name = Vehicle_Item_Flag
Type = String
Cardinality = 1
MaxLength = 1
IsKey = false
IsForeignKey = false
IsRequired = false
AppSpecificInfo = CN=Vehicle_Item_Flag::::
IsRequiredServerBound = false
[End]
[Attribute]
Name = Service_Staring_Delay
Type = Integer
Cardinality = 1
MaxLength = 1
Iskey = false
IsForeignKey = false
IsRequired = false
AppSpecificInfo = CN=Service_Staring_Delay::::
IsRequiredServerBound = false
[End]
[Attribute]
Type = String
Cardinality = 1
MaxLength = 1
IsKey = false
IsForeignKey = false
IsRequired = false
AppSpecificInfo = CN=Catalog_Status_Flag::::
IsRequiredServerBound = false
[End]
[Attribute]
Name = Hazard_Class_ID
Type = Integer
Cardinality = 1
MaxLength = 1
IsKey = false
IsForeignKey = false
IsRequired = false
AppSpecificInfo = CN=Hazard_Class_ID::::
IsRequiredServerBound = false
[End]
[Attribute]
Name = Template_Id
Type = Integer
Cardinality = 1
```

```
MaxLength = 1
IsKey = false
IsForeignKey = false
IsRequired = false
AppSpecificInfo = CN=Template_Id
 IsRequiredServerBound = false
 [Attribute]
Name = Template_Name
Type = String
Cardinality = 1
MaxLength = 30
IsKey = false
IsForeignKey = false
IsRequired = false
AppSpecificInfo = CN=Template_Name
 IsRequiredServerBound = false
 [Attribute]
Name = ORACLEAPPS_Item_Revision_Interface
Type = ORACLEAPPS_Item_Revision_Interface_B0
ContainedObjectVersion = 1.0.0
Relationship = Containment
Cardinality = n
MaxLength = 1
IsKey = false
IsForeignKey = false
IsRequired = false
IsRequiredServerBound = false
 [End]
 [Attribute]
Name = ORACLEAPPS_Item_Category_Interface
Type = ORACLEAPPS_Item_Category_Interface_B0
ContainedObjectVersion = 1.0.0
Relationship = Containment
Cardinality = n
MaxLength = 1
IsKey = false
IsForeignKey = false
IsRequired = false
IsRequiredServerBound = false
 [End]
 [Attribute]
Name = ObjectEventId
Type = String
MaxLength = 255
IsKey = false
IsForeignKey = false
IsRequired = false
IsRequiredServerBound = false
 [End]
 [Verb]
Name = Create
[End]
[Verb]
Name = Delete
[End]
Name = Retrieve
[End]
 [Verb]
Name = Update
[End]
```

# **BO\_ORACLEAPPS\_ITEMRETRIEVE**

[End]

#### Business object used for testing:P

```
IsKey = true
IsForeignKey = false
IsRequired = false
AppSpecificInfo = CN=Category_ID::::
IsRequiredServerBound = false
[End]
[Attribute]
Name = Category_Set_ID
Type = Integer
Cardinality = 1
MaxLength = 1
IsKey = false
IsForeignKey = false
IsRequired = false
AppSpecificInfo = CN=Category_Set_ID::::
IsRequiredServerBound = false
[End]
[Attribute]
Name = Inventory_Item_ID
Type = Integer
Cardinality = 1
MaxLength = 1
IsKey = false
IsForeignKey = false
IsRequired = false
AppSpecificInfo = CN=Inventory_Item_ID::::
IsRequiredServerBound = false
[End]
[Attribute]
Name = Organiozation_ID
Type = Integer
Cardinality = 1
MaxLength = 1
IsKey = false
IsForeignKey = false
IsRequired = false
AppSpecificInfo = CN=Organiozation_ID::::
IsRequiredServerBound = false
[End]
[Attribute]
Name = Last_Update_Date
Type = Date
Cardinality = 1
MaxLength = 1
IsKey = false
IsForeignKey = false
IsRequired = false
AppSpecificInfo = CN=Last_Update_Date::::
IsRequiredServerBound = false
[End]
[Attribute]
Name = Last_Updated_By
Type = Integer
Cardinality = 1
MaxLength = 1
IsKey = false
IsForeignKey = false
IsRequired = false
AppSpecificInfo = CN=Last Updated By::::
IsRequiredServerBound = false
[End]
 [Attribute]
Name = Last_Update_Login
Type = Integer
Cardinality = 1
MaxLength = 1
IsKey = false
IsForeignKey = false
IsRequired = false
AppSpecificInfo = CN=Last_Update_Login::::
IsRequiredServerBound = false
[End]
[Attribute]
Name = Created_By
Type = Integer
Cardinality = 1
MaxLength = 1
Iskey = false
IsForeignKey = false
IsRequired = false
AppSpecificInfo = CN=Created_By::::
IsRequiredServerBound = false
[End]
[Attribute]
Name = Creation_Date
Type = Date
Cardinality = 1
MaxLength = 1
```

```
IsKey = false
IsForeignKey = false
IsRequired = false
AppSpecificInfo = CN=Creation_Date::::
IsRequiredServerBound = false
[End]
[Attribute]
Name = Category_Set_Name
Type = String
Cardinality = 1
MaxLength = 30
IsKey = false
IsForeignKey = false
IsRequired = false
AppSpecificInfo = CN=Category_Set_Name::::
IsRequiredServerBound = false
 [End]
[Attribute]
Name = Validate_Flag
Type = String
Cardinality = 1
MaxLength = 1
IsKey = false
IsForeignKey = false
IsRequired = false
AppSpecificInfo = CN=Validate_Flag::::
IsRequiredServerBound = false
[End]
[Attribute]
Name = Segment1
Type = String
Cardinality = 1
MaxLength = 30
IsKey = false
IsForeignKey = false
IsRequired = false
AppSpecificInfo = CN=Segment1::::
IsRequiredServerBound = false
[End]
[Attribute]
Name = Segment2
Type = String
Cardinality = 1
MaxLength = 40
IsKey = false
IsForeignKey = false
IsRequired = false
AppSpecificInfo = CN=Segment2::::
IsRequiredServerBound = false
[End]
[Attribute]
Name = Segment3
Type = String
Cardinality = 1
MaxLength = 40
IsKey = false
IsForeignKey = false
IsRequired = false
AppSpecificInfo = CN=Segment3::::
IsRequiredServerBound = false
[End]
 [Attribute]
Name = Control_Level
Type = Integer
Cardinality = 1
MaxLength = 1
Iskey = false
IsForeignKey = false
IsRequired = false
AppSpecificInfo = CN=Control_Level::::
IsRequiredServerBound = false
[End]
[Attribute]
Name = Control_Level_Disp
Type = String
Cardinality = 1
MaxLength = 80
IsKey = false
IsForeignKey = false
IsRequired = false
AppSpecificInfo = CN=Control_Level_Disp::::
IsRequiredServerBound = false
[End]
[Attribute]
Name = Category_Concat_Segs
Type = String
Cardinality = 1
MaxLength = 122
```

```
IsKey = false
           IsForeignKey = false
IsRequired = false
           AppSpecificInfo = CN=Category_Concat_Segs::::
IsRequiredServerBound = false
            [End]
            [Attribute]
           Name = ObjectEventId
Type = String
           MaxLength = 255
           IsKey = false
IsForeignKey = false
IsRequired = false
           IsRequiredServerBound = false
           [End]
            [Verb]
           Name = Create
           [End]
            [Verb]
           Name = Delete
           [End]
           [Verb]
           Name = Retrieve
           [End]
           [Verb]
           Name = Update
[End]
[End]
[BusinessObjectDefinition]
Name = ORACLEAPPS_Item_Revision_BO
Version = 1.0.0
AppSpecificInfo = TN=MTL_ITEM_REVISIONS_ALL_V
           [Attribute]
Name = Inventory_ID
Type = Integer
           Cardinality = 1
MaxLength = 1
           IsKey = true
           IsForeignKey = false
IsRequired = false
           AppSpecificInfo = CN=Inventory_ID::::
IsRequiredServerBound = false
            [End]
            [Attribute]
           Name = Organization_ID
Type = Integer
           Cardinality = 1
           MaxLength = 1
           Iskey = false
IsForeignKey = false
IsRequired = false
AppSpecificInfo = CN=Organization_ID::::
IsRequiredServerBound = false
            [End]
            [Attribute]
           Name = Revision
           Type = String
           Cardinality = 1
MaxLength = 3
           IsKey = false
IsForeignKey = false
IsRequired = false
           AppSpecificInfo = CN=Revision::::
            IsRequiredServerBound = false
            [End]
            [Attribute]
           Name = Last_Update_Date
Type = Date
Cardinality = 1
           MaxLength = 1
IsKey = false
IsForeignKey = false
IsRequired = false
           AppSpecificInfo = CN=Last_Update_Date::::
           IsRequiredServerBound = false
            [End]
            [Attribute]
           Name = Last_Updated_By
Type = Integer
           Cardinality = 1
MaxLength = 1
IsKey = false
           IsForeignKey = false
```

```
IsRequired = false
AppSpecificInfo = CN=Last_Updated_By::::
IsRequiredServerBound = false
 [End]
[Attribute]
Name = Last_Update_Login
Type = Integer
Cardinality = 1
MaxLength = 1
IsKey = false
Iskey = Talse
IsForeignKey = false
IsRequired = false
AppSpecificInfo = CN=Last_Update_Login::::
IsRequiredServerBound = false
 [End]
 [Attribute]
Name = Created By
Type = Integer
Cardinality = 1
MaxLength = 1
IsKey = false
IsForeignKey = false
IsRequired = false
AppSpecificInfo = CN=Created By::::
 IsRequiredServerBound = false
 [End]
 [Attribute]
Name = Creation_Date
Type = Date
Cardinality = 1
MaxLength = 1
IsKey = false
IsForeignKey = false
IsRequired = false
AppSpecificInfo = CN=Creation_Date::::
IsRequiredServerBound = false
 [End]
[Attribute]
Name = Change_Notice
Type = String
Cardinality = 1
MaxLength = 10
IsKey = false
IsForeignKey = false
IsRequired = false
AppSpecificInfo = CN=Change_Notice::::
IsRequiredServerBound = false
 [End]
 [Attribute]
Name = ECN_Initiation_Date
Type = Date
Cardinality = 1
MaxLength = 1
IsKey = false
IsForeignKey = false
IsRequired = false
AppSpecificInfo = CN=ECN_Initiation_Date::::
 IsRequiredServerBound = false
 [End]
 [Attribute]
Name = Implementation_date
 Type = Date
Cardinality = 1
MaxLength = 1
IsKey = false
IsForeignKey = false
IsRequired = false
AppSpecificInfo = CN=Implementation_date::::
 IsRequiredServerBound = false
 [End]
 [Attribute]
[ATTIFUTE]
Name = Implementation_Serial_Number
Type = String
Cardinality = 1
MaxLength = 30
ISKey = false
ISForeignKey = false
ISRequired = false
ISRequired = false
AppSpecificInfo = CN=Implementation_Serial_Number::::
IsRequiredServerBound = false
 [End]
[Attribute]
Name = Attribute_Category
Type = String
Cardinality = 1
MaxLength = 30
IsKey = false
IsForeignKey = false
```

```
IsRequired = false
AppSpecificInfo = CN=Attribute_Category::::
Is Required Server Bound = false\\
 [End]
[Attribute]
Name = Attribute1
Type = String
Cardinality = 1
MaxLength = 150
ISKey = false
IsForeignKey = false
IsRequired = false
AppSpecificInfo = CN=Attribute1::::
IsRequiredServerBound = false
 [End]
 [Attribute]
Name = Attribute2
 Type = String
Cardinality = 1
MaxLength = 150
IsKey = false
IsForeignKey = false
IsRequired = false
AppSpecificInfo = CN=Attribute2::::
 IsRequiredServerBound = false
 [End]
 [Attribute]
Name = Attribute3
Type = String
Cardinality = 1
MaxLength = 150
IsKey = false
IsForeignKey = false
IsRequired = false
AppSpecificInfo = CN=Attribute3::::
IsRequiredServerBound = false
 [End]
 [Attribute]
Name = Attribute4
Type = String
Cardinality = 1
MaxLength = 150
IsKey = false
IsForeignKey = false
IsRequired = false
AppSpecificInfo = CN=Attribute4::::
 IsRequiredServerBound = false
 [End]
 [Attribute]
Name = Attribute5
Type = String
Cardinality = 1
MaxLength = 150
IsKey = false
IsForeignKey = false
IsRequired = false
AppSpecificInfo = CN=Attribute5::::
IsRequiredServerBound = false
 [End]
 [Attribute]
Name = Description
Type = String
Cardinality = 1
MaxLength = 240
IsKey = false
IsForeignKey = false
IsRequired = false
AppSpecificInfo = CN=Description::::
 IsRequiredServerBound = false
 [End]
 [Attribute]
Name = ObjectEventId
Type = String
MaxLength = 255
IsKey = false
 IsForeignKey = false
IsRequired = false
 IsRequiredServerBound = false
 [End]
 [Verb]
Name = Create
[End]
[Verb]
Name = Delete
 [End]
```

```
[Verb]
            Name = Retrieve
            [End]
           [Verb]
Name = Update
[End]
[End]
[BusinessObjectDefinition]
Name = ORACLEAPPS_Item_Retrieve
Version = 1.0.0
AppSpecificInfo = TN=MTL_SYSTEM_ITEMS_FVL
            [Attribute]
           Name = Inventory_Item_ID
Type = Integer
            Cardinality = 1
            MaxLength = 1
           Iskey = true
IsForeignKey = false
IsRequired = false
AppSpecificInfo = CN=Inventory_Item_ID::::
            IsRequiredServerBound = false
            [End]
            [Attribute]
            Name = Organization_ID
Type = Integer
           Cardinality = 1
MaxLength = 1
            IsKey = false
            IsForeignKey = false
IsRequired = false
            AppSpecificInfo = CN=Organization_ID:::
            IsRequiredServerBound = false
            [End]
            [Attribute]
           Name = Primary_UOM_Code
Type = String
Cardinality = 1
MaxLength = 3
IsKey = false
            IsForeignKey = false
IsRequired = false
            AppSpecificInfo = CN=Primary_UOM_Code::::
            IsRequiredServerBound = false
            [End]
            [Attribute]
            Name = Primary_Unit_Of_Measure
           Type = String
Cardinality = 1
MaxLength = 25
            IsKey = false
           IsForeignKey = false
IsRequired = false
AppSpecificInfo = CN=Primary_Unit_Of_Measure::::
            IsRequiredServerBound = false
            [End]
            [Attribute]
           Name = Item_Type
Type = String
            Cardinality = 1
            MaxLength = 30
           Iskey = false
IsForeignKey = false
IsRequired = false
AppSpecificInfo = CN=Item_Type::::
            IsRequiredServerBound = false
            [Attribute]
            Name = Inventory_Item_Status_Code
            Type = String
           Iype = String
Cardinality = 1
MaxLength = 10
Iskey = false
IsForeignKey = false
IsRequired = false
AppSpecificInfo = CN=Inventory_Item_Status_Code::::
IsRequiredConventory_Status_Code:::
            IsRequiredServerBound = false
            [End]
            [Attribute]
           Name = Item_Catalog_Group_Id
Type = Integer
Cardinality = 1
MaxLength = 1
            IsKey = false
            IsForeignKey = false
IsRequired = false
            AppSpecificInfo = CN=Item_Catalog_Group_Id::::
```

```
IsRequiredServerBound = false
[End]
[Attribute]
Name = Catalog_Status_Flag
Type = String
Cardinality = 1
MaxLength = 1
IsKey = false
IsForeignKey = false
IsRequired = false
AppSpecificInfo = CN=Catalog_Status_Flag::::
IsRequiredServerBound = false
[End]
[Attribute]
Name = Inventory_Item_Flag
Type = String
Cardinality = 1
MaxLength = 1
IsKey = false
IsForeignKey = false
IsRequired = false
AppSpecificInfo = CN=Inventory_Item_Flag::::
IsRequiredServerBound = false
[End]
[Attribute]
Name = Stock_Enabled_Flag
Type = String
Cardinality = 1
MaxLength = 1
IsKey = false
IsForeignKey = false
IsRequired = false
AppSpecificInfo = CN=Stock Enabled Flag::::
IsRequiredServerBound = false
[End]
[Attribute]
Name = Mtl_Transaction_Enabled_Flag
Type = String
Cardinality = 1
MaxLength = 1
IsKey = false
IsForeignKey = false
IsRequired = false
AppSpecificInfo = CN=Mtl_Transaction_Enabled_Flag::::
IsRequiredServerBound = \overline{f}alse
[End]
[Attribute]
Name = Check Shortage Flag
Type = String
Cardinality = 1
MaxLength = 1
IsKey = false
IsForeignKey = false
IsRequired = false
AppSpecificInfo = CN=Check_Shortage_Flag::::
IsRequiredServerBound = false
[End]
[Attribute]
Name = Revision_Qty_Control_code
Type = Integer
Cardinality = 1
MaxLength = 1
IsKey = false
IsForeignKey = false
IsRequired = false
AppSpecificInfo = CN=Revision_Qty_Control_code::::
IsRequiredServerBound = false
[End]
[Attribute]
Name = Reservable_Type
Type = Integer
Cardinality = 1
MaxLength = 1
MAXLength = 1
ISKey = false
IsForeignKey = false
IsRequired = false
AppSpecificInfo = CN=Reservable_Type::::
IsRequiredServerBound = false
[End]
[Attribute]
Name = Shelf_Life_Code
Type = Integer
Cardinality = 1
MaxLength = 1
IsKey = false
IsForeignKey = false
IsRequired = false
AppSpecificInfo = CN=Shelf_Life_Code::::
```

```
IsRequiredServerBound = false
 [End]
[Attribute]
Name = Cycle_Count_Enabled_Flag
Type = String
Cardinality = 1
MaxLength = 1
IsKey = false
IsForeignKey = false
IsRequired = false
AppSpecificInfo = CN=Cycle_Count_Enabled_Flag::::
IsRequiredServerBound = false
[End]
[Attribute]
Name = Lot_Control_Code
Type = Integer
Cardinality = 1
MaxLength = 1
IsKey = false
IsForeignKey = false
IsRequired = false
AppSpecificInfo = CN=Lot_Control_Code::::
IsRequiredServerBound = false
[End]
[Attribute]
Name = Serial_number_Control_Code
Type = Integer
Cardinality = 1
MaxLength = 1
IsKey = false
IsForeignKey = false
IsRequired = false
AppSpecificInfo = CN=Serial number Control Code::::
IsRequiredServerBound = false
 [End]
[Attribute]
Name = Location_control_Code
Type = Integer
Cardinality = 1
MaxLength = 1
IsKey = false
IsForeignKey = false
IsRequired = false
AppSpecificInfo = CN=Location_control_Code::::
IsRequiredServerBound = false
[End]
[Attribute]
Name = Bom Enabled Flag
Type = String
Cardinality = 1
MaxLength = 1
IsKey = false
IsForeignKey = false
IsRequired = false
AppSpecificInfo = CN=Bom_Enabled_Flag::::
IsRequiredServerBound = false
[End]
[Attribute]
Name = Bom_Item_Type
Type = Integer
Cardinality = 1
MaxLength = 1
IsKey = false
IsForeignKey = false
IsRequired = false
AppSpecificInfo = CN=Bom_Item_Type::::
IsRequiredServerBound = false
[End]
[Attribute]
Name = Eng_Item_Flag
Type = String
Cardinality = 1
MaxLength = 1
MaxLength = 1
ISKey = false
IsForeignKey = false
IsRequired = false
AppSpecificInfo = CN=Eng_Item_Flag::::
IsRequiredServerBound = false
 [End]
 [Attribute]
Name = Engineering_ECN_Code
Type = String
Cardinality = 1
MaxLength = 50
IsKey = false
IsForeignKey = false
IsRequired = false
AppSpecificInfo = CN=Engineering_ECN_Code::::
```

```
IsRequiredServerBound = false
[End]
[Attribute]
Name = Costing_Enabled_Flag
Type = String
Cardinality = 1
MaxLength = 1
IsKey = false
IsForeignKey = false
IsRequired = false
AppSpecificInfo = CN=Costing_Enabled_Flag::::
IsRequiredServerBound = false
[End]
[Attribute]
Name = Inventory_Adder_Flag
Type = String
Cardinality = 1
MaxLength = 1
IsKey = false
IsForeignKey = false
IsRequired = false
AppSpecificInfo = CN=Inventory_Adder_Flag::::
IsRequiredServerBound = false
[End]
[Attribute]
Name = Cost_Of_Sales_Account
Type = Integer
Cardinality = 1
MaxLength = 1
IsKey = false
IsForeignKey = false
IsRequired = false
AppSpecificInfo = CN=Cost Of Sales Account::::
IsRequiredServerBound = false
[End]
[Attribute]
Name = Purchasing_Item_Flag
Type = String
Cardinality = 1
MaxLength = 1
IsKey = false
IsForeignKey = false
IsRequired = false
AppSpecificInfo = CN=Purchasing_Item_Flag::::
IsRequiredServerBound = false
[End]
[Attribute]
Name = Purchasing Tax Code
Type = String
Cardinality = 1
MaxLength = 50
IsKey = false
IsForeignKey = false
IsRequired = false
AppSpecificInfo = CN=Purchasing_Tax_Code::::
IsRequiredServerBound = false
[End]
[Attribute]
Name = List_Price_Per_Unit
Type = Integer
Cardinality = 1
MaxLength = 1
IsKey = false
IsForeignKey = false
IsRequired = false
AppSpecificInfo = CN=List_Price_Per_Unit::::
IsRequiredServerBound = false
[End]
[Attribute]
Name = Market_Price
Type = Integer
Cardinality = 1
MaxLength = 1
MAXLength = 1
ISKey = false
IsForeignKey = false
IsRequired = false
AppSpecificInfo = CN=Market_Price::::
IsRequiredServerBound = false
[End]
[Attribute]
Name = Encumbrance_Account
Type = Integer
Cardinality = 1
MaxLength = 1
IsKey = false
IsForeignKey = false
IsRequired = false
AppSpecificInfo = CN=Encumbrance_Account::::
```

```
IsRequiredServerBound = false
 [End]
[Attribute]
Name = Expense_Account
Type = Integer
Cardinality = 1
MaxLength = 1
IsKey = false
IsForeignKey = false
IsRequired = false
AppSpecificInfo = CN=Expense_Account::::
IsRequiredServerBound = false
[End]
[Attribute]
Name = Weight_UOM_Code
Type = String
Cardinality = 1
MaxLength = 3
IsKey = false
IsForeignKey = false
IsRequired = false
AppSpecificInfo = CN=Weight_UOM_Code::::
IsRequiredServerBound = false
[End]
[Attribute]
Name = Unit_Weight
Type = Integer
Cardinality = 1
MaxLength = 1
IsKey = false
IsForeignKey = false
IsRequired = false
AppSpecificInfo = CN=Unit Weight::::
IsRequiredServerBound = false
 [End]
[Attribute]
Name = Volume_UOM_Code
Type = String
Cardinality = 1
MaxLength = 3
IsKey = false
IsForeignKey = false
IsRequired = false
AppSpecificInfo = CN=Volume_UOM_Code::::
IsRequiredServerBound = false
[End]
[Attribute]
Name = Unit Volume
Type = Integer
Cardinality = 1
MaxLength = 1
IsKey = false
IsForeignKey = false
IsRequired = false
AppSpecificInfo = CN=Unit_Volume::::
IsRequiredServerBound = false
[End]
[Attribute]
Name = Planner_Code
Type = String
Cardinality = 1
MaxLength = 10
Iskey = false
IsForeignKey = false
IsRequired = false
AppSpecificInfo = CN=Planner_Code::::
IsRequiredServerBound = false
[End]
[Attribute]
Name = Sales_Account
Type = Integer
Cardinality = 1
MaxLength = 1
MaxLength = 1
ISKey = false
IsForeignKey = false
IsRequired = false
AppSpecificInfo = CN=Sales_Account::::
IsRequiredServerBound = false
 [End]
 [Attribute]
Name = Segment1
Type = String
Cardinality = 1
MaxLength = 40
IsKey = false
IsForeignKey = false
IsRequired = false
AppSpecificInfo = CN=Segment1::::
```

```
IsRequiredServerBound = false
 [End]
 [Attribute]
Name = Segment2
Type = String
Cardinality = 1
MaxLength = 40
 IsKey = false
IsForeignKey = false
IsRequired = false
 AppSpecificInfo = CN=Segment2::::
IsRequiredServerBound = false
 [End]
 [Attribute]
Name = Segment3
Type = String
Cardinality = 1
MaxLength = 40
IsKey = false
IsForeignKey = false
IsForeignKey = false
IsRequired = false
AppSpecificInfo = CN=Segment3::::
IsRequiredServerBound = false
 [End]
 [Attribute]
Name = Created_By
Type = Integer
Cardinality = 1
MaxLength = 1
IsKey = false
IsForeignKey = false
IsRequired = false
AppSpecificInfo = CN=Created By::::
 IsRequiredServerBound = false
 [End]
 [Attribute]
Name = Creation_Date
Type = Date
Cardinality = 1
MaxLength = 1
IsKey = false
IsForeignKey = false
IsRequired = false
 AppSpecificInfo = CN=Creation_Date::::
 IsRequiredServerBound = false
 [End]
 [Attribute]
Name = Last_Update_Date
Type = Date
Cardinality =
MaxLength = 1
IsKey = false
IsForeignKey = false
IsRequired = false
AppSpecificInfo = CN=Last_Update_Date::::
 IsRequiredServerBound = \overline{false}
 [End]
 [Attribute]
Name = Last_Updated_By
Type = Integer
Cardinality = 1
MaxLength = 1
IsKey = false
IsForeignKey = false
IsRequired = false
AppSpecificInfo = CN=Last_Updated_By::::
 IsRequiredServerBound = false
 [End]
 [Attribute]
Name = Last_Update_Login
Type = Integer
Cardinality = 1
MaxLength = 1
MAXLengtn = 1
ISKey = false
IsForeignKey = false
IsRequired = false
AppSpecificInfo = CN=Last_Update_Login::::
 IsRequiredServerBound = false
 [End]
 [Attribute]
Name = Description
Type = String
Cardinality = 1
MaxLength = 240
IsKey = false
IsForeignKey = false
IsRequired = false
AppSpecificInfo = CN=Description::::
```

```
IsRequiredServerBound = false
 [End]
 [Attribute]
Name = ORACLEAPPS_Item_Category_B0
Type = ORACLEAPPS_Item_Category_B0
ContainedObjectVersion = 1.0.0
 Relationship = Containment
Cardinality = n
MaxLength = 1
Iskey = false
IsForeignKey = false
IsRequired = false
 IsRequiredServerBound = false
 [End]
 [Attribute]
 Name = ORACLEAPPS_Item_Revision_BO
 Type = ORACLEAPPS_Item_Revision_BO
ContainedObjectVersion = 1.0.0
Containedubjectversion = 1.
Relationship = Containment
Cardinality = n
MaxLength = 1
Iskey = false
IsForeignKey = false
IsRequired = false
 IsRequiredServerBound = false
 [End]
 [Attribute]
Name = ObjectEventId
Type = String
MaxLength = 255
IsKey = false
IsForeignKey = false
IsRequired = false
 IsRequiredServerBound = false
 [End]
 [Verb]
Name = Create
[End]
[Verb]
Name = Delete
 [End]
 [Verb]
Name = Retrieve
[End]
[Verb]
Name_= Update
 [End]
```

## **BO\_ORACLEAPPS\_ORDER**

[End]

## Business object used for testing:

```
[ReposCopy]
Version = 3.1.0
[End]
[BusinessObjectDefinition]
Name = ORACLEAPPS_Order_SalesCredits_Interface_BO
Version = 1.0.0
AppSpecificInfo = TN=OE CREDITS IFACE ALL
          [Attribute]
          Name = Order_Source_ID
Type = Integer
         Cardinality = 1
MaxLength = 1
IsKey = false
          IsForeignKey = false
IsRequired = false
          AppSpecificInfo = CN=Order_Source_ID::::
          IsRequiredServerBound = false
           [End]
          [Attribute]
         Name = Context
Type = String
Cardinality = 1
MaxLength = 30
IsKey = false
          IsForeignKey = false
IsRequired = false
          AppSpecificInfo = CN=Context::::
          IsRequiredServerBound = false
```

```
[End]
 [Attribute]
Name = Attribute1
Type = String
Cardinality = 1
MaxLength = 150
IsKey = false
IsForeignKey = false
IsRequired = false
AppSpecificInfo = CN=Attribute1::::
 IsRequiredServerBound = false
 [End]
 [Attribute]
Name = Attribute2
Type = String
Cardinality = 1
MaxLength = 150
 IsKey = false
IsForeignKey = false
IsRequired = false
AppSpecificInfo = CN=Attribute2::::
 IsRequiredServerBound = false
 [End]
 [Attribute]
Name = Attribute3
Type = String
Cardinality = 1
MaxLength = 150
maxLength = 150
IsKey = false
IsForeignKey = false
IsRequired = false
AppSpecificInfo = CN=Attribute3
 IsRequiredServerBound = false
 [End]
 [Attribute]
Name = Attribute4
Type = String
Cardinality = 1
MaxLength = 150
IsKey = false
IsForeignKey = false
IsRequired = false
AppSpecificInfo = CN=Attribute4::::
 IsRequiredServerBound = false
 [End]
 [Attribute]
Name = Attribute5
Type = String
Type - String
Cardinality = 1
MaxLength = 150
IsKey = false
IsForeignKey = false
IsRequired = false
 AppSpecificInfo = CN=Attribute5::::
Is Required Server Bound = false \\
[End]
[Attribute]
Name = Created_By
Type = Integer
Cardinality = 1
MaxLength = 1
IsKey = false
IsForeignKey = false
IsRequired = false
AppSpecificInfo = CN=Created_By::::
IsRequiredServerBound = false
 [End]
 [Attribute]
Name = Creation_Date
Type = Date
Cardinality = 1
MaxLength = 1
IsKey = false
IsForeignKey = false
IsRequired = true
AppSpecificInfo = CN=Creation_Date::::
 IsRequiredServerBound = false
 [End]
 [Attribute]
Name = Last_Update_Date
Type = Date
Cardinality = 1
MaxLength = 1
IsKey = false
IsForeignKey = false
IsRequired = true
AppSpecificInfo = CN=Last_Update_Date::::
IsRequiredServerBound = false
```

```
[End]
[Attribute]
Name = Last_Update_login
Type = Integer
Cardinality = 1
MaxLength = 1
IsKey = false
IsForeignKey = false
IsRequired = false
AppSpecificInfo = CN=Last_Update_Date::::
IsRequiredServerBound = false
 [End]
 [Attribute]
Name = Last_Updated_By
Type = Integer
Cardinality = 1
MaxLength = 1
IsKey = false
IsForeignKey = false
IsRequired = true
AppSpecificInfo = CN=Last_Updated_By::::
IsRequiredServerBound = false
 [End]
 [Attribute]
Name = Operation_Code
Type = String
Cardinality = 1
MaxLength = 30
IsKey = false
IsForeignKey = false
IsRequired = true
AppSpecificInfo = CN=Operation_Code::::
 IsRequiredServerBound = false
 [Attribute]
Name = Orig_Sys_Credit_Ref
Type = String
Cardinality = 1
MaxLength = 50
IsKey = false
IsForeignKey = false
IsRequired = false
AppSpecificInfo = CN=Orig_Sys_Credit_Ref::::
 IsRequiredServerBound = false
 [End]
 [Attribute]
Name = Orig_Sys_Document_Ref
Type = String
Cardinality = 1
MaxLength = 50
IsKey = true
IsForeignKey = true
IsRequired = false
AppSpecificInfo = CN=Orig_Sys_Document_Ref:FK=Orig_Sys_Document_Ref::: IsRequiredServerBound = false
 [End]
 [Attribute]
[Attribute]
Name = Orig_Sys_Line_Ref
Type = String
Cardinality = 1
MaxLength = 50
IsKey = false
IsForeignKey = false
IsRequired = false
AppSpecificInfo = CN=Orig_Sys_Line_Ref:FK=Orig_Sys_Line_Ref::: IsRequiredServerBound = false
 [End]
 [Attribute]
Name = Orig Sys Shipment Ref
Type = String
Cardinality = 1
MaxLength = 50
IsKey = false
IsForeignKey = false
IsRequired = false
AppSpecificInfo = CN=Orig_Sys_Shipment_Ref::::
 IsRequiredServerBound = false
 [End]
 [Attribute]
Name = Percent
Type = Integer
Cardinality = 1
MaxLength = 1
IsKey = false
IsForeignKey = false
IsRequired = false
AppSpecificInfo = CN=Percent::::
IsRequiredServerBound = false
```

```
[End]
            [Attribute]
           Name = Sales_Credit_ID
Type = Integer
           Cardinality = 1
MaxLength = 1
IsKey = false
           IsForeignKey = false
IsRequired = false
           AppSpecificInfo = CN=Sales_Credit_ID::::
            IsRequiredServerBound = false
            [End]
            [Attribute]
           Name = Sales_Credit_Type_ID
Type = Integer
           Cardinality = 1
           MaxLength = 1
           IsKey = false
           IsForeignKey = false
IsRequired = false
AppSpecificInfo = CN=Sales_Credit_Type_ID::::
            IsRequiredServerBound = false
            [End]
            [Attribute]
           Name = SalesRep_Id
Type = Integer
           Cardinality = 1
MaxLength = 1
           IsKey = false
IsForeignKey = false
IsRequired = false
AppSpecificInfo = CN=SalesRep_Id::::
            IsRequiredServerBound = false
            [End]
            [Attribute]
           Name = ObjectEventId
           Type = String
           MaxLength = 255
IsKey = false
IsForeignKey = false
IsRequired = false
            IsRequiredServerBound = false
           [End]
           [Verb]
           Name = Create
[End]
           [Verb]
Name = Delete
           [End]
            [Verb]
           Name = Retrieve
           [End]
           [Verb]
Name = Update
           [End]
[BusinessObjectDefinition]
Name = ORACLEAPPS_Order_PriceAdj_Interface_BO
Version = 1.0.0
AppSpecificInfo = TN=OE_PRICE_ADJS_IFACE_ALL
           [Attribute]
           Name = Order_Source_Id
Type = Integer
           Cardinality = 1
           MaxLength = 1
           IsKey = false
           IsForeignKey = false
IsForeignKey = false
IsRequired = false
AppSpecificInfo = CN=Order_Source_Id:::
IsForeign = false
            [End]
            [Attribute]
           Name = Orig_Sys_Document_Ref
Type = String
           Cardinality = 1
MaxLength = 50
           IsKey = true
           IsForeignKey = true
IsRequired = false
           AppSpecificInfo = CN=Orig_Sys_Document_Ref:FK=Orig_Sys_Document_Ref:::IsRequiredServerBound = false
            [End]
            [Attribute]
```

```
Name = Orig_Sys_Line_Ref
Type = String
Cardinality = 1
MaxLength = 50
IsKey = false
IsForeignKey = false
IsRequired = false
AppSpecificInfo = CN=Orig_Sys_Line_Ref:FK=Orig_Sys_Line_Ref:::
IsRequiredServerBound = false
[End]
[Attribute]
Name = Orig_Sys_Shipment_Ref
Type = String
Cardinality = 1
MaxLength = 50
IsKey = false
IsForeignKey = false
IsRequired = false
AppSpecificInfo = CN=Orig_Sys_Shipment_Ref::::
IsRequiredServerBound = false
[End]
[Attribute]
Name = Orig_Sys_Discount_Ref
Type = String
Cardinality = 1
MaxLength = 50
Iskey = false
IsForeignKey = false
IsRequired = false
AppSpecificInfo = CN=Orig_Sys_Discount_Ref::::
IsRequiredServerBound = false
[End]
[Attribute]
Name = Creation_Date
Type = Date
Cardinality = 1
MaxLength = 1
Iskey = false
IsForeignKey = false
IsRequired = true
AppSpecificInfo = CN=Creation_Date::::
IsRequiredServerBound = false
[End]
 [Attribute]
Name = Created_By
Type = Integer
Cardinality = 1
MaxLength = 1
IsKey = false
IsForeignKey = false
IsRequired = true
AppSpecificInfo = CN=Created_By::::
IsRequiredServerBound = false
[End]
[Attribute]
Name = Last_Update_Date
Type = Date
Cardinality = 1
MaxLength = 1
IsKey = false
IsForeignKey = false
IsRequired = true
AppSpecificInfo = CN=Last_Update_Date::::
IsRequiredServerBound = false
[End]
[Attribute]
Name = Last_Update_Login
Type = Integer
Cardinality = 1
MaxLength = 1
IsKey = false
IsForeignKey = false
IsForeignKey = false
IsRequired = false
AppSpecificInfo = CN=Last_Update_Login::::
IsRequiredServerBound = false
[End]
[Attribute]
Name = Last_Updated_By
Type = Integer
Cardinality = 1
MaxLength = 1
IsKey = false
IsForeignKey = false
IsRequired = true
AppSpecificInfo = CN=Last_Updated_By::::
IsRequiredServerBound = false
 [End]
[Attribute]
```

```
Name = Automatic_Flag
Type = String
Cardinality = 1
MaxLength = 1
IsKey = false
IsForeignKey = false
IsRequired = true
AppSpecificInfo = CN=Automatic_Flag::::
IsRequiredServerBound = false
[End]
[Attribute]
Name = Context
Type = String
Cardinality = 1
MaxLength = 30
IsKey = false
IsForeignKey = false
IsRequired = false
AppSpecificInfo = CN=Context::::
IsRequiredServerBound = false
[End]
[Attribute]
Name = Attribute1
Type = String
Cardinality = 1
MaxLength = 240
IsKey = false
IsForeignKey = false
IsRequired = false
AppSpecificInfo = CN=Attribute1::::
IsRequiredServerBound = false
[End]
[Attribute]
Name = Attribute2
Type = String
Cardinality = 1
MaxLength = 240
IsKey = false
IsForeignKey = false
IsRequired = false
AppSpecificInfo = CN=Attribute2::::
IsRequiredServerBound = false
[End]
[Attribute]
Name = Attribute3
Type = String
Cardinality = 1
MaxLength = 240
IsKey = false
IsForeignKey = false
IsRequired = false
AppSpecificInfo = CN=Attribute3::::
IsRequiredServerBound = false
[End]
[Attribute]
Name = Attribute4
Type = String
Cardinality = 1
MaxLength = 240
IsKey = false
IsForeignKey = false
IsRequired = false
AppSpecificInfo = CN=Attribute4::::
IsRequiredServerBound = false
[End]
[Attribute]
Name = Attribute5
Type = String
Cardinality =
MaxLength = 240
IsKey = false
Iskor - Idise
IsForeignKey = false
IsRequired = false
AppSpecificInfo = CN=Attribute5::::
IsRequiredServerBound = false
[End]
[Attribute]
Name = List_Header_Id
Type = Integer
Cardinality = 1
MaxLength = 1
IsKey = false
IsForeignKey = false
IsRequired = false
AppSpecificInfo = CN=List Header Id::::
IsRequiredServerBound = false
[End]
[Attribute]
```

```
Name = List_Name
Type = String
Cardinality = 1
MaxLength = 240
IsKey = false
IsForeignKey = false
IsRequired = false
AppSpecificInfo = CN=List_Name::::
IsRequiredServerBound = false
[End]
[Attribute]
Name = List_Line_Id
Type = Integer
Cardinality = 1
MaxLength = 1
IsKey = false
IsForeignKey = false
IsRequired = false
AppSpecificInfo = CN=List_Line_Id::::
IsRequiredServerBound = false
[End]
[Attribute]
Name = Change Reason Code
Type = String
Cardinality = 1
MaxLength = 30
Iskey = false
IsForeignKey = false
IsRequired = false
AppSpecificInfo = CN=Change_Reason_Code::::
IsRequiredServerBound = false
[End]
[Attribute]
Name = Change_Reason_Text
Type = String
Cardinality = 1
MaxLength = 2000
Iskey = false
IsForeignKey = false
IsRequired = false
AppSpecificInfo = CN=Change_Reason_Text::::
IsRequiredServerBound = false
[End]
 [Attribute]
Name = Discount_Id
Type = Integer
Cardinality = 1
MaxLength = 1
Iskey = false
IsForeignKey = false
IsRequired = false
AppSpecificInfo = CN=Discount_Id::::
IsRequiredServerBound = false
[End]
[Attribute]
Name = Discount_Line_Id
Type = Integer
Cardinality = 1
MaxLength = 1
IsKey = false
IsForeignKey = false
IsRequired = false
AppSpecificInfo = CN=Discount_Line_Id::::
IsRequiredServerBound = false
[End]
[Attribute]
Name = Discount_Name
Type = String
Cardinality = 1
MaxLength = 240
IsKey = false
Iskey - Idise
IsForeignKey = false
IsRequired = false
AppSpecificInfo = CN=Discount_Name::::
IsRequiredServerBound = false
[End]
[Attribute]
Name = Operation_Code
Type = String
Cardinality = 1
MaxLength = 30
IsKey = false
IsForeignKey = false
IsRequired = true
AppSpecificInfo = CN=Operation Code::::
IsRequiredServerBound = false
 [End]
[Attribute]
```

```
Name = Operand
Type = Integer
           Cardinality = 1
MaxLength = 1
IsKey = false
           IsForeignKey = false
IsRequired = false
           AppSpecificInfo = CN=Operand::::
           IsRequiredServerBound = false
           [End]
           [Attribute]
           Name = Pricing_Phase_ID
Type = Integer
           Cardinality = 1
MaxLength = 1
IsKey = false
           IsForeignKey = false
IsRequired = false
           AppSpecificInfo = CN=Pricing_Phase_ID::::
IsRequiredServerBound = false
           [End]
           [Attribute]
           Name = Adjustment Amount
           Type = Integer
           Cardinality = 1
           MaxLength = 1
           IsKey = false
           IsForeignKey = false
IsRequired = true
AppSpecificInfo = CN=Adjusted_Amount
           IsRequiredServerBound = false
           [End]
           [Attribute]
           Name = ObjectEventId
           Type = String
          MaxLength = 255
IsKey = false
IsForeignKey = false
IsRequired = false
           IsRequiredServerBound = false
           [End]
           [Verb]
           Name = Create
           [End]
           [Verb]
Name = Delete
           [End]
           [Verb]
           Name = Retrieve
           [End]
           [Verb]
           Name = Update
           [End]
[End]
[BusinessObjectDefinition]
Name = ORACLEAPPS_Order_PriceAtts_Interface_BO
Version = 1.0.0
AppSpecificInfo = TN=OE_PRICE_ATTS_IFACE_ALL
           [Attribute]
           Name = Order_Source_ID
Type = Integer
           Cardinality = 1
MaxLength = 1
           IsKey = false
IsForeignKey = false
IsRequired = false
           AppSpecificInfo = CN=Order_Source_ID::::
           IsRequiredServerBound = fallse
           [End]
           [Attribute]
           Name = Orig_Sys_Document_Ref
Type = String
           Cardinality = 1
MaxLength = 50
IsKey = true
           Iskey = true
IsForeignKey = true
IsRequired = false
AppSpecificInfo = CN=Orig_Sys_Document_Ref:FK=Orig_Sys_Document_Ref:::
IsRequiredServerBound = false
           [End]
           [Attribute]
           Name = Orig_Sys_Line_Ref
           Type = String
```

```
Cardinality = 1
MaxLength = 50
IsKey = false
IsForeignKey = false
IsRequired = false
AppSpecificInfo = CN=Orig_Sys_Line_Ref::::
IsRequiredServerBound = false
[Attribute]
Name = Orig_Sys_Shipment_Ref
Type = String
Cardinality = 1
MaxLength = 50
IsKey = false
IsForeignKey = false
IsRequired = false
AppSpecificInfo = CN=Orig_Sys_Shipment_Ref::::
IsReguiredServerBound = false
 [End]
[Attribute]
Name = Creation_Date
Type = Date
Cardinality = 1
MaxLength = 1
IsKey = false
IsForeignKey = false
IsRequired = true
AppSpecificInfo = CN=Creation_Date::::
IsRequiredServerBound = false
[End]
[Attribute]
Name = Created_By
Type = Integer
Cardinality = 1
MaxLength = 1
IsKey = false
IsForeignKey = false
IsRequired = true
AppSpecificInfo = CN=Created_By::::
IsRequiredServerBound = false
[End]
[Attribute]
Name = Last Update Date
Type = Date
Cardinality = 1
MaxLength = 1
Iskey = false
IsForeignKey = false
IsRequired = true
AppSpecificInfo = CN=Last_Update_Date::::
IsRequiredServerBound = false
 [Attribute]
Name = Last_Updated_By
Type = Integer
Cardinality = 1
MaxLength = 1
IsKey = false
IsForeignKey = false
IsRequired = true
AppSpecificInfo = CN=Last_Updated_By::::
IsRequiredServerBound = false
[End]
[Attribute]
Name = Last_Update_Login
Type = Integer
Cardinality = 1
MaxLength = 1
IsKey = false
IsForeignKey = false
IsRequired = false
AppSpecificInfo = CN=Last_Update_Login::::
IsRequiredServerBound = false
[End]
[Attribute]
Name = Pricing_Context
Type = String
Cardinality = 1
MaxLength = 30
IsKey = false
IsForeignKey = false
IsRequired = false
AppSpecificInfo = CN=Pricing_Context::::
IsRequiredServerBound = false
[End]
[Attribute]
Name = Pricing_Attribute1
Type = String
```

```
Cardinality = 1
MaxLength = 240
IsKey = false
IsForeignKey = false
IsRequired = false
AppSpecificInfo = CN=Pricing_Attributel::::
IsRequiredServerBound = false
[End]
[Attribute]
Name = Pricing_Attribute2
Type = String
Cardinality = 1
MaxLength = 240
IsKey = false
IsForeignKey = false
IsRequired = false
AppSpecificInfo = CN=Pricing Attribute2::::
IsRequiredServerBound = false
[End]
[Attribute]
Name = Pricing_Attribute3
Type = String
Cardinality = 1
MaxLength = 240
IsKey = false
IsForeignKey = false
IsRequired = false
AppSpecificInfo = CN=Pricing_Attribute3::::
IsRequiredServerBound = false
[End]
[Attribute]
Name = Pricing_Attribute4
Type = String
Cardinality = 1
MaxLength = 240
IsKey = false
IsForeignKey = false
IsRequired = false
AppSpecificInfo = CN=Pricing_Attribute4::::
IsRequiredServerBound = false
[End]
[Attribute]
Name = Pricing Attribute5
Type = String
Cardinality = 1
MaxLength = 240
IsKey = false
IsForeignKey = false
IsRequired = false
AppSpecificInfo = CN=Pricing_Attribute5::::
IsRequiredServerBound = false
[End]
[Attribute]
Name = Context
Type = String
Cardinality = 1
MaxLength = 30
IsKey = false
IsForeignKey = false
IsRequired = false
AppSpecificInfo = CN=Context
IsRequiredServerBound = false
[End]
[Attribute]
Name = Attribute1
Type = String
Cardinality = 1
MaxLength = 240
IsKey = false
IsForeignKey = false
IsRequired = false
AppSpecificInfo = CN=Attribute1::::
Is Required Server Bound = false \\
[End]
[Attribute]
Name = Attribute2
Type = String
Type = String
Cardinality = 1
MaxLength = 240
IsKey = false
IsForeignKey = false
IsRequired = false
AppSpecificInfo = CN=Attribute2::::
IsRequiredServerBound = false
[End]
[Attribute]
Name = Attribute3
Type = String
```

```
Cardinality = 1
MaxLength = 240
IsKey = false
            IsForeignKey = false
IsRequired = false
AppSpecificInfo = CN=Attribute3::::
             IsRequiredServerBound = false
             [Attribute]
            Name = Attribute4
Type = String
            Cardinality = 1
MaxLength = 240
IsKey = false
            IsForeignKey = false
IsRequired = false
            AppSpecificInfo = CN=Attribute4::::
IsRequiredServerBound = false
             [End]
             [Attribute]
           Name = Attribute5
Type = String
Cardinality = 1
MaxLength = 240
IsKey = false
            IsForeignKey = false
IsRequired = false
            AppSpecificInfo = CN=Attribute5::::
IsRequiredServerBound = false
             [End]
             [Attribute]
            Name = Operation_Code
Type = String
            Cardinality = 1
MaxLength = 30
            IsKey = false
           IsForeignKey = false
IsRequired = true
AppSpecificInfo = CN=Operation_Code::::
IsRequiredServerBound = false
             [End]
             [Attribute]
            Name = Flex_Title
Type = String
           Cardinality = 1
MaxLength = 60
            Iskey = false
IsForeignKey = false
IsRequired = true
AppSpecificInfo = CN=Flex_Title::::
             IsRequiredServerBound = false
             [Attribute]
            Name = ObjectEventId
Type = String
           MaxLength = 255
IsKey = false
IsForeignKey = false
IsRequired = false
             IsRequiredServerBound = false
             [End]
             [Verb]
            Name = Create
            [End]
            [Verb]
            Name = Delete
            [End]
            [Verb]
            Name = Retrieve
            [End]
            [Verb]
            Name = Update
            [End]
[BusinessObjectDefinition]
Name = ORACLEAPPS_Order_LotSerial_Interface_BO
Version = 1.0.0
AppSpecificInfo = TN=OE_LOTSERIALS_IFACE_ALL
            [Attribute]
            Name = Order_Source_ID
Type = Integer
            Cardinality = 1
            MaxLength = 1
```

```
IsKey = false
IsForeignKey = false
IsRequired = false
AppSpecificInfo = CN=Order_Source_ID::::
IsRequiredServerBound = false
[End]
[Attribute]
Name = Orig_Sys_Document_Ref
Type = String
Cardinality = 1
MaxLength = 50
IsKey = true
IsForeignKey = true
IsRequired = false
AppSpecificInfo = CN=Orig_Sys_Document_Ref:FK=Orig_Sys_Document_Ref:::
IsRequiredServerBound = false
[End]
[Attribute]
Name = Orig_Sys_Line_Ref
Type = String
Cardinality = 1
MaxLength = 50
IsKey = false
IsForeignKey = false
IsRequired = true
AppSpecificInfo = CN=Orig_Sys_Line_Ref::::
IsRequiredServerBound = false
[End]
[Attribute]
Name = Orig_Sys_Shipment_Ref
Type = String
Cardinality = 1
MaxLength = 50
IsKey = false
IsForeignKey = false
IsRequired = false
AppSpecificInfo = CN=Orig_Sys_Shipment_Ref::::
IsReguiredServerBound = false
[End]
[Attribute]
Name = Orig_Sys_LotSerial_Ref
Type = String
Cardinality = 1
MaxLength = 50
IsKey = false
IsForeignKey = false
IsRequired = true
AppSpecificInfo = CN=Orig_Sys_LotSerial_Ref::::
IsRequiredServerBound = false
[End]
[Attribute]
Name = Lot_Number
Type = Integer
Cardinality = 1
MaxLength = 1
IsKey = false
IsForeignKey = false
IsRequired = false
AppSpecificInfo = CN=Lot Number::::
IsRequiredServerBound = false
[End]
[Attribute]
Name = From_Serial_Number
Type = Integer
Cardinality = 1
MaxLength = 1
IsKey = false
IsForeignKey = false
IsRequired = false
AppSpecificInfo = CN=From_Serial_Number::::
IsRequiredServerBound = false
[End]
[Attribute]
Name = To_Serial_Number
Type = Integer
Cardinality = 1
MaxLength = 1
IsKey = false
IsForeignKey = false
IsRequired = false
AppSpecificInfo = CN=To_Serial_Number::::
IsRequiredServerBound = false
[End]
[Attribute]
Name = Quantity
Type = Integer
Cardinality = 1
MaxLength = 1
```

IsKey = false IsForeignKey = false IsRequired = true AppSpecificInfo = CN=Quantity:::: IsRequiredServerBound = false [End] [Attribute] Name = Context Type = String Cardinality = 1 MaxLength = 30 IsKey = false IsForeignKey = false IsRequired = false AppSpecificInfo = CN=Context:::: IsRequiredServerBound = false [End] [Attribute] Name = Attribute1
Type = String
Cardinality = 1
MaxLength = 240
IsKey = false IsForeignKey = false IsRequired = false AppSpecificInfo = CN=Attribute1:::: IsRequiredServerBound = false [End] [Attribute] Name = Attribute2 Type = String Cardinality = 1 MaxLength = 240 IsKey = false IsForeignKey = false IsRequired = false AppSpecificInfo = CN=Attribute2:::: IsRequiredServerBound = false [End] [Attribute] Name = Attribute3
Type = String Cardinality = 1 MaxLength = 240 IsKey = false IsForeignKey = false
IsRequired = false
AppSpecificInfo = CN=Attribute3:::: IsRequiredServerBound = false [End] [Attribute] Name = Attribute4 Type = String Cardinality = 1 MaxLength = 240 IsKey = false
IsForeignKey = false
IsRequired = false AppSpecificInfo = CN=Attribute4:::: IsRequiredServerBound = false [End] [Attribute] Name = Attribute5 Type = String Type - String
Cardinality = 1
MaxLength = 240
Iskey = false
IsForeignKey = false
IsRequired = false AppSpecificInfo = CN=Attribute5:::: IsRequiredServerBound = false [End]
[Attribute]
Name = Creation\_Date
Type = Date Cardinality = 1 MaxLength = 1 IsKey = false IsForeignKey = false
IsRequired = true
AppSpecificInfo = CN=Creation\_Date:::: IsRequiredServerBound = false [End] [Attribute] Name = Created\_By Type = Integer Cardinality = 1 MaxLength = 1

```
IsKey = false
           IsForeignKey = false
IsRequired = true
           AppSpecificInfo = CN=Created_By::::
IsRequiredServerBound = false
            [End]
            [Attribute]
           Name = Last_Update_Date
Type = Date
           Cardinality = 1
           ImaxLength = 1
IsKey = false
IsForeignKey = false
IsRequired = true
AppSpecificInfo = CN=Last_Update_Date::::
            IsRequiredServerBound = false
            [End]
            [Attribute]
           Name = Last_Updated_By
Type = Integer
Cardinality = 1
MaxLength = 1
Iskey = false
           IsForeignKey = false
IsRequired = true
           AppSpecificInfo = CN=Last_Updated_By::::
            IsRequiredServerBound = false
            [End]
            [Attribute]
           Name = Last_Update_Login
Type = Integer
Cardinality = 1
           MaxLength = 1
IsKey = false
           IsForeignKey = false
IsRequired = false
           AppSpecificInfo = CN=Last_Update_Login::::
IsRequiredServerBound = false
            [End]
            [Attribute]
           Name = Operation_Code
Type = String
           Cardinality = 1
MaxLength = 30
           IsKey = false
           IsForeignKey = false
IsRequired = true
AppSpecificInfo = CN=Operation_Code::::
            IsRequiredServerBound = false
            [End]
            [Attribute]
           Name = ObjectEventId
           Type = String
           MaxLength = 255
IsKey = false
           IsForeignKey = false
IsRequired = false
            IsRequiredServerBound = false
           [End]
            [Verb]
           Name = Create
           [End]
           [Verb]
Name = Delete
           [End]
            [Verb]
           Name = Retrieve
           [End]
           [Verb]
Name = Update
           [End]
[BusinessObjectDefinition]
Name = ORACLEAPPS_Order_Line_Interface_BO
Version = 1.0.0
AppSpecificInfo = TN=0E_LINES_IFACE_ALL
            [Attribute]
           Name = Accounting_Rule_Id
Type = Integer
           Cardinality = 1
MaxLength = 1
IsKey = false
           IsForeignKey = false
```

[End]

```
IsRequired = false
AppSpecificInfo = CN=Accounting_Rule_Id::::
IsReguiredServerBound = false
 [End]
 [Attribute]
Name = Agreement_ID
Type = Integer
Cardinality = 1
MaxLength = 1
IsKey = false
Iskey = Talse
IsForeignKey = false
IsRequired = false
AppSpecificInfo = CN=Agreement_ID::::
IsRequiredServerBound = false
 [End]
 [Attribute]
Name = Line PO Context
Type = String
Cardinality = 1
MaxLength = 30
IsKey = false
IsForeignKey = false
IsRequired = false
AppSpecificInfo = CN=Line_PO_Context::::
 IsRequiredServerBound = false
 [End]
 [Attribute]
Name = Arribute1
Type = String
Cardinality = 1
MaxLength = 150
IsKey = false
IsForeignKey = false
IsRequired = false
AppSpecificInfo = CN=Attribute1::::
IsRequiredServerBound = false
 [End]
[Attribute]
Name = Arribute2
Type = String
Cardinality = 1
MaxLength = 150
IsKey = false
IsForeignKey = false
IsRequired = false
AppSpecificInfo = CN=Attribute2::::
 IsRequiredServerBound = false
 [End]
 [Attribute]
Name = Arribute3
Type = String
Cardinality = 1
MaxLength = 150
Iskey = false
IsForeignKey = false
IsRequired = false
AppSpecificInfo = CN=Attribute3::::
 IsRequiredServerBound = false
 [End]
 [Attribute]
Name = Arribute4
Type = String
Cardinality = 1
MaxLength = 150
IsKey = false
IsForeignKey = false
IsRequired = false
AppSpecificInfo = CN=Attribute4::::
 IsRequiredServerBound = false
 [End]
 [Attribute]
Name = Arribute5
Type = String
lype = String
Cardinality = 1
MaxLength = 150
IsKey = false
IsForeignKey = false
IsRequired = false
AppSpecificInfo = CN=Attribute5::::
IsRequiredServerBound = false
 [End]
 [Attribute]
Name = Authorised_To_Ship_Flag
Type = String
Cardinality = 1
MaxLength = 1
IsKey = false
IsForeignKey = false
```

```
IsRequired = false
AppSpecificInfo = CN=Authorised_To_Ship_Flag::::
Is Required Server Bound = false \\
 [End]
 [Attribute]
Name = Calculate_Price_Flag
Type = String
Cardinality = 1
MaxLength = 1
IsKey = false
IsForeignKey = false
IsRequired = false
AppSpecificInfo = CN=Calculate_Price_Flag::::
IsRequiredServerBound = false
 [End]
 [Attribute]
Name = Change Sequence
 Type = String
Cardinality = 1
MaxLength = 50
IsKey = false
IsForeignKey = false
IsRequired = false
AppSpecificInfo = CN=Change_Sequence::::
 IsRequiredServerBound = false
 [End]
 [Attribute]
Name = Component_Code
Type = String
Cardinality = 1
MaxLength = 30
IsKey = false
IsForeignKey = false
IsRequired = false
AppSpecificInfo = CN=Component_Code::::
IsRequiredServerBound = false
 [End]
 [Attribute]
Name = Created_By
Type = Integer
Cardinality = 1
MaxLength = 1
IsKey = false
 IsForeignKey = false
IsRequired = true
AppSpecificInfo = CN=Created_By::::
 IsRequiredServerBound = false
 [End]
 [Attribute]
Name = Creation_Date
Type = Date
Cardinality = 1
MaxLength = 1
IsKey = false
IsForeignKey = false
IsRequired = true
AppSpecificInfo = CN=Creation_Date::::
 IsRequiredServerBound = false
 [End]
 [Attribute]
Name = Customer_PO_Number
Type = String
Cardinality = 1
MaxLength = 50
IsKey = false
IsForeignKey = false
IsRequired = false
AppSpecificInfo = CN=Customer_PO_Number::::
 IsRequiredServerBound = false
 [End]
 [Attribute]
Tribute:
Invoice_Line_Id
Type = String
Cardinality = 1
MaxLength = 1
IsKey = false
IsForeignKey = false
IsRequired = false
IsRequired = false
AppSpecificInfo = CN=Credit_Invoice_Line_Id::::
IsRequiredServerBound = false
 [End]
 [Attribute]
Name = Customer_Dock_Code
Type = String
Cardinality = 1
MaxLength = 30
IsKey = false
IsForeignKey = false
```

```
IsRequired = false
AppSpecificInfo = CN=Customer_Dock_Code::::
IsRequiredServerBound = false
[End]
[Attribute]
Name = Customer_Item_Net_Price
Type = Integer
Cardinality = 1
MaxLength = 1
IsKey = false
IsForeignKey = false
IsRequired = false
AppSpecificInfo = CN=Customer_Item_Net_Price::::
IsRequiredServerBound = false
[End]
[Attribute]
Name = Customer_Job
Type = String
Cardinality = 1
MaxLength = 50
IsKey = false
IsForeignKey = false
IsRequired = false
AppSpecificInfo = CN=Customer Job::::
IsRequiredServerBound = false
 [End]
[Attribute]
Name = Customer_Line_Number
Type = String
Cardinality = 1
MaxLength = 50
IsKey = false
IsForeignKey = false
IsRequired = false
AppSpecificInfo = CN=Customer_Line_Number::::
IsRequiredServerBound = false
[End]
[Attribute]
Name = Customer_Payment_Term_Id
Type = Integer
Cardinality = 1
MaxLength = 1
IsKey = false
IsForeignKey = false
IsRequired = false
AppSpecificInfo = CN=Customer_Payment_Term_Id::::
IsReguiredServerBound = false
[End]
[Attribute]
Name = Customer_Production_Line
Type = String
Cardinality = 1
MaxLength = 50
Iskey = false
IsForeignKey = false
IsRequired = false
AppSpecificInfo = CN=Customer_Production_Line::::
IsRequiredServerBound = false
[End]
 [Attribute]
Name = Customer_Shipment_Number
Type = String
Cardinality = 1
MaxLength = 50
IsKey = false
IsForeignKey = false
IsRequired = false
AppSpecificInfo = CN=Customer_Shipment_Number::::
IsRequiredServerBound = false
 [End]
 [Attribute]
AppSpecificInfo = CN=Deliver_To_Contact_Id::::
IsRequiredServerBound = false
[End]
[Attribute]
Name = Delivery_To_Org_Id
Type = Integer
Cardinality = 1
MaxLength = 1
IsKey = false
IsForeignKey = false
```

```
IsRequired = false
 AppSpecificInfo = CN=Deliver_To_Org_Id::::
 IsRequiredServerBound = false
 [End]
 [Attribute]
Name = Delivery_Lead_Time
Type = Integer
Cardinality = 1
MaxLength = 1
IsKey = false
Iskey = Talse
IsForeignKey = false
IsRequired = false
AppSpecificInfo = CN=Delivery_Lead_Time::::
IsRequiredServerBound = false
 [End]
 [Attribute]
 Name = Demand Bucket Type Code
 Type = String
Cardinality = 1
MaxLength = 30
IsKey = false
IsForeignKey = false
IsRequired = false
 AppSpecificInfo = CN=Demand_Bucket_Type_Code::::
 IsRequiredServerBound = false
 [End]
 [Attribute]
Name = Demand_Class_Code
Type = String
Cardinality = 1
MaxLength = 30
IsKey = false
IsForeignKey = false
IsRequired = false
AppSpecificInfo = CN=Demand_Class_Code::::
IsRequiredServerBound = false
 [End]
[Attribute]
Name = FOB_Point_Code
 Type = String
Cardinality = MaxLength = 30
 IsKey = false
IsForeignKey = false
IsRequired = false
AppSpecificInfo = CN=FOB_Point_Code::::
IsRequiredServerBound = false
 [End]
 [Attribute]
Name = Freight_Term_Code
Type = String
Cardinality = 1
MaxLength = 30
IsKey = false
IsForeignKey = false
IsRequired = false
AppSpecificInfo = CN=Freight_Terms_Code::::
 IsRequiredServerBound = false
 [End]
 [Attribute]
 Name = Industry_Context
 Type = String
Cardinality = 1
MaxLength = 30
IsKey = false
IsForeignKey = false
IsRequired = false
 AppSpecificInfo = CN=Industry_Context::::
 IsRequiredServerBound = false
 [End]
 [Attribute]
Type = String
Cardinality = 1
MaxLength = 150
ISKey = false
ISForeignKey = false
ISRequired = false
ISREQUIRED = CNAINGLES
 AppSpecificInfo = CN=Industry_Attribute1::::
 IsRequiredServerBound = false
 [End]
 [Attribute]
Name = Industry_Attribute2
Type = String
Cardinality = 1
MaxLength = 150
IsKey = false
 IsForeignKey = false
```

```
IsRequired = false
AppSpecificInfo = CN=Industry_Attribute2::::
IsRequiredServerBound = false
[End]
[Attribute]
Name = Industry_Attribute3
Type = String
Cardinality = 1
MaxLength = 150
IsKey = false
IsForeignKey = false
IsRequired = false
AppSpecificInfo = CN=Industry_Attribute3::::
IsRequiredServerBound = false
[End]
[Attribute]
Name = Industry Attribute4
Type = String
Cardinality = 1
MaxLength = 150
IsKey = false
IsForeignKey = false
IsRequired = false
AppSpecificInfo = CN=Industry_Attribute4::::
IsRequiredServerBound = false
 [End]
[Attribute]
Name = Industry_Attribute5
Type = String
Cardinality = 1
MaxLength = 150
IsKey = false
IsForeignKey = false
IsRequired = false
AppSpecificInfo = CN=Industry_Attribute5::::
IsRequiredServerBound = false
[End]
[Attribute]
Name = Inventory_Item_ID
Type = Integer
Cardinality = 1
MaxLength = 1
IsKey = false
IsForeignKey = false
IsRequired = true
AppSpecificInfo = CN=Inventory_Item_ID::::
IsRequiredServerBound = false
[End]
[Attribute]
Name = Invoice_To_contact_Id
Type = Integer
Cardinality = 1
MaxLength = 1
IsKey = false
IsForeignKey = false
IsRequired = false
AppSpecificInfo = CN=Invoice_To_contact_Id::::
IsRequiredServerBound = false
[End]
 [Attribute]
Name = Invoice_To_Org_Id
Type = Integer
Cardinality = 1
MaxLength = 1
IsKey = false
IsForeignKey = false
IsRequired = false
AppSpecificInfo = CN=Invoice_To_Org_Id::::
IsRequiredServerBound = false
[End]
[Attribute]
Tattribute]
Name = Invoicing_Rule_Id
Type = Integer
Cardinality = 1
MaxLength = 1
ISKey = false
ISForeignKey = false
ISRequired = false
AppSpecificInfo = CN=Invoicing_Rule_Id::::
IsRequiredServerBound = false
[End]
[Attribute]
Name = Item_Revision
Type = String
Cardinality = 1
MaxLength = 3
IsKey = false
IsForeignKey = false
```

```
IsRequired = false
AppSpecificInfo = CN=Item_Revision::::
IsRequiredServerBound = false
 [End]
 [Attribute]
Name = Last_Update_Date
Type = Date
Cardinality = 1
MaxLength = 1
IsKey = false
Iskey = Talse
IsForeignKey = false
IsRequired = true
AppSpecificInfo = CN=Last_Update_Date
IsRequiredServerBound = false
 [End]
 [Attribute]
Name = Last Update Login
 Type = Integer
Cardinality = 1
MaxLength = 1
Iskey = false
IsForeignKey = false
IsRequired = false
AppSpecificInfo = CN=Last_Update_Login::::
 IsRequiredServerBound = false
 [End]
 [Attribute]
Name = Last_Updated_By
Type = Integer
Cardinality = 1
MaxLength = 1
IsKey = false
IsForeignKey = false
IsRequired = true
AppSpecificInfo = CN=Last_Updated_By::::
IsRequiredServerBound = \overline{false}
 [End]
 [Attribute]
Name = Line_ID
Type = Integer
Cardinality = 1
MaxLength = 1
IsKey = false
IsForeignKey = false
IsRequired = false
AppSpecificInfo = CN=Line_ID::::
 IsRequiredServerBound = false
 [End]
 [Attribute]
Name = Line_Number
Type = Integer
Cardinality = 1
MaxLength = 1
IsKey = false
IsForeignKey = false
IsRequired = false
AppSpecificInfo = CN=Line_Number::::
 IsRequiredServerBound = false
 [End]
 [Attribute]
Name = Line_Type_Id
Type = Integer
Cardinality = 1
MaxLength = 1
IsKey = false
IsForeignKey = false
IsRequired = false
AppSpecificInfo = CN=Line_Type_Id::::
 IsRequiredServerBound = false
 [End]
 [Attribute]
Name = Operation_Code
Type = String
Cardinality = 1
MaxLength = 30
IsKey = false
IsForeignKey = false
 IsRequired = true
AppSpecificInfo = CN=Operation_Code::::
IsRequiredServerBound = false
 [End]
 [Attribute]
Name = Ordered_Quantity_Uom
Type = String
Cardinality = 1
MaxLength = 3
IsKey = false
IsForeignKey = false
```

```
IsRequired = false
AppSpecificInfo = CN=Ordered_Quantity_Uom2::::
IsRequiredServerBound = false
 [End]
 [Attribute]
Name = Order_Source_ID
Type = Integer
Cardinality = 1
MaxLength = 1
IsKey = false
IsForeignKey = false
IsRequired = false
AppSpecificInfo = CN=Order_Source_ID::::
IsRequiredServerBound = false
 [End]
 [Attribute]
Name = Ordered Quantity
Type = Integer
Cardinality = 1
MaxLength = 1
IsKey = false
IsForeignKey = false
IsRequired = false
AppSpecificInfo = CN=Ordered Quantity::::
 IsRequiredServerBound = false
 [End]
 [Attribute]
Name = Ordered_Quantity2
Type = Integer
Cardinality = 1
MaxLength = 1
IsKey = false
IsForeignKey = false
IsRequired = false
AppSpecificInfo = CN=Ordered_Quantity2::::
IsRequiredServerBound = false
 [End]
[Attribute]
Name = Orig_Sys_Document_Ref
Type = String
Cardinality = 1
MaxLength = 50
IsKey = true
IsForeignKey = true
IsRequired = false
AppSpecificInfo = CN=Orig_Sys_Document_Ref:FK=Orig_Sys_Document_Ref::: IsReguiredServerBound = false
 [End]
 [Attribute]
Name = Orig_Sys_Line_Ref
Type = String
Cardinality = 1
MaxLength = 50
IsKey = true
IsForeignKey = false
IsRequired = false
AppSpecificInfo = CN=Orig_Sys_Line_Ref:::
IsRequiredServerBound = false
 [End]
 [Attribute]
Name = Orig_Sys_Shipment_Ref
 Type = String
Cardinality = 1
MaxLength = 50
IsKey = false
IsForeignKey = false
IsRequired = false
AppSpecificInfo = CN=Orig_Sys_Shipment_Ref::::
 IsRequiredServerBound = false
 [End]
 [Attribute]
Type = Over_Ship_Resolved_Flag
Type = String
Cardinality = 1
MaxLength = 1
Iskey = false
IsForeignKey = false
IsRequired = false
AppSpecificInfo = CN=Over_Ship_Resolved_Flag::::
IsRequiredServerBound = false
 [End]
 [Attribute]
Name = Packing_Instructions
Type = String
Cardinality = 1
MaxLength = 1
IsKey = false
IsForeignKey = false
```

```
IsRequired = false
AppSpecificInfo = CN=Packing_Instructions::::
IsRequiredServerBound = false
 [End]
 [Attribute]
Name = Payment_Term_Id
Type = Integer
Cardinality = 1
MaxLength = 1
IsKey = false
Iskey = Talse
IsForeignKey = false
IsRequired = false
AppSpecificInfo = CN=Payment_Term_Id:::
IsRequiredServerBound = false
 [End]
 [Attribute]
Name = Preferred Grade
 Type = String
Cardinality = 1
MaxLength = 4
IsKey = false
IsForeignKey = false
IsRequired = false
AppSpecificInfo = CN=Preferred Grade::::
 IsRequiredServerBound = false
 [End]
 [Attribute]
Name = Price_List_Id
Type = Integer
Cardinality = 1
MaxLength = 1
IsKey = false
IsForeignKey = false
IsRequired = false
AppSpecificInfo = CN=Price_List_Id::::
IsRequiredServerBound = false
 [End]
[Attribute]
Name = Project_ID
Type = Integer
Cardinality = 1
MaxLength = 1
IsKey = false
IsForeignKey = false
IsRequired = false
AppSpecificInfo = CN=Project_ID::::
 IsRequiredServerBound = false
 [End]
 [Attribute]
Name = Promise_Date
Type = Date
Cardinality = 1
MaxLength = 1
IsKey = false
IsForeignKey = false
IsRequired = false
AppSpecificInfo = CN=Promise_Date::::
 IsRequiredServerBound = false
 [End]
 [Attribute]
Name = Return_Attribute1
Type = String
Cardinality = 1
MaxLength = 240
IsKey = false
IsForeignKey = false
IsRequired = false
AppSpecificInfo = CN=Return_Attribute1::::
 IsRequiredServerBound = false
 [End]
 [Attribute]
Type = Return_Attribute2
Type = String
Cardinality = 1
MaxLength = 240
ISKey = false
ISForeignKey = false
ISRequired = false
AppSpecificInfo = CN=Return_Attribute2::::
IsRequiredServerBound = false
 [End]
 [Attribute]
Name = Return_Attribute3
Type = String
Cardinality = 1
MaxLength = 240
IsKey = false
IsForeignKey = false
```

```
IsRequired = false
AppSpecificInfo = CN=Return_Attribute3::::
IsRequiredServerBound = false
[End]
[Attribute]
Name = Return_Attribute4
Type = String
Cardinality = 1
MaxLength = 240
IsKey = false
IsForeignKey = false
IsRequired = false
AppSpecificInfo = CN=Return_Attribute4::::
IsRequiredServerBound = false
[End]
[Attribute]
Name = Return Attribute5
Type = String
Cardinality = 1
MaxLength = 240
IsKey = false
IsForeignKey = false
IsRequired = false
AppSpecificInfo = CN=Return Attribute5::::
IsRequiredServerBound = false
 [End]
[Attribute]
Name = Return_Reason_Code
Type = String
Cardinality = 1
MaxLength = 30
IsKey = false
IsForeignKey = false
IsRequired = false
AppSpecificInfo = CN=Return_Reason_Code::::
IsRequiredServerBound = false
[End]
[Attribute]
Name = SalesRep_Id
Type = Integer
Cardinality = 1
MaxLength = 1
IsKey = false
IsForeignKey = false
IsRequired = false
AppSpecificInfo = CN=SalesRep_Id::::
IsRequiredServerBound = false
[End]
[Attribute]
Name = Schedule_Arrival_Date
Type = Date
Cardinality = 1
MaxLength = 1
IsKey = false
IsForeignKey = false
IsRequired = false
AppSpecificInfo = CN=Schedule_Arrival_Date::::
IsRequiredServerBound = false
[End]
 [Attribute]
Name = Schedule_Ship_Date
Type = Date
Cardinality = 1
MaxLength = 1
IsKey = false
IsForeignKey = false
IsRequired = false
AppSpecificInfo = CN=Schedule_Ship_Date::::
IsRequiredServerBound = false
 [End]
 [Attribute]
Name = Service_Conterminate_Flag
Type = String
lype = String
Cardinality = 1
MaxLength = 1
IsKey = false
IsForeignKey = false
IsRequired = false
AppSpecificInfo = CN=Service_Coterminate_Flag::::
IsRequiredServerBound = false
[End]
[Attribute]
Name = Service_Duration
Type = Integer
Cardinality = 1
MaxLength = 1
IsKey = false
IsForeignKey = false
```

```
IsRequired = false
AppSpecificInfo = CN=Service_Duration::::
IsRequiredServerBound = false
 [End]
 [Attribute]
Name = Service_End_Date
Type = Date
Cardinality = 1
MaxLength = 1
IsKey = false
Iskey = Talse
IsForeignKey = false
IsRequired = false
AppSpecificInfo = CN=Service_End_Date:::
IsRequiredServerBound = false
 [End]
 [Attribute]
Name = Service Period
Type = String
Cardinality = 1
MaxLength = 3
IsKey = false
IsForeignKey = false
IsRequired = false
AppSpecificInfo = CN=Service Period::::
 IsRequiredServerBound = false
 [End]
 [Attribute]
Name = Service_Reference_Line_ID
Type = Integer
Cardinality = 1
MaxLength = 1
IsKey = false
IsForeignKey = false
IsRequired = false
AppSpecificInfo = CN=Service_Reference_Line::::
IsRequiredServerBound = false
 [End]
 [Attribute]
Name = Service_Reference_System_Id
Type = Integer
Cardinality = 1
MaxLength = 1
IsKey = false
IsForeignKey = false
IsRequired = false
AppSpecificInfo = CN=Service_Reference_System::::
 IsRequiredServerBound = false
 [End]
 [Attribute]
Name = Service_Reference_Type_Code
Type = String
Cardinality = 1
MaxLength = 30
IsKey = false
IsForeignKey = false
IsRequired = false
AppSpecificInfo = CN=Service_Reference_Type_Code:::
 IsRequiredServerBound = false
 [End]
 [Attribute]
Name = Service_Start_Date
Type = Date
Cardinality = 1
MaxLength = 1
IsKey = false
IsForeignKey = false
IsRequired = false
AppSpecificInfo = CN=Service_Start_Date:::
 IsRequiredServerBound = false
 [End]
 [Attribute]
Name = Service_Txn_Comments
Type = String
Cardinality = 1
MaxLength = 2000
IsKey = false
IsForeignKey = false
IsRequired = false
AppSpecificInfo = CN=Service_Txn_Comments::::
IsRequiredServerBound = false
 [End]
 [Attribute]
Name = Service_Txn_Reason_Code
Type = String
Cardinality = 1
MaxLength = 30
IsKey = false
IsForeignKey = false
```

```
IsRequired = false
AppSpecificInfo = CN=Service_Txn_Reason_Code::::
IsRequiredServerBound = false
 [End]
 [Attribute]
Name = Ship_from_Org_ID
Type = Integer
Cardinality = 1
MaxLength = 1
IsKey = false
IsForeignKey = false
IsRequired = false
AppSpecificInfo = CN=Ship_from_Org_ID::::
IsRequiredServerBound = false
 [End]
 [Attribute]
Name = Ship_Set_Id
Type = Integer
Cardinality = 1
MaxLength = 1
IsKey = false
IsForeignKey = false
IsRequired = false
AppSpecificInfo = CN=Ship_Set_Id::::
IsRequiredServerBound = false
 [End]
 [Attribute]
Name = Ship_To_Contact_Id
Type = Integer
Cardinality = 1
MaxLength = 1
IsKey = false
IsForeignKey = false
IsRequired = false
AppSpecificInfo = CN=Ship_To_Contact_Id::::
IsReguiredServerBound = false
 [End]
[Attribute]
Name = Ship_To_Org_Id
Type = Integer
Cardinality = 1
MaxLength = 1
IsKey = false
IsForeignKey = false
IsRequired = false
AppSpecificInfo = CN=Ship_To_Org_Id:::
IsRequiredServerBound = false
 [End]
 [Attribute]
Name = Ship_Tolerance_Above
Type = Integer
Cardinality = 1
MaxLength = 1
IsKey = false
IsForeignKey = false
IsForeignKey = false
IsRequired = false
AppSpecificInfo = CN=Ship_Tolerance_Above::::
IsRequiredServerBound = false
 [End]
 [Attribute]
Name = Ship_Tolerance_Below
Type = Integer
MaxLength = 1
Iskey = false
IsForeignKey = false
IsRequired = false
AppSpecificInfo = CN=Ship_Tolerance_Below::::
 IsRequiredServerBound = false
 [End]
 [Attribute]
Name = Shipment_Priority_Code
Type = String
lype = String
Cardinality = 1
MaxLength = 30
IsKey = false
IsForeignKey = false
IsRequired = false
AppSpecificInfo = CN=Shipment_Priority_Code:::
IsRequiredServerBound = false
 [End]
[Attribute]
Name = Shipping_Instructions
Type = String
Cardinality = 1
MaxLength = 2000
IsKey = false
IsForeignKey = false
```

```
IsRequired = false
AppSpecificInfo = CN=Shipping_Instructions::::
IsRequiredServerBound = false
[End]
[Attribute]
Name = Shipping_Method_Code
Type = String
Cardinality = 1
MaxLength = 30
IsKey = false
IsForeignKey = false
IsRequired = false
AppSpecificInfo = CN=Shipping_Method_Code::::
IsRequiredServerBound = false
[End]
[Attribute]
Name = Sold_From_Org_ID
Type = Integer
Cardinality = 1
MaxLength = 1
IsKey = false
IsForeignKey = false
IsRequired = false
AppSpecificInfo = CN=Sold_From_Org_ID::::
IsRequiredServerBound = false
 [End]
[Attribute]
Name = Sold_To_Org_Id
Type = Integer
Cardinality = 1
MaxLength = 1
IsKey = false
IsForeignKey = false
IsRequired = false
AppSpecificInfo = CN=Sold_To_Org_Id::::
IsRequiredServerBound = false
[End]
[Endity]

Name = Split_From_Line_Id

Type = Integer

Cardinality = 1

MaxLength = 1
IsKey = false
IsForeignKey = false
IsRequired = false
AppSpecificInfo = CN=Split_From_Line_Id::::
IsRequiredServerBound = false
[End]
[Attribute]
Name = Task_Id
Type = Integer
Cardinality = 1
MaxLength = 1
IsKey = false
IsForeignKey = false
IsRequired = false
AppSpecificInfo = CN=Task_Id::::
IsRequiredServerBound = false
[End]
[Attribute]
Name = Tax_Code
Type = String
Cardinality = 1
MaxLength = 50
IsKey = false
IsForeignKey = false
IsRequired = false
AppSpecificInfo = CN=Tax_Code::::
IsRequiredServerBound = false
[End]
[Attribute]
Name = Tax_Date
Type = Date
Cardinality = 1
MaxLength = 1
Iskey = false
IsForeignKey = false
IsRequired = false
AppSpecificInfo = CN=Tax_Date::::
IsRequiredServerBound = \overline{false}
[End]
[Attribute]
Name = Tax_Exempt_Flag
Type = String
Cardinality = 1
MaxLength = 30
IsKey = false
IsForeignKey = false
```

```
IsRequired = false
AppSpecificInfo = CN=Tax_Exempt_Flag::::
IsRequiredServerBound = false
 [End]
[Attribute]
Name = Tax_Exempt_Number
Type = String
Cardinality = 1
MaxLength = 30
IsKey = false
Iskey = Talse
IsForeignKey = false
IsRequired = false
AppSpecificInfo = CN=Tax_Exempt_Number::::
IsRequiredServerBound = false
 [End]
 [Attribute]
Name = Tax Exempt Reason Code
Type = String
Cardinality = 1
MaxLength = 30
IsKey = false
IsForeignKey = false
IsRequired = false
AppSpecificInfo = CN=Tax_Exempt_Reason_Code::::
IsRequiredServerBound = false
 [End]
[Attribute]
Name = Tax_Point_Code
Type = String
Cardinality = 1
MaxLength = 30
IsKey = false
IsForeignKey = false
IsRequired = false
AppSpecificInfo = CN=Tax_Point_Code::::
IsRequiredServerBound = false
 [End]
[Attribute]
Name = Top_model_line_Id
Type = String
Cardinality = 1
MaxLength = 50
IsKey = false
IsForeignKey = false
IsRequired = false
AppSpecificInfo = CN=Top_model_line_Ref::::
IsReguiredServerBound = false
 [End]
 [Attribute]
Name = Unit_List_Percent
Type = Integer
Cardinality = 1
MaxLength = 1
IsKey = false
IsForeignKey = false
IsRequired = false
AppSpecificInfo = CN=Unit_List_Percent::::
 IsRequiredServerBound = false
 [End]
 [Attribute]
Name = Unit_List_Price
Type = Integer
Cardinality = 1
MaxLength = 1
IsKey = false
IsForeignKey = false
IsRequired = false
AppSpecificInfo = CN=Unit_List_Price::::
 IsRequiredServerBound = false
 [End]
 [Attribute]
LATTIBUTE]
Name = Unit_Selling_Percent
Type = Integer
Cardinality = 1
MaxLength = 1
ISKey = false
ISForeignKey = false
ISRequired = false
AppSociationInfo = CN-Unit Sc
AppSpecificInfo = CN=Unit_Selling_Percent::::
IsRequiredServerBound = false
 [End]
[Attribute]
Name = Unit_Selling_Price
Type = Integer
Cardinality = 1
MaxLength = 1
IsKey = false
IsForeignKey = false
```

```
IsRequired = false
            AppSpecificInfo = CN=Unit_Selling_Price::::
            IsRequiredServerBound = \overline{false}
            [End]
            [Attribute]
           Name = ORACLEAPPS_Order_SalesCredit_Interface_B0
Type = ORACLEAPPS_Order_SalesCredits_Interface_B0
ContainedObjectVersion = 1.0.0
           Relationship = Containment
Cardinality = n
            MaxLength = 1
            IsKey = false
            IsForeignKey = false
IsRequired = false
            IsRequiredServerBound = false
            [Attribute]
           Name = ORACLEAPPS_Order_PriceAdj_Interface_B0
Type = ORACLEAPPS_Order_PriceAdj_Interface_B0
ContainedObjectVersion = 1.0.0
            Relationship = Containment
           Cardinality = n
MaxLength = 1
            IsKey = false
IsForeignKey = false
IsRequired = false
            IsRequiredServerBound = false
            [End]
            [Attribute]
           Name = ORACLEAPPS_Order_PriceAtts_Interface_B0
Type = ORACLEAPPS_Order_PriceAtts_Interface_B0
ContainedObjectVersion = 1.0.0
            Relationship = Containment
           Cardinality = n
MaxLength = 1
            IsKey = false
            IsForeignKey = false
IsRequired = false
            IsRequiredServerBound = false
            [End]
            [Attribute]
           Name = ORACLEAPPS_Order_LotSerial_Interface_B0
Type = ORACLEAPPS_Order_LotSerial_Interface_B0
ContainedObjectVersion = 1.0.0
           Cardinality = n
MaxLength = 1
IsKey = false
            IsForeignKey = false
IsRequired = false
            IsRequiredServerBound = false
            [End]
            [Attribute]
           Name = ObjectEventId
Type = String
           MaxLength = 255
IsKey = false
IsForeignKey = false
IsRequired = false
            IsRequiredServerBound = false
            [End]
            [Verb]
           Name = Create
            [End]
            [Verb]
           Name = Delete
            [End]
            [Verb]
           Name = Retrieve
           [End]
            [Verb]
           Name = Update
           [End]
[BusinessObjectDefinition]
Name = ORACLEAPPS_Order_Interface_BO
Version = 1.0.0
AppSpecificInfo = TN=0E_HEADERS_IFACE_ALL
            [Attribute]
           Name = Orig_Sys_Document_Ref
Type = String
            Cardinality = 1
           MaxLength = 50
```

```
IsKey = true
IsForeignKey = false
IsRequired = false
AppSpecificInfo = CN=Orig_Sys_Document_Ref:::: IsRequiredServerBound = false
 [End]
 [Attribute]
Name = AfterCreateSP
Type = String
Cardinality = 1
MaxLength = 1
IsKey = false
IsForeignKey = false
IsRequired = false
AppSpecificInfo = SPN=cw_public_api_process_order;IP=Orig_Sys_Document_Ref
IsRequiredServerBound = false
 [End]
 [Attribute]
Name = Orig_Sys_Line_Ref
Type = String
Cardinality = 1
MaxLength = 50
IsKey = false
IsForeignKey = false
IsRequired = false
 IsRequiredServerBound = false
 [End]
 [Attribute]
Name = AfterUpdateSP
Type = String
Cardinality = 1
MaxLength = 1
IsKey = false
IsForeignKey = false
IsRequired = false
AppSpecificInfo = SPN=cw_public_api_process_order;IP=Orig_Sys_Document_Ref
IsRequiredServerBound = false
 [End]
 [Attribute]
Name = Accounting_Rule_ID
Type = Integer
Cardinality = 1
MaxLength = 1
IsKey = false
IsForeignKey = false
IsRequired = false
AppSpecificInfo = CN=Accounting_Rule_ID::::
IsRequiredServerBound = false
 [End]
 [Attribute]
Name = Agreement_ID
Type = Integer
Cardinality = 1
MaxLength = 1
IsKey = false
IsForeignKey = false
IsRequired = false
AppSpecificInfo = CN=Agreement_ID::::
IsRequiredServerBound = false
 [End]
 [Attribute]
Name = Context
Type = String
Cardinality = 1
MaxLength = 30
IsKey = false
IsForeignKey = false
IsRequired = false
AppSpecificInfo = CN=Context::::
 IsRequiredServerBound = false
 [End]
 [Attribute]
Name = Attribute1
Type = String
Cardinality = 1
MaxLength = 240
IsKey = false
Iskor - Idise
IsForeignKey = false
IsRequired = false
AppSpecificInfo = CN=Attribute1:::
IsRequiredServerBound = false
 [End]
 [Attribute]
Name = Attribute2
Type = String
Cardinality = 1
MaxLength = 240
IsKey = false
```

```
IsForeignKey = false
IsRequired = false
AppSpecificInfo = CN=Attribute2::::
IsRequiredServerBound = false
[End]
[Attribute]
Name = Attribute3
Type = String
Cardinality = 1
MaxLength = 240
IsKey = false
IsForeignKey = false
IsRequired = false
AppSpecificInfo = CN=Attribute3::::
IsRequiredServerBound = false
[End]
[Attribute]
Name = Attribute4
Type = String
Cardinality = 1
MaxLength = 240
Iskey = false
IsForeignKey = false
IsRequired = false
AppSpecificInfo = CN=Attribute4::::
IsRequiredServerBound = false
[End]
[Attribute]
Name = Attribute5
Type = String
Cardinality = 1
MaxLength = 240
IsKey = false
IsForeignKey = false
IsRequired = false
AppSpecificInfo = CN=Attribute5::::
IsRequiredServerBound = false
[End]
[Attribute]
Name = Cancelled_Flag
Type = String
Cardinality = 1
MaxLength = 1
IsKey = false
IsForeignKey = false
IsRequired = false
AppSpecificInfo = CN=Cancelled_Flag::::
IsRequiredServerBound = false
[End]
[Attribute]
Name = Check_Number
Type = Integer
Cardinality = 1
MaxLength = 1
IsKey = false
IsForeignKey = false
IsRequired = false
AppSpecificInfo = CN=Check_Number::::
IsRequiredServerBound = false
[End]
[Attribute]
Name = Conversion_Rate
Type = Integer
Cardinality = 1
MaxLength = 1
IsKey = false
IsForeignKey = false
IsRequired = false
AppSpecificInfo = CN=Conversion Rate::::
IsRequiredServerBound = false
[End]
[Attribute]
Name = Conversion_Rate_Date
Type = Date
Cardinality =
MaxLength = 1
IsKey = false
IsforeignKey = false
IsRequired = false
AppSpecificInfo = CN=Conversion_Rate_Date::::
IsRequiredServerBound = false
[End]
[Attribute]
Name = Conversion Type Code
Type = String
Cardinality = 1
MaxLength = 30
IsKey = false
```

```
IsForeignKey = false
IsRequired = false
AppSpecificInfo = CN=Conversion_Type_Code::::
 IsRequiredServerBound = false
 [End]
 [Attribute]
Name = Created_BY
Type = Integer
Cardinality = 1
MaxLength = 1
IsKey = false
IsForeignKey = false
IsRequired = true
AppSpecificInfo = CN=Created_BY::::
 IsRequiredServerBound = false
 [Attribute]
Name = Creation_Date
Type = Date
Type - Date
Cardinality = 1
MaxLength = 1
IsKey = false
IsForeignKey = false
IsRequired = true
AppSpecificInfo = CN=Creation_Date::::
LabergingConversery
 IsRequiredServerBound = false
 [End]
 [Attribute]
Type = String
Cardinality = 1
MaxLength = 80
IsKey = false
IsForeignKey = false
IsRequired = false
AppSpecificInfo = CN=Credit_Card_Code::::
IsRequiredServerBound = false
 [End]
 [Attribute]
Name = Credit_Card_Expiration_Date
Type = Date
Cardinality = 1
MaxLength = 1
 IsKey = false
IsForeignKey = false
IsRequired = false
AppSpecificInfo = CN=Credit_Card_Expiration_Date::::
IsRequiredServerBound = false
 [End]
 [Attribute]
Name = Credit_Card_Holder_Name
Type = String
Cardinality = 1
MaxLength = 80
IsKey = false
IsForeignKey = false
IsRequired = false
AppSpecificInfo = CN=Credit_Card_Holder_Name::::
IsRequiredServerBound = false
 [End]
 [Attribute]
Name = Credit_Card_Number
Type = String
Cardinality = 1
MaxLength = 80
IsKey = false
IsForeignKey = false
IsRequired = false
AppSpecificInfo = CN=Credit Card Number::::
 IsRequiredServerBound = false
 [End]
 [Attribute]
Name = Customer_PO_Number
Type = String
Cardinality = 1
MaxLength = 50
IsKey = false
IsForeignKey = false
IsRequired = false
AppSpecificInfo = CN=Customer_PO_Number::::
IsRequiredServerBound = false
 [End]
 [Attribute]
Name = Customer Payment Term ID
Type = Integer
Cardinality = 1
MaxLength = 1
IsKey = false
```

```
IsForeignKey = false
IsRequired = false
AppSpecificInfo = CN=Customer_Payment_Term_ID::::
IsRequiredServerBound = false
[End]
[Attribute]
Name = Delivery TO Contact Id
Type = Integer
Cardinality = 1
MaxLength = 1
IsKey = false
IsForeignKey = false
IsRequired = false
AppSpecificInfo = CN=Deliver_To_Contact_Id::::
IsRequiredServerBound = false
[Attribute]
Name = Delivery_TO_Org_Id
Type = Integer
MaxLength = 1
Iskey = false
IsForeignKey = false
IsRequired = false
AppSpecificInfo = CN=Deliver To Org Id::::
IsRequiredServerBound = false
[End]
 [Attribute]
Type = String
Cardinality = 1
MaxLength = 30
IsKey = false
IsForeignKey = false
IsRequired = false
AppSpecificInfo = CN=Demand_Class_Code::::
IsRequiredServerBound = false
[End]
[Attribute]
Name = FOB_Point_Code
Type = String
Cardinality = 1
MaxLength = 30
IsKey = false
IsForeignKey = false
IsForeignKey = false
IsRequired = false
AppSpecificInfo = CN=FOB_Point_Code::::
IsRequiredServerBound = false
[End]
[Attribute]
Name = Freight_Term_Code
Type = String
Cardinality = 1
MaxLength = 30
IsKey = false
IsForeignKey = false
IsRequired = false
AppSpecificInfo = CN=Freight_Terms_Code::::
IsRequiredServerBound = false
[End]
[Attribute]
Name = Header_Id
Type = Integer
Cardinality = 1
MaxLength = 1
IsKey = false
IsForeignKey = false
IsRequired = false
AppSpecificInfo = CN=Header Id::::
IsRequiredServerBound = false
[End]
[Attribute]
Name = Invoice_To_Contact_Id
Type = Integer
Cardinality = 1
MaxLength = 1
IsKey = false
IsForeignKey = false
IsRequired = false
AppSpecificInfo = CN=Invoice_To_Contact_Id::::
IsRequiredServerBound = false
[End]
[Attribute]
Name = Invoice To Org Id
Type = Integer
Cardinality = 1
MaxLength = 1
IsKey = false
```

```
IsForeignKey = false
IsRequired = false
 AppSpecificInfo = CN=Invoice_To_Org_Id::::
 IsRequiredServerBound = false
 [End]
 [Attribute]
 Name = Invoicing_Rule_Id
Type = Integer
Cardinality = 1
MaxLength = 1
 IsKey = false
 IsForeignKey = false
IsRequired = false
 AppSpecificInfo = CN=Invoicing_Rule_Id::::
 IsRequiredServerBound = false
 [Attribute]
 Name = Last_Updated_By
Type = Integer
Type - Integer
Cardinality = 1
MaxLength = 1
Iskey = false
IsForeignKey = false
IsRequired = true
AppSpecificInfo = CN=Last_Updated_By::::
IsBeningforumPound foliase
 IsRequiredServerBound = false
 [Attribute]
Name = Last_Update_Date
Type = Date
Cardinality = 1
MaxLength = 1
IsKey = false
 IsForeignKey = false
IsRequired = true
 AppSpecificInfo = CN=Last_Update_Date::::
 IsRequiredServerBound = false
 [End]
 [Attribute]
Name = Last_Update_login
Type = Integer
Cardinality = 1
MaxLength = 1
 IsKey = false
IsForeignKey = false
IsForeignKey = false
IsRequired = false
AppSpecificInfo = CN=Last_Update_login::::
IsRequiredServerBound = false
 [End]
 [Attribute]
 Name = Latest_Schedule_Limit
Type = Integer
Cardinality = 1
MaxLength = 1
IsKey = false
 IsForeignKey = false
IsRequired = false
AppSpecificInfo = CN=Latest_Schedule_Limit::::
 IsRequiredServerBound = false
 [End]
 [Attribute]
 Name = Operation_Code
Type = String
 Cardinality = 1
MaxLength = 30
IsKey = false
 IsForeignKey = false
IsRequired = true
 AppSpecificInfo = CN=Operation Code::::
 IsRequiredServerBound = false
 [End]
 [Attribute]
Name = Order_Date_Type_Code
Type = String
Cardinality = 1
MaxLength = 30
 IsKey = false
Iskey = Talse
IsForeignKey = false
IsRequired = false
AppSpecificInfo = CN=Order_Date_Type_Code::::
IsRequiredServerBound = false
 [End]
 [Attribute]
 Name = Order Number
 Type = Integer
Cardinality = 1
MaxLength = 1
 IsKey = false
```

```
IsForeignKey = false
IsRequired = false
AppSpecificInfo = CN=Order_Number::::
 IsRequiredServerBound = false
 [End]
 [Attribute]
Name = Order_Source_ID
Type = Integer
Cardinality = 1
MaxLength = 1
IsKey = false
IsForeignKey = false
IsRequired = false
AppSpecificInfo = CN=Order Source ID::::
 IsRequiredServerBound = false
 [End]
 [Attribute]
Name = Order_Type_Id
Type = Integer
Cardinality = 1
MaxLength = 1
IsKey = false
IsForeignKey = false
IsRequired = true
AppSpecificInfo = CN=Order Type Id::::
 IsRequiredServerBound = false
 [End]
 [Attribute]
Name = Ordered_Date
Type = Date
Cardinality = 1
MaxLength = 1
IsKey = false
IsForeignKey = false
IsRequired = false
AppSpecificInfo = CN=Ordered_Date::::
IsRequiredServerBound = false
[End]
[Attribute]
Name = Packing_Instructions
Type = String
Cardinality = 1
MaxLength = 240
 IsKey = false
IsForeignKey = false
IsForeignKey = false
IsRequired = false
AppSpecificInfo = CN=Packing_Instructions::::
IsRequiredServerBound = false
 [End]
 [Attribute]
Name = Payment_Amount
Type = Integer
Cardinality = 1
MaxLength = 1
IsKey = false
IsForeignKey = false
IsRequired = false
AppSpecificInfo = CN=Payment_Amount::::
 IsRequiredServerBound = false
 [End]
 [Attribute]
Name = Payment_Term_ID
Type = Integer
Cardinality = 1
MaxLength = 1
IsKey = false
IsForeignKey = false
IsRequired = false
AppSpecificInfo = CN=Payment Term ID::::
 IsRequiredServerBound = false
 [End]
 [Attribute]
Name = Payment_Type_Code
Type = String
Cardinality = 1
MaxLength = 30
IsKey = false
Iskey = Talse
IsForeignKey = false
IsRequired = false
AppSpecificInfo = CN=Payment_Type_Code::::
IsRequiredServerBound = false
 [End]
 [Attribute]
Name = Price List ID
Type = Integer
Cardinality = 1
MaxLength = 1
IsKey = false
```

```
IsForeignKey = false
IsRequired = true
AppSpecificInfo = CN=Price_List_ID::::
 IsRequiredServerBound = false
 [End]
 [Attribute]
 Name = Program_Application_Id
Type = Integer
Cardinality = 1
MaxLength = 1
 IsKey = false
 IsForeignKey = false
IsRequired = false
 AppSpecificInfo = CN=Program_Application_Id::::
 IsRequiredServerBound = false
 [Attribute]
 Name = Program_ID
Type = Integer
Type = Integer
Cardinality = 1
MaxLength = 1
IsKey = false
IsForeignKey = false
IsRequired = false
AppSpecificInfo = CN=Program_ID::::
IsRequiredConversed.
 IsRequiredServerBound = false
 [Attribute]
Name = Program_Update_Date
Type = Date
Cardinality = 1
MaxLength = 1
Iskey = false
 IsForeignKey = false
IsRequired = false
 AppSpecificInfo = CN=Program_Update_Date::::
 IsRequiredServerBound = false
 [End]
 [Attribute]
Name = Return_Reason_Code
Type = String
Cardinality = 1
 MaxLength = 1
 IsKey = false
IsForeignKey = false
IsRequired = false
 AppSpecificInfo = CN=Return_Reason_Code::::
IsRequiredServerBound = false
 [End]
 [Attribute]
 Name = Sales_Channel_Code
Type = String
 Cardinality = 1
MaxLength = 1
IsKey = false
 IsForeignKey = false
IsRequired = false
AppSpecificInfo = CN=Sales_Channel_Code::::
 IsRequiredServerBound = false
 [End]
 [Attribute]
 Name = SalesRep_Id
Type = Integer
 Cardinality = 1
MaxLength = 1
IsKey = false
 IsForeignKey = false
IsRequired = false
 AppSpecificInfo = CN=SalesRep Id::::
 IsRequiredServerBound = false
 [End]
 [Attribute]
Name = Ship_From_Org_ID
Type = Integer
Cardinality = 1
MaxLength = 1
 IsKey = false
Iskey - Idise
IsForeignKey = false
IsRequired = false
AppSpecificInfo = CN=Ship_From_Org_ID::::
IsRequiredServerBound = false
 [End]
 [Attribute]
 Name = Ship To Contact Id
 Type = Integer
Cardinality = 1
MaxLength = 1
 IsKey = false
```

```
IsForeignKey = false
IsRequired = false
AppSpecificInfo = CN=Ship_To_Contact_Id::::
 IsRequiredServerBound = false
 [End]
 [Attribute]
Name = Ship_to_Org_Id
Type = Integer
Cardinality = 1
MaxLength = 1
IsKey = false
IsForeignKey = false
IsRequired = false
AppSpecificInfo = CN=Ship_to_Org_Id:::
IsRequiredServerBound = false
 [Attribute]
Name = Ship_Tolerance_Above
Type = Integer
MaxLength = 1
Iskey = false
IsForeignKey = false
IsRequired = false
AppSpecificInfo = CN=Ship Tolerance Above::::
 Is Required Server Bound = false
 [End]
 [Attribute]
Name = Ship_Tolerance_below
Type = Integer
Cardinality = 1
MaxLength = 1
IsKey = false
IsForeignKey = false
IsRequired = false
 AppSpecificInfo = CN=Ship_Tolerance_below::::
IsRequiredServerBound = false
 [End]
 [Attribute]
Name = Shipment_Priority_Code
Type = String
Cardinality = 1
MaxLength = 1
 IsKey = false
IsRoreignKey = false
IsRoreignKey = false
IsRequired = false
AppSpecificInfo = CN=Shipment_Priority_Code::::
IsRequiredServerBound = false
 [End]
 [Attribute]
Name = Shipping_Instructions
Type = String
Cardinality = 1
MaxLength = 1
IsKey = false
IsForeignKey = false
IsRequired = false
AppSpecificInfo = CN=Shipping_Instructions::::
 IsRequiredServerBound = false
 [End]
 [Attribute]
Name = Shipping_Method_Code
Type = String
Cardinality = 1
MaxLength = 1
IsKey = false
IsForeignKey = false
IsRequired = false
AppSpecificInfo = CN=Shipping Method Code::::
 IsRequiredServerBound = false
 [End]
 [Attribute]
Name = Sold_From_Org_ID
Type = Integer
Cardinality = 1
MaxLength = 1
IsKey = false
Iskey - Idise
IsForeignKey = false
IsRequired = false
AppSpecificInfo = CN=Sold_From_Org_ID::::
IsRequiredServerBound = false
 [End]
 [Attribute]
Name = Sold To Contact ID
Type = Integer
Cardinality = 1
MaxLength = 1
IsKey = false
```

```
IsForeignKey = false
IsRequired = false
AppSpecificInfo = CN=Sold_To_Contact_ID::::
IsRequiredServerBound = false
[End]
[Attribute]
Name = Sold_To_Org_ID
Type = Integer
Cardinality = 1
MaxLength = 1
IsKey = false
IsForeignKey = false
IsRequired = true
AppSpecificInfo = CN=Sold_To_Org_ID::::
IsRequiredServerBound = false
[Attribute]
Name = Tax_Exempt_Flag
Type = String
Cardinality = 1
MaxLength = 1
IsKey = false
IsForeignKey = false
IsRequired = false
AppSpecificInfo = CN=Tax Exempt Flag::::
 IsRequiredServerBound = \overline{f}alse
 [Attribute]
Type = String
Cardinality = 1
MaxLength = 1
IsKey = false
IsForeignKey = false
IsRequired = false
AppSpecificInfo = CN=Tax_Exempt_Number::::
IsRequiredServerBound = false
[End]
[Attribute]
Name = Tax_Exempt_Reason_Code
Type = String
Cardinality = 1
MaxLength = 1
IsKey = false
IsForeignKey = false
IsRequired = false
AppSpecificInfo = CN=Tax_Exempt_Reason_Code::::
IsRequiredServerBound = false
[End]
[Attribute]
Name = Tax_Point_Code
Type = String
Cardinality = 1
MaxLength = 1
IsKey = false
IsForeignKey = false
IsRequired = false
AppSpecificInfo = CN=Tax_Point_Code::::
IsRequiredServerBound = \overline{false}
 [End]
[Attribute]
Name = Transactional_Curr_Code
Type = String
Cardinality = 1
MaxLength = 1
IsKey = false
IsForeignKey = false
IsRequired = false
AppSpecificInfo = CN=Transactional Curr Code::::
IsRequiredServerBound = false
[End]
[Attribute]
Name = ORACLEAPPS_Order_Line_Interface_B0
Type = ORACLEAPPS_Order_Line_Interface_B0
ContainedObjectVersion = 1.0.0
Relationship = Containment
Cardinality = n
MaxLength = 1
IsKey = false
IsForeignKey = false
IsRequired = false
IsRequiredServerBound = false
[End]
[Attribute]
Name = ORACLEAPPS_Order_SalesCredit_Interface_B0
Type = ORACLEAPPS_Order_SalesCredits_Interface_B0
ContainedObjectVersion = 1.0.0
Relationship = Containment
```

```
Cardinality = n
MaxLength = 1
IsKey = false
 IsForeignKey = false
IsRequired = false
 IsRequiredServerBound = false
 [End]
 [Attribute]
Name = ORACLEAPPS_Order_PriceAdj_Interface_B0
Type = ORACLEAPPS_Order_PriceAdj_Interface_B0
ContainedObjectVersion = 1.0.0
ContainedObjectVersion - 1.
Relationship = Containment
Cardinality = n
MaxLength = 1
IsKey = false
IsForeignKey = false
IsRequired = false
 IsRequiredServerBound = false
 [End]
 [Attribute]
Name = ORACLEAPPS_Order_PriceAtts_Interface_B0
Type = ORACLEAPPS_Order_PriceAtts_Interface_B0
ContainedObjectVersion = 1.0.0
 Relationship = Containment
 Cardinality = n
 MaxLength = 1
 IsKey = false
IsForeignKey = false
IsRequired = false
 IsRequiredServerBound = false
 [End]
[Attribute]
Name = ObjectEventId
Type = String
MaxLength = 255
IsKey = false
IsForeignKey = false
IsRequired = false
 IsRequiredServerBound = false
 [End]
 [Verb]
Name = Create
 [End]
 [Verb]
Name = Delete
[End]
 [Verb]
Name = Retrieve
 [End]
 [Verb]
Name = Update
 [End]
```

# **BO\_ORACLEAPPS\_ORDERRETRIEVE**

[End]

#### Business object used for testing:

```
[ReposCopy]
Version = 3.1.0
[End]
[BusinesSObjectDefinition]
Name = ORACLEAPPS_Order_Line_BO
Version = 1.0.0
AppSpecificInfo = TN=oe_order_lines_v

[Attribute]
Name = Line_ID
Type = Integer
Cardinality = 1
MaxLength = 1
IsKey = true
IsForeignKey = false
IsRequired = false
AppSpecificInfo = CN=Line_ID::::
IsRequiredServerBound = false
[End]
[Attribute]
Name = Org_ID
Type = Integer
Cardinality = 1
MaxLength = 1
MaxLength = 1
```

```
IsKey = false
IsForeignKey = false
IsRequired = false
AppSpecificInfo = CN=Org_ID::::
IsRequiredServerBound = false
[End]
[Attribute]
Name = Header_ID
Type = Integer
Cardinality = 1
MaxLength = 1
IsKey = false
IsForeignKey = false
IsRequired = false
AppSpecificInfo = CN=Header ID::::
IsRequiredServerBound = false
[End]
[Attribute]
Name = Line_Type_ID
Type = Integer
Cardinality = 1
MaxLength = 1
IsKey = false
IsForeignKey = false
IsRequired = false
AppSpecificInfo = CN=Line_Type_ID::::
IsRequiredServerBound = false
[End]
[Attribute]
Name = Line_Number
Type = Integer
Cardinality = 1
MaxLength = 1
IsKey = false
IsForeignKey = false
IsRequired = false
AppSpecificInfo = CN=Line_Number::::
IsRequiredServerBound = false
[End]
[Attribute]
Name = Ordered_Item
Type = String
Cardinality = 1
MaxLength = 2000
IsKey = false
IsForeignKey = false
IsRequired = false
AppSpecificInfo = CN=Ordered_Item::::
IsRequiredServerBound = false
[End]
 [Attribute]
Name = Request_Date
Type = Date
Cardinality = 1
MaxLength = 1
IsKey = false
IsForeignKey = false
IsRequired = false
AppSpecificInfo = CN=Request_Date::::
IsRequiredServerBound = false
[End]
 [Attribute]
Name = Promise_Date
Type = Date
Cardinality = 1
MaxLength = 1
IsKey = false
IsForeignKey = false
IsRequired = false
AppSpecificInfo = CN=Promise_Date::::
IsRequiredServerBound = false
[End]
[End]
[Attribute]
Name = Order_Quantity_UOM
Type = String
Cardinality = 1
MaxLength = 3
IsKey = false
IsForeignKey = false
IsRequired = false
AppSpecificInfo = CN=Order_Quantity_UOM::::
IsRequiredServerBound = false
[End]
[Attribute]
Name = Pricing_Quantity
Type = Integer
Cardinality = 1
MaxLength = 1
```

```
IsKey = false
IsForeignKey = false
IsRequired = false
AppSpecificInfo = CN=Pricing_Quantity::::
IsRequiredServerBound = false
[End]
[Attribute]
Name = Pricing_Quantity_UOM
Type = String
Cardinality = 1
MaxLength = 3
IsKey = false
IsForeignKey = false
IsRequired = false
AppSpecificInfo = CN=Pricing Quantity UOM::::
IsRequiredServerBound = false
[End]
[Attribute]
Name = Cancelled_Quantity
Type = Integer
Cardinality = 1
MaxLength = 1
IsKey = false
IsForeignKey = false
IsRequired = false
AppSpecificInfo = CN=Cancelled_Quantity::::
IsRequiredServerBound = false
[End]
[Attribute]
Name = Shipped_Quantity
Type = Integer
Cardinality = 1
MaxLength = 1
IsKey = false
IsForeignKey = false
IsRequired = false
AppSpecificInfo = CN=Shipped_Quantity::::
IsRequiredServerBound = false
[End]
[Attribute]
Name = Ordered_Quantity
Type = Integer
Cardinality = 1
MaxLength = 1
IsKey = false
IsForeignKey = false
IsRequired = false
AppSpecificInfo = CN=Ordered_Quantity::::
IsRequiredServerBound = false
[End]
[Attribute]
Name = Fulfilled_Quantity
Type = Integer
Cardinality = 1
MaxLength = 1
IsKey = false
IsForeignKey = false
IsRequired = false
AppSpecificInfo = CN=Fulfilled_Quantity::::
IsRequiredServerBound = false
[End]
[Attribute]
Name = Shipping_Quantity
Type = Integer
Cardinality = 1
MaxLength = 1
IsKey = false
IsForeignKey = false
IsRequired = false
AppSpecificInfo = CN=Shipping_Quantity::::
IsRequiredServerBound = false
[End]
[Attribute]
Name = Cust_PO_Number
Type = String
Cardinality = 1
MaxLength = 50
IsKey = false
IsForeignKey = false
IsRequired = false
AppSpecificInfo = CN=Cust_PO_Number::::
IsRequiredServerBound = false
[End]
[Attribute]
Name = Ship_Tolerance_Above
Type = Integer
Cardinality = 1
MaxLength = 1
```

```
IsKey = false
IsForeignKey = false
IsRequired = false
AppSpecificInfo = CN=Ship_Tolerance_Above::::
IsRequiredServerBound = false
[End]
[Attribute]
Name = Ship_Tolerance_Below
Type = Integer
Cardinality = 1
MaxLength = 1
IsKey = false
IsForeignKey = false
IsRequired = false
AppSpecificInfo = CN=Ship_Tolerance_Below::::
IsRequiredServerBound = false
 [End]
[Attribute]
Name = RLA_Schedule_Type_Code
Type = String
Cardinality = 1
MaxLength = 30
IsKey = false
IsForeignKey = false
IsRequired = false
AppSpecificInfo = CN=RLA_Schedule_Type_Code::::
IsRequiredServerBound = false
[End]
[Attribute]
Name = Customer_Dock_Code
Type = String
Cardinality = 1
MaxLength = 50
IsKey = false
IsForeignKey = false
IsRequired = false
AppSpecificInfo = CN=Customer_Dock_Code::::
IsRequiredServerBound = false
[End]
[Attribute]
Name = Customer_Job
Type = String
Cardinality = 1
MaxLength = 50
IsKey = false
IsForeignKey = false
IsRequired = false
AppSpecificInfo = CN=Customer_Job::::
IsRequiredServerBound = false
[End]
 [Attribute]
Name = Customer_Production_Line
Type = String
Cardinality = 1
MaxLength = 50
IsKey = false
IsForeignKey = false
IsRequired = false
AppSpecificInfo = CN=Customer Production Line::::
IsRequiredServerBound = false
[End]
 [Attribute]
Name = Project_ID
Type = Integer
Cardinality = 1
MaxLength = 1
IsKey = false
IsForeignKey = false
IsRequired = false
AppSpecificInfo = CN=Project_ID::::
IsRequiredServerBound = false
[End]
[Attribute]
Name = Task_Id
Type = Integer
Cardinality = 1
MaxLength = 1
IsKey = false
IsForeignKey = false
IsRequired = false
AppSpecificInfo = CN=Task_Id::::
IsRequiredServerBound = false
[End]
[Attribute]
Name = Sold_To_Org_Id
Type = Integer
Cardinality = 1
MaxLength = 1
```

```
IsKey = false
IsForeignKey = false
IsRequired = false
AppSpecificInfo = CN=Sold_To_Org_Id::::
IsRequiredServerBound = false
[End]
[Attribute]
Name = Ship_From_Org_Id
Type = Integer
Cardinality = 1
MaxLength = 1
IsKey = false
IsForeignKey = false
IsRequired = false
AppSpecificInfo = CN=Ship_From_Org_Id::::
IsRequiredServerBound = false
[End]
[Attribute]
Name = Ship_To_Org_ID
Type = Integer
Cardinality = 1
MaxLength = 1
IsKey = false
IsForeignKey = false
IsRequired = false
AppSpecificInfo = CN=Ship_To_Org_ID::::
IsRequiredServerBound = false
[End]
[Attribute]
Name = Invoice_To_Org_ID
Type = Integer
Cardinality = 1
MaxLength = 1
IsKey = false
IsForeignKey = false
IsRequired = false
AppSpecificInfo = CN=Invoice_To_Org_ID::::
IsRequiredServerBound = false
[End]
[Attribute]
Name = Ship_To_Contact_ID
Type = Integer
Cardinality = 1
MaxLength = 1
IsKey = false
IsForeignKey = false
IsRequired = false
AppSpecificInfo = CN=Ship_To_Contact_ID::::
IsRequiredServerBound = false
[End]
[Attribute]
Type = Integer
Cardinality = 1
MaxLength = 1
IsKey = false
IsForeignKey = false
IsRequired = false
AppSpecificInfo = CN=Invoice_To_Contact_Id::::
IsRequiredServerBound = false
[End]
 [Attribute]
Name = Inventory_Item_Id
Type = Integer
Cardinality = 1
MaxLength = 1
IsKey = false
IsForeignKey = false
IsRequired = false
AppSpecificInfo = CN=Inventory_Item_Id::::
IsRequiredServerBound = false
[End]
[Attribute]
Name = Tax_Date
Type = Date
Cardinality = 1
MaxLength = 1
IsKey = false
IsForeignKey = false
IsRequired = false
AppSpecificInfo = CN=Tax_Date::::
\underline{IsRequiredServerBound} = \overline{false}
[End]
[Attribute]
Name = Tax_Code
Type = String
Cardinality = 1
MaxLength = 50
```

```
IsKey = false
IsForeignKey = false
IsRequired = false
AppSpecificInfo = CN=Tax_Code::::
IsRequiredServerBound = false
[End]
[Attribute]
Name = Source_Type_Code
Type = String
Cardinality = 1
MaxLength = 30
IsKey = false
IsForeignKey = false
IsRequired = false
AppSpecificInfo = CN=Source_Type_Code::::
IsRequiredServerBound = false
[End]
[Attribute]
Name = Price_List_ID
Type = Integer
Cardinality = 1
MaxLength = 1
IsKey = false
IsForeignKey = false
IsRequired = false
AppSpecificInfo = CN=Price_List_ID::::
IsRequiredServerBound = false
[End]
[Attribute]
Name = Pricing_Date
Type = Date
Cardinality = 1
MaxLength = 1
IsKey = false
IsForeignKey = false
IsRequired = false
AppSpecificInfo = CN=Pricing_Date::::
IsRequiredServerBound = false
[End]
[Attribute]
Name = Agreement_Id
Type = Integer
Cardinality = 1
MaxLength = 1
IsKey = false
IsForeignKey = false
IsRequired = false
AppSpecificInfo = CN=Agreement_Id::::
IsRequiredServerBound = false
[End]
 [Attribute]
Name = Shipment_Priority_Code
Type = String
Cardinality = 1
MaxLength = 30
IsKey = false
IsForeignKey = false
IsRequired = false
AppSpecificInfo = CN=Shipment_Priority_Code::::
IsRequiredServerBound = false
 [Attribute]
Name = Shipping_Method_Code
Type = String
Cardinality = 1
MaxLength = 30
IsKey = false
IsForeignKey = false
IsRequired = false
AppSpecificInfo = CN=Shipping_Method_Code::::
IsRequiredServerBound = false
[End]
[Attribute]
Name = Freight_Terms_Code
Type = String
Cardinality = 1
MaxLength = 30
IsKey = false
IsForeignKey = false
IsRequired = false
AppSpecificInfo = CN=Freight_Terms_Code::::
IsRequiredServerBound = false
[End]
[Attribute]
Name = Payment_Term_ID
Type = Integer
Cardinality = 1
MaxLength = 1
```

```
IsKey = false
IsForeignKey = false
IsRequired = false
AppSpecificInfo = CN=Payment_Term_ID::::
IsRequiredServerBound = false
[End]
[Attribute]
Name = Invoicing_Rule_Id
Type = Integer
Cardinality = 1
MaxLength = 1
IsKey = false
IsForeignKey = false
IsRequired = false
AppSpecificInfo = CN=Invoicing_Rule_Id::::
IsRequiredServerBound = false
[End]
[Attribute]
Name = Accounting_Rule_Id
Type = Integer
Cardinality = 1
MaxLength = 1
IsKey = false
IsForeignKey = false
IsRequired = false
AppSpecificInfo = CN=Accounting_Rule_Id::::
IsRequiredServerBound = false
[End]
[Attribute]
Name = Source_Document_Type_ID
Type = Integer
Cardinality = 1
MaxLength = 1
IsKey = false
IsForeignKey = false
IsRequired = false
AppSpecificInfo = CN=Source_Document_Type_ID::::
IsRequiredServerBound = false
[End]
[Attribute]
Name = Orig_Sys_Document_Ref
Type = String
Cardinality = 1
MaxLength = 50
IsKey = false
IsForeignKey = false
IsRequired = false
AppSpecificInfo = CN=Orig_Sys_Document_Ref::::
IsRequiredServerBound = false
[End]
[Attribute]
Name = Source_Document_ID
Type = Integer
Cardinality = 1
MaxLength = 1
IsKey = false
IsForeignKey = false
IsRequired = false
AppSpecificInfo = CN=Source Document ID::::
IsRequiredServerBound = false
[End]
[Attribute]
Name = Orig_Sys_Line_Ref
Type = String
Cardinality = 1
MaxLength = 50
IsKey = false
IsForeignKey = false
IsRequired = false
AppSpecificInfo = CN=Orig_Sys_Line_Ref::::
IsRequiredServerBound = false
[End]
[Attribute]
Name = Source_Document_Line_ID
Type = Integer
Cardinality = 1
MaxLength = 1
Iskey = false
IsForeignKey = false
IsRequired = false
AppSpecificInfo = CN=Source_Document_Line_ID::::
IsRequiredServerBound = false
[End]
[Attribute]
Name = Item_Revision
Type = String
Cardinality = 1
MaxLength = 3
```

```
IsKey = false
IsForeignKey = false
IsRequired = false
AppSpecificInfo = CN=Item_Revision::::
IsRequiredServerBound = false
[End]
[Attribute]
Name = Line_Category_Code
Type = String
Cardinality = 1
MaxLength = 30
IsKey = false
IsForeignKey = false
IsRequired = false
AppSpecificInfo = CN=Line_Category_Code::::
IsRequiredServerBound = false
[End]
[Attribute]
Name = Unit_Selling_Price
Type = Integer
Cardinality = 1
MaxLength = 1
IsKey = false
IsForeignKey = false
IsRequired = false
AppSpecificInfo = CN=Unit_Selling_Price::::
IsRequiredServerBound = false
[End]
[Attribute]
Name = Unit_List_Price
Type = Integer
Cardinality = 1
MaxLength = 1
IsKey = false
IsForeignKey = false
IsRequired = false
AppSpecificInfo = CN=Unit_List_Price::::
IsRequiredServerBound = false
[End]
[Attribute]
Name = Tax_Value
Type = Integer
Cardinality = 1
MaxLength = 1
IsKey = false
IsForeignKey = false
IsRequired = false
AppSpecificInfo = CN=Tax_Value::::
IsRequiredServerBound = \overline{false}
[End]
[Attribute]
Name = Creation_Date
Type = Date
Cardinality = 1
MaxLength = 1
IsKey = false
IsForeignKey = false
IsRequired = false
AppSpecificInfo = CN=Creation Date::::
IsRequiredServerBound = false
[End]
 [Attribute]
Name = Created_By
Type = Integer
Cardinality = 1
MaxLength = 1
IsKey = false
IsForeignKey = false
IsRequired = false
AppSpecificInfo = CN=Created_By::::
IsRequiredServerBound = false
[End]
[Attribute]
Name = Last_Update_Login
Type = Integer
Cardinality = 1
MaxLength = 1
IsKey = false
IsForeignKey = false
IsRequired = false
AppSpecificInfo = CN=Last_Update_Login::::
IsRequiredServerBound = false
[End]
[Attribute]
Name = Last_Update_Date
Type = Date
Cardinality = 1
MaxLength = 1
```

```
IsKey = false
IsForeignKey = false
IsRequired = false
AppSpecificInfo = CN=Last_Update_Date::::
IsRequiredServerBound = false
 [End]
 [Attribute]
Name = Last_Updated_By
Type = Integer
Cardinality = 1
MaxLength = 1
 IsKey = false
 IsForeignKey = false
IsRequired = false
 AppSpecificInfo = CN=Last Updated By::::
 IsRequiredServerBound = false
 [End]
 [Attribute]
Name = Item_Type_Code
Type = String
Cardinality = 1
MaxLength = 30
IsKey = false
 IsForeignKey = false
IsRequired = false
 AppSpecificInfo = CN=Item_Type_Code::::
 IsRequiredServerBound = false
 [End]
 [Attribute]
Name = Line_Type
Type = String
Cardinality = 1
MaxLength = 40
IsKey = false
IsForeignKey = false
IsRequired = false
 AppSpecificInfo = CN=Line_Type::::
IsRequiredServerBound = false
 [End]
 [Attribute]
Name = Agreement
Type = String
Cardinality = 1
MaxLength = 240
 IsKey = false
IsForeignKey = false
IsRequired = false
AppSpecificInfo = CN=Agreement::::
 IsRequiredServerBound = false
 [End]
 [Attribute]
 Name = Pirce_List
 Type = String
Cardinality = 1
MaxLength = 240
IsKey = false
IsForeignKey = false
IsRequired = false
 AppSpecificInfo = CN=Pirce List::::
 IsRequiredServerBound = false
 [End]
 [Attribute]
LATTIBUTE]
Name = Customer_Number
Type = String
Cardinality = 1
MaxLength = 30
ISKey = false
ISForeignKey = false
ISRequired = false
 AppSpecificInfo = CN=Customer_Number::::
 IsRequiredServerBound = false
 [End]
[Attribute]
Name = ObjectEventId
Type = String
MaxLength = 255
IsKey = false
 IsForeignKey = false
IsRequired = false
 IsRequiredServerBound = false
 [End]
[Verb]
Name = Create
[End]
 [Verb]
Name = Delete
```

```
[End]
            [Verb]
            Name = Retrieve
            [End]
            [Verb]
            Name = Update
            [End]
[End]
[BusinessObjectDefinition]
Name = ORACLEAPPS_Order_PriceAdj_BO
Version = 1.0.0
AppSpecificInfo = TN=OE PRICE ADJUSTMENTS V
            [Attribute]
            Name = Price Adjustment ID
            Type = Integer
            Cardinality = 1
MaxLength = 1
            IsKey = true
IsForeignKey = false
IsRequired = false
            AppSpecificInfo = CN=Price_Adjustment_ID::::
IsRequiredServerBound = false
             [End]
             [Attribute]
            Name = Creation_Date
Type = Date
            Cardinality = 1
MaxLength = 1
IsKey = false
            IsForeignKey = false
IsRequired = false
            AppSpecificInfo = CN=Creation_Date::::
IsRequiredServerBound = false
             [End]
            [Attribute]
Name = Created_By
Type = Integer
            Cardinality = 1
MaxLength = 1
            IsKey = false
            IsForeignKey = false
IsRequired = false
            AppSpecificInfo = CN=Created_By::::
IsRequiredServerBound = false
[End]
             [Attribute]
            Name = Last_Update_Login
Type = Integer
            Cardinality = 1
            MaxLength = 1
            IsKey = false
            IsForeignKey = false
IsRequired = false
AppSpecificInfo = CN=Last_Update_Login::::
IsRequiredServerBound = false
             [End]
             [Attribute]
            Name = Last_Update_Date
             Type = Date
            Cardinality = 1
            MaxLength = 1
IsKey = false
IsForeignKey = false
IsRequired = false
            AppSpecificInfo = CN=Last_Update_Date::::
             IsRequiredServerBound = false
             [End]
             [Attribute]
           Name = Last_Updated_By
Type = Integer
Cardinality = 1
MaxLength = 1
IsKey = false
IsForeignKey = false
IsRequired = false
            AppSpecificInfo = CN=Last_Updated_By::::
            IsRequiredServerBound = false
             [End]
            [Attribute]
Name = Header_ID
Type = Integer
            Cardinality = 1
MaxLength = 1
            IsKey = false
            IsForeignKey = false
```

```
IsRequired = false
AppSpecificInfo = CN=Header_ID::::
IsRequiredServerBound = false
 [End]
 [Attribute]
Name = Discount_ID
Type = Integer
Cardinality = 1
Cardinality = 1
MaxLength = 1
ISKey = false
IsForeignKey = false
IsRequired = false
AppSpecificInfo = CN=Discount_ID::::
IsRequiredServerBound = false
 [End]
 [Attribute]
Name = Discount Line ID
 Type = Integer
MaxLength = 1
Iskey = false
IsForeignKey = false
IsRequired = false
AppSpecificInfo = CN=Discount Line ID::::
 IsRequiredServerBound = false
 [End]
 [Attribute]
Name = Automatic_Flag
Type = String
Cardinality = 1
MaxLength = 1
IsKey = false
IsForeignKey = false
IsRequired = false
AppSpecificInfo = CN=Automatic_Flag::::
IsRequiredServerBound = false
 [End]
 [Attribute]
Name = Percent
Type = Integer
Cardinality = 1
MaxLength = 1
IsKey = false
IsForeignKey = false
IsRequired = false
AppSpecificInfo = CN=Percent::::
 IsRequiredServerBound = false
 [End]
 [Attribute]
Name = Line_ID
Type = Integer
Cardinality = 1
MaxLength = 1
IsKey = false
IsForeignKey = false
IsRequired = false
AppSpecificInfo = CN=Line_ID::::
 IsRequiredServerBound = false
 [End]
 [Attribute]
Name = Orig_Sys_Discount_Ref
Type = String
Cardinality = 1
MaxLength = 50
IsKey = false
IsForeignKey = false
IsRequired = false
AppSpecificInfo = CN=Orig_Sys_Discount_Ref::::
 IsRequiredServerBound = false
 [End]
 [Attribute]
Name = List_Header_Id
Type = Integer
Cardinality = 1
MaxLength = 1
IsKey = false
IsForeignKey = false
IsRequired = false
AppSpecificInfo = CN=List_Header_Id::::
IsRequiredServerBound = false
 [End]
 [Attribute]
Name = List_Line_ID
Type = Integer
Cardinality = 1
MaxLength = 1
IsKey = false
IsForeignKey = false
```

```
IsRequired = false
AppSpecificInfo = CN=List_Line_ID::::
IsRequiredServerBound = false
 [End]
 [Attribute]
Name = List_Line_Type_Code
Type = String
Cardinality = 1
MaxLength = 30
IsKey = false
Iskey = Talse
IsForeignKey = false
IsRequired = false
AppSpecificInfo = CN=List_Line_Type_Code::::
IsRequiredServerBound = false
 [End]
 [Attribute]
Name = Modifier Mechanism Type Code
 Type = String
Cardinality = 1
MaxLength = 30
IsKey = false
IsForeignKey = false
IsRequired = false
AppSpecificInfo = CN=Modifier_Mechanism_Type_Code::::
IsRequiredServerBound = false
 [End]
 [Attribute]
Name = Modifier_From
Type = Integer
Cardinality = 1
MaxLength = 1
IsKey = false
IsForeignKey = false
IsRequired = false
AppSpecificInfo = CN=Modifier_From::::
IsRequiredServerBound = false
 [End]
[Attribute]
Name = Modifier_To
Type = Integer
Cardinality = 1
MaxLength = 1
IsKey = false
IsForeignKey = false
IsRequired = false
AppSpecificInfo = CN=Modifier_To::::
 IsRequiredServerBound = false
 [End]
 [Attribute]
Name = Adjustment_Name
Type = String
Cardinality = 1
MaxLength = 240
MAXLength - 246
ISKey = false
IsForeignKey = false
IsRequired = false
AppSpecificInfo = CN=Adjustment_Name::::
 IsRequiredServerBound = false
 [End]
 [Attribute]
Name = Adjustment_Type_Code
 Type = String
Cardinality = 1
MaxLength = 30
IsKey = false
IsForeignKey = false
IsRequired = false
AppSpecificInfo = CN=Adjustment_Type_Code::::
 IsRequiredServerBound = false
 [End]
 [Attribute]
Name = Adjustment_Type_Name
Type = String
Cardinality = 1
MaxLength = 240
ISKey = false
IsForeignKey = false
IsRequired = false
ParsCardificInfo = CNAdjusto
AppSpecificInfo = CN=Adjustment_Type_Name::::
IsRequiredServerBound = false
 [End]
[Attribute]
Name = Parent_Adjustment_ID
Type = Integer
Cardinality = 1
MaxLength = 1
IsKey = false
IsForeignKey = false
```

```
IsRequired = false
            AppSpecificInfo = CN=Parent_Adjustment_ID::::
IsRequiredServerBound = false
             [End]
             [Attribute]
            Name = Split_Action_Code
Type = String
           Iype = String
Cardinality = 1
MaxLength = 30
IsKey = false
IsForeignKey = false
IsRequired = false
AppSpecificInfo = CN=Split_Action_Code::::
IsRequiredServerBound = false
             [End]
             [Attribute]
            Name = Adjustment Amount
            Type = Integer
            MaxLength = 1
Iskey = false
IsForeignKey = false
IsRequired = false
            AppSpecificInfo = CN=Adjustment_Amount::::
             IsRequiredServerBound = false
             [End]
             [Attribute]
            Name = Adjustment_Description
Type = String
            Cardinality = 1
MaxLength = 2000
IsKey = false
            IsForeignKey = false
IsRequired = false
            AppSpecificInfo = CN=Adjustment_Description::::
IsRequiredServerBound = false
             [End]
            [Attribute]
Name = ObjectEventId
            Type = String
MaxLength = 255
IsKey = false
            IsForeignKey = false
IsRequired = false
             IsRequiredServerBound = false
            [End]
            [Verb]
            Name = Create
            [End]
             [Verb]
            Name = Delete
            [End]
            [Verb]
Name = Retrieve
            [End]
             [Verb]
            Name = Update
            [End]
[End]
[BusinessObjectDefinition]
Name = ORACLEAPPS_Order_PriceAtts_BO
Version = 1.0.0
AppSpecificInfo = TN=OE_PRICE_ADJ ATTRIBS V
             [Attribute]
            Name = Price_Adj_Attrib_ID
            Type = Integer
            Cardinality = 1
MaxLength = 1
            Iskey = true
IsForeignKey = false
IsRequired = false
AppSpecificInfo = CN=Price_Adj_Attrib_ID:::
             IsRequiredServerBound = false
             [End]
             [Attribute]
            Name = Price_Adjustment_ID
Type = Integer
            Type - Integer
Cardinality = 1
MaxLength = 1
Iskey = false
IsForeignKey = false
IsRequired = false
            AppSpecificInfo = CN=Price_Adjustment_ID::::
```

```
IsRequiredServerBound = false
 [End]
[Attribute]
Name = Flex_Title
Type = String
Cardinality = 1
MaxLength = 60
IsKey = false
IsForeignKey = false
IsRequired = false
AppSpecificInfo = CN=Flex_Title::::
IsRequiredServerBound = false
[End]
[Attribute]
Name = Pricing_Context
Type = String
Cardinality = 1
MaxLength = 30
IsKey = false
IsForeignKey = false
IsRequired = false
AppSpecificInfo = CN=Pricing_Context::::
IsRequiredServerBound = false
[End]
[Attribute]
Name = Pricing_Attribute
Type = String
Cardinality = 1
MaxLength = 30
IsKey = false
IsForeignKey = false
IsRequired = false
AppSpecificInfo = CN=Pricing Attribute::::
IsRequiredServerBound = false
 [End]
[Attribute]
Name = Creation_Date
Type = Date
Cardinality = 1
MaxLength = 1
IsKey = false
IsForeignKey = false
IsRequired = false
AppSpecificInfo = CN=Creation_Date::::
IsRequiredServerBound = false
[End]
[Attribute]
Name = Created By
Type = Integer
Cardinality = 1
MaxLength = 1
IsKey = false
IsForeignKey = false
IsRequired = false
AppSpecificInfo = CN=Created_By::::
IsRequiredServerBound = false
[End]
[Attribute]
Name = Last_Update_Login
Type = Integer
Cardinality = 1
MaxLength = 1
IsKey = false
IsForeignKey = false
IsRequired = false
AppSpecificInfo = CN=Last_Update_Login::::
IsRequiredServerBound = false
[End]
[Attribute]
Name = Last_Update_Date
Type = Date
Cardinality = 1
MaxLength = 1
MaxLength = 1
ISKey = false
IsForeignKey = false
IsRequired = false
AppSpecificInfo = CN=Last_Update_Date::::
IsRequiredServerBound = false
 [End]
 [Attribute]
Name = Last_Updated_By
Type = Integer
Cardinality = 1
MaxLength = 1
IsKey = false
IsForeignKey = false
IsRequired = false
AppSpecificInfo = CN=Last_Updated_By::::
```

```
IsRequiredServerBound = false
            [End]
            [Attribute]
           Type = String
Cardinality = 1
MaxLength = 40
IsKey = false
           IsForeignKey = false
IsRequired = false
            AppSpecificInfo = CN=Pricing_Attr_Value_From::::
            IsRequiredServerBound = false
            [End]
            [Attribute]
           Name = Pricing_Attr_Value_To
Type = String
           Cardinality = 1
MaxLength = 40
IsKey = false
           IsForeignRey = false
IsRequired = false
AppSpecificInfo = CN=Pricing_Attr_Value_To::::
            IsRequiredServerBound = false
            [End]
            [Attribute]
           Name = Comparison_Operator
Type = String
           Cardinality = 1
MaxLength = 30
IsKey = false
            IsForeignKey = false
IsRequired = false
            AppSpecificInfo = CN=Comparison_Operator::::
            IsRequiredServerBound = false
            [End]
[Attribute]
           Name = ObjectEventId
Type = String
MaxLength = 255
Iskey = false
IsForeignKey = false
IsRequired = false
            IsRequiredServerBound = false
            [End]
            [Verb]
           Name = Create
           [End]
            [Verb]
           Name = Delete
            [End]
           [Verb]
Name = Retrieve
           [End]
            [Verb]
           Name = Update
           [End]
[BusinessObjectDefinition]
Name = ORACLEAPPS_Order_SalesCredit_BO
Version = 1.0.0
AppSpecificInfo = TN=oe_sales_credits_v
            [Attribute]
           Name = Sales_Credit_ID
Type = Integer
           Cardinality = 1
MaxLength = 1
            IsKey = true
           Iskey = true
IsForeignKey = false
IsRequired = false
AppSpecificInfo = CN=Sales_Credit_ID::::
IsRequiredServerBound = false
            [End]
            [Attribute]
           Name = Salesrep
Type = String
           Cardinality = 1
MaxLength = 255
Iskey = false
IsForeignKey = false
IsRequired = false
            AppSpecificInfo = CN=Salesrep::::
            IsRequiredServerBound = false
            [End]
```

```
[Attribute]
Name = Sales_Credit_Type_Id
Type = Integer
Cardinality = 1
MaxLength = 1
IsKey = false
IsForeignKey = false
IsRequired = false
AppSpecificInfo = CN=Sales_Credit_Type_Id::::
IsRequiredServerBound = false
 [End]
[Attribute]
[Attribute]
Name = Sales_Credit_Type
Type = String
Cardinality = 1
MaxLength = 240
IsKey = false
IsForeignRey = false
IsForeignRey = false
IsRequired = false
AppSpecificInfo = CN=Sales_Credit_Type::::
IsRequiredServerBound = false
 [End]
 [Attribute]
Name = Quota_Flag
Type = String
Cardinality = 1
MaxLength = 1
Iskey = false
IsForeignKey = false
IsRequired = false
AppSpecificInfo = CN=Quota_Flag::::
IsRequiredServerBound = false
 [End]
 [Attribute]
Name = Percent
Type = Integer
Cardinality = 1
MaxLength = 1
IsKey = false
IsForeignKey = false
IsRequired = false
AppSpecificInfo = CN=Percent::::
 IsRequiredServerBound = false
 [End]
 [Attribute]
Name = Header_ID
Type = Integer
Cardinality = 1
MaxLength = 1
IsKey = false
IsForeignKey = false
IsRequired = false
AppSpecificInfo = CN=Header_ID::::
 IsRequiredServerBound = false
 [End]
[Attribute]
Name = Line_Id
Type = Integer
Cardinality = 1
MaxLength = 1
IsKey = false
IsForeignKey = false
IsRequired = false
AppSpecificInfo = CN=Line_Id:::
IsRequiredServerBound = false
 [End]
 [Attribute]
Name = Salesrep_Id
Type = Integer
Cardinality = 1
MaxLength = 1
IsKey = false
IsForeignKey = false
IsRequired = false
AppSpecificInfo = CN=Salesrep_Id::::
 IsRequiredServerBound = false
 [End]
 [Attribute]
Name = Creation_Date
Type = Date
MaxLength = 1
Iskey = false
IsForeignKey = false
IsRequired = false
AppSpecificInfo = CN=Creation_Date::::
 IsRequiredServerBound = false
```

```
[Attribute]
            Name = Created_By
Type = Integer
            Cardinality = 1
MaxLength = 1
            IsKey = false
IsForeignKey = false
IsRequired = false
            AppSpecificInfo = CN=Created_By::::
            IsRequiredServerBound = false
             [End]
             [Attribute]
           Name = Last_Update_Login
Type = Integer
Cardinality = 1
MaxLength = 1
            MaxLength - I
ISKey = false
IsForeignKey = false
IsRequired = false
AppSpecificInfo = CN=Last_Update_Login::::
            IsRequiredServerBound = false
             [End]
             [Attribute]
            Name = Last_Update_Date
Type = Date
            Cardinality = 1
            MaxLength = 1
            Iskey = false
IsForeignKey = false
IsRequired = false
AppSpecificInfo = CN=Last_Update_Date:::
IsRequiredServerBound = false
             [End]
             [Attribute]
            Name = Last_Updated_By
Type = Integer
            Cardinality = 1
MaxLength = 1
Iskey = false
IsForeignKey = false
IsRequired = false
            AppSpecificInfo = CN=Last_Updated_By::::
             IsRequiredServerBound = false
             [End]
             [Attribute]
           Name = ObjectEventId
Type = String
MaxLength = 255
IsKey = false
IsForeignKey = false
IsRequired = false
             IsRequiredServerBound = false
             [End]
             [Verb]
            Name = Create
            [End]
            [Verb]
Name = Delete
            [End]
             [Verb]
            Name = Retrieve
            [End]
            [Verb]
            Name = Update
            [End]
[BusinessObjectDefinition]
Name = ORACLEAPPS_Order_Retrieve
Version = 1.0.0
AppSpecificInfo = TN=oe_order_headers_v
            [Attribute]
            Name = Header ID
            Type = Integer
            Cardinality = 1
MaxLength = 1
            IsKey = true
IsForeignKey = false
IsRequired = false
AppSpecificInfo = CN=Header_ID::::
             IsRequiredServerBound = false
             [End]
             [Attribute]
            Name = Org_ID
```

```
Type = Integer
Cardinality = 1
MaxLength = 1
Iskey = false
IsForeignKey = false
IsRequired = false
AppSpecificInfo = CN=Org_ID::::
 IsRequiredServerBound = false
 [End]
 [Attribute]
Name = Order_Type_ID
Type = Integer
Cardinality = 1
MaxLength = 1
ISKey = false
IsForeignKey = false
IsRequired = false
 AppSpecificInfo = CN=Order_Type_ID::::
 IsRequiredServerBound = false
 [End]
[Attribute]
Name = Order_Number
Type = Integer
Cardinality = 1
MaxLength = 1
 IsKey = false
 IsForeignKey = false
IsRequired = false
 AppSpecificInfo = CN=Order_Number::::
 IsRequiredServerBound = false
 [End]
 [Attribute]
Name = Version_Number
Type = Integer
Cardinality = 1
MaxLength = 1
IsKey = false
IsForeignKey = false
IsRequired = false
 AppSpecificInfo = CN=Version Number::::
 IsRequiredServerBound = false
 [End]
 [Attribute]
 Name = Order_Source_ID
Type = Integer
Cardinality = 1
MaxLength = 1
IsKey = false
 IsForeignKey = false
IsRequired = false
 AppSpecificInfo = CN=Order Source ID::::
 IsRequiredServerBound = false
 [End]
 [Attribute]
Name = Source_Document_Type_ID
Type = Integer
Cardinality = 1
MaxLength = 1
 IsKey = false
 IsForeignKey = false
IsRequired = false
 AppSpecificInfo = CN=Source_Document_Type_ID::::
 IsRequiredServerBound = false
 [End]
 [Attribute]
Name = Source_Document_ID
Type = Integer
 Cardinality = 1
 MaxLength = 1
 IsKey = false
IsForeignKey = false
IsForeignKey = false
IsRequired = false
AppSpecificInfo = CN=Source_Document_ID::::
IsRequiredServerBound = false
 [End]
 [Attribute]
 Name = Ordered Date
 Type = Date
 Cardinality = 1
 MaxLength = 1
Iskey = false
IsForeignKey = false
IsRequired = false
AppSpecificInfo = CN=Ordered_Date::::
 IsRequiredServerBound = false
 [End]
 [Attribute]
 Name = Pricing_Date
```

```
Type = Date
Cardinality = 1
MaxLength = 1
Iskey = false
IsForeignKey = false
IsRequired = false
AppSpecificInfo = CN=Pricing_Date::::
 IsRequiredServerBound = false
 [End]
 [Attribute]
Name = Shipment_Priority_Code
Type = String
Cardinality = 1
MaxLength = 30
IsKey = false
IsForeignKey = false
 IsRequired = false
 AppSpecificInfo = CN=Shipment_Priority_Code::::
 IsRequiredServerBound = false
 [End]
[Attribute]
Name = Price_List_Id
Type = Integer
Cardinality = 1
MaxLength = 1
 IsKey = false
IsForeignKey = false
IsRequired = false
AppSpecificInfo = CN=Price_List_Id::::
 IsRequiredServerBound = false
 [End]
 [Attribute]
Name = Tax_Exempt_Flag
Type = String
Type - String
Cardinality = 1
MaxLength = 1
Iskey = false
IsForeignKey = false
IsRequired = false
AppSpecificInfo = CN=Tax_Exempt_Flag::::
IsRequiredServerBound = false
 [End]
 [Attribute]
Name = Tax_Exempt_Number
Type = String
Cardinality = 1
MaxLength = 80
IsKey = false
 IsForeignKey = false
IsRequired = false
 AppSpecificInfo = CN=Tax Exempt Number::::
 IsRequiredServerBound = false
 [End]
 [Attribute]
Name = Tax_Exempt_Reason_Code
Type = String
Cardinality = 1
MaxLength = 30
IsKey = false
 IsForeignKey = false
IsRequired = false
 AppSpecificInfo = CN=Tax_Exempt_Reason_Code::::
 IsRequiredServerBound = \overline{false}
 [End]
 [Attribute]
Name = Conversion_Rate
Type = Integer
 Cardinality = 1
 MaxLength = 1
 IsKey = false
IsForeignKey = false
IsRequired = false
AppSpecificInfo = CN=Conversion_Rate::::
 IsRequiredServerBound = false
 [End]
 [Attribute]
 Name = Conversion Rate Code
 Type = String
Cardinality = 1
MaxLength = 30
Iskey = false
IsForeignKey = false
IsRequired = false
AppSpecificInfo = CN=Conversion_Rate_Code::::
 IsRequiredServerBound = false
 [End]
 [Attribute]
Name = Transactional_Curr_Code
```

```
Type = String
Cardinality = 1
MaxLength = 3
Iskey = false
IsForeignKey = false
IsRequired = false
AppSpecificInfo = CN=Transactional_Curr_Code::::
 IsRequiredServerBound = false
 [Attribute]
Name = Agreement_ID
Type = Integer
Type = Integer
Cardinality = 1
MaxLength = 1
Iskey = false
IsForeignKey = false
IsRequired = false
AppSpecificInfo = CN=Agreement_ID::::
 IsRequiredServerBound = false
 [End]
[Attribute]
Name = Cust_PO_Number
Type = String
Cardinality = 1
MaxLength = 50
IsKey = false
IsForeignKey = false
IsRequired = false
AppSpecificInfo = CN=Cust_PO_Number::::
IsRequiredServerBound = false
 [End]
 [Attribute]
Name = Invoicing_Rule_ID
Type = Integer
Cardinality = 1
MaxLength = 1
Iskey = false
IsForeignKey = false
IsRequired = false
AppSpecificInfo = CN=Invoicing_Rule_ID::::
IsRequiredServerBound = false
 [End]
 [Attribute]
Name = Accounting_Rule_ID
Type = Integer
Cardinality = 1
MaxLength = 1
IsKey = false
IsForeignKey = false
IsRequired = false
AppSpecificInfo = CN=Accounting Rule ID::::
 IsRequiredServerBound = false
 [End]
 [Attribute]
Name = Payment_Term_ID
Type = Integer
Cardinality = 1
MaxLength = 1
IsKey = false
IsForeignKey = false
IsRequired = false
 AppSpecificInfo = CN=Payment_Term_ID::::
 IsRequiredServerBound = false
 [End]
 [Attribute]
Name = Shipping_Method_Code
Type = String
Cardinality = 1
MaxLength = 30
IsKey = false
IsForeignKey = false
IsRequired = false
AppSpecificInfo = CN=Shipping_Method_Code::::
IsRequiredServerBound = false
 [End]
 [Attribute]
Name = FOB POINT CODE
Type = String
Cardinality = 1
MaxLength = 30
MAXLENGIN - SO
ISKey = false
IsForeignKey = false
IsRequired = false
AppSpecificInfo = CN=FOB_POINT_CODE::::
 IsRequiredServerBound = \overline{false}
 [End]
 [Attribute]
Name = Freight_Terms_Code
```

```
Type = String
Cardinality = 1
MaxLength = 30
IsKey = false
IsForeignKey = false
IsRequired = false
 AppSpecificInfo = CN=Freight Terms Code::::
 IsRequiredServerBound = false
 [End]
 [Attribute]
Name = Sold_To_Org_ID
Type = Integer
Cardinality = 1
MaxLength = 1
IsKey = false
IsForeignKey = false
 IsRequired = false
 AppSpecificInfo = CN=Sold_To_Org_ID::::
 IsRequiredServerBound = false
 [End]
 [Attribute]
Name = Ship_From_Org_ID
Type = Integer
Cardinality = 1
MaxLength = 1
 IsKey = false
IsForeignKey = false
IsRequired = false
AppSpecificInfo = CN=Ship_From_Org_ID::::
 IsRequiredServerBound = false
 [End]
 [Attribute]
Name = Ship_To_Org_ID
Type = Integer
Iype = Integer
Cardinality = 1
MaxLength = 1
IsKey = false
IsForeignKey = false
IsRequired = false
AppSpecificInfo = CN=Ship_To_Org_ID::::
IsRequiredServerBound = false
 [End]
 [Attribute]
Name = Invoice_To_Org_ID
Type = Integer
Cardinality = 1
MaxLength = 1
IsKey = false
 IsForeignKey = false
IsRequired = false
 AppSpecificInfo = CN=Invoice To Org ID::::
 IsRequiredServerBound = false
 [End]
[End]
[Attribute]
Name = Sold_To_Contact_ID
Type = Integer
Cardinality = 1
MaxLength = 1
Iskey = false
IsForeignKey = false
IsRequired = false
 AppSpecificInfo = CN=Sold_To_Contact_ID::::
 IsRequiredServerBound = false
 [End]
 [Attribute]
Name = Ship_To_Contact_ID
Type = Integer
 Cardinality = 1
 MaxLength = 1
 IsKey = false
IsForeignKey = false
IsRequired = false
AppSpecificInfo = CN=Ship_To_Contact_ID::::
 IsRequiredServerBound = false
 [End]
 [Attribute]
 Name = Creation_Date
 Type = Date
 Cardinality = 1
MaxLength = 1
Iskey = false
IsForeignKey = false
IsRequired = false
AppSpecificInfo = CN=Creation_Date::::
 IsRequiredServerBound = false
 [End]
 [Attribute]
Name = Created_By
```

```
Type = Integer
Cardinality = 1
MaxLength = 1
IsKey = false
IsForeignKey = false
IsRequired = false
AppSpecificInfo = CN-Created_By::::
 IsRequiredServerBound = false
 [Attribute]
Tattributes

Name = Last_Update_Login

Type = Integer

Cardinality = 1

MaxLength = 1

ISKey = false

ISForeignKey = false

ISRequired = false
 AppSpecificInfo = CN=Last_Update_Login::::
 IsRequiredServerBound = false
 [End]
 [Attribute]
Name = Last_Update_Date
Type = Date
 Cardinality = 1
 MaxLength = 1
 IsKey = false
 IsForeignKey = false
IsRequired = false
 AppSpecificInfo = CN=Last_Update_Date::::
 IsRequiredServerBound = false
 [End]
 [Attribute]
Name = Last_Updated_By
Type = Integer
Cardinality = 1
MaxLength = 1
Iskey = false
IsForeignKey = false
IsRequired = false
AppSpecificInfo = CN=Last_Updated_By::::
 IsRequiredServerBound = false
 [End]
 [Attribute]
 Name = Context
Type = String
Cardinality = 1
MaxLength = 30
IsKey = false
 IsForeignKey = false
IsRequired = false
 AppSpecificInfo = CN=Context::::
 IsRequiredServerBound = false
 [End]
 [Attribute]
Name = Attribute1
Type = String
Cardinality = 1
MaxLength = 240
IsKey = false
 IsForeignKey = false
IsRequired = false
 AppSpecificInfo = CN=Attribute1::::
 IsRequiredServerBound = false
 [End]
[Attribute]
Name = Attribute2
Type = String
Cardinality = 1
MaxLength = 240
 IsKey = false
 IsForeignKey = false
IsRequired = false
AppSpecificInfo = CN=Attribute2::::
 IsRequiredServerBound = false
 [End]
 [Attribute]
 Name = Attribute3
 Type = String
Cardinality = 1
MaxLength = 240
maxLengtn = 240
IsKey = false
IsForeignKey = false
IsRequired = false
AppSpecificInfo = CN=Attribute3::::
 IsRequiredServerBound = false
 [End]
 [Attribute]
 Name = Attribute4
```

```
Type = String
Cardinality = 1
MaxLength = 240
IsKey = false
IsForeignKey = false
IsRequired = false
 AppSpecificInfo = CN=Attribute4::::
 IsRequiredServerBound = false
 [End]
 [Attribute]
Name = Attribute5
Type = String
Cardinality = 1
MaxLength = 240
IsKey = false
IsForeignKey = false
 IsRequired = false
 AppSpecificInfo = CN=Attribute5::::
 IsRequiredServerBound = false
 [End]
 [Attribute]
Name = source_Document_Type
Type = String
Cardinality = 1
MaxLength = 240
 IsKey = false
IsForeignKey = false
IsRequired = false
AppSpecificInfo = CN=source_Document_Type::::
 IsRequiredServerBound = false
 [End]
 [Attribute]
Name = Freight_Carrier_Code
Type = String
Cardinality = 1
MaxLength = 30
IsKey = false
IsForeignKey = false
IsRequired = false
AppSpecificInfo = CN=Freight_Carrier_Code::::
 IsRequiredServerBound = false
 [End]
 [Attribute]
Name = Customer_Number
Type = String
Cardinality = 1
MaxLength = 30
IsKey = false
 IsForeignKey = false
IsRequired = false
 AppSpecificInfo = CN=Customer Number::::
 IsRequiredServerBound = false
 [End]
 [Attribute]
Name = Order_Source
Type = String
Cardinality = 1
MaxLength = 240
IsKey = false
 IsForeignKey = false
IsRequired = false
 AppSpecificInfo = CN=Order_Source::::
 IsRequiredServerBound = false
 [End]
 [Attribute]
Name = Order_Type
Type = String
 Cardinality = 1
 MaxLength = 40
 IsKey = false
IsForeignKey = false
IsRequired = false
AppSpecificInfo = CN=Order_Type::::
 IsRequiredServerBound = false
 [End]
 [Attribute]
 Name = Agreement
 Type = String
Cardinality = 1
MaxLength = 240
MAXLengtn = 240
IsKey = false
IsForeignKey = false
IsRequired = false
AppSpecificInfo = CN=Agreement::::
 IsRequiredServerBound = false
 [End]
 [Attribute]
Name = Price_List
```

```
Type = String
Cardinality = 1
MaxLength = 240
Iskey = false
IsForeignKey = false
IsRequired = false
AppSpecificInfo = CN=Price_List::::
 IsRequiredServerBound = false
 [End]
 [Attribute]
Name = Converion_Type
Type = String
Type = String
Cardinality = 1
MaxLength = 30
IsKey = false
IsForeignKey = false
IsRequired = false
 AppSpecificInfo = CN=Converion_Type::::
 IsRequiredServerBound = false
 [End]
[Attribute]
Name = Accoutning_Rule
Type = String
Cardinality = 1
MaxLength = 30
IsKey = false
IsForeignKey = false
IsRequired = false
AppSpecificInfo = CN=Accoutning_Rule::::
IsRequiredServerBound = false
 [End]
 [Attribute]
Name = Invoicing_Rule
Type = String
Cardinality = 1
MaxLength = 30
IsKey = false
IsForeignKey = false
IsRequired = false
AppSpecificInfo = CN=Invoicing_Rule ::::
IsRequiredServerBound = false
 [End]
 [Attribute]
Name = Terms
Type = String
Cardinality = 1
MaxLength = 15
IsKey = false
IsForeignKey = false
IsRequired = false
AppSpecificInfo = CN=Terms::::
 IsRequiredServerBound = false
 [End]
 [Attribute]
Name = Sold_To
Type = String
Cardinality = 1
MaxLength = 255
IsKey = false
IsForeignKey = false
IsRequired = false
 AppSpecificInfo = CN=Sold_To::::
 IsRequiredServerBound = false
 [End]
 [Attribute]
Name = Sold_From
Type = String
Cardinality = 1
MaxLength = 3
IsKey = false
IsForeignKey = false
IsForeignKey = false
IsRequired = false
AppSpecificInfo = CN=Sold_From::::
IsRequiredServerBound = false
 [End]
 [Attribute]
Name = Ship From Location
Type = String
Cardinality = 1
MaxLength = 240
MAXLength - 240
IsKey = false
IsForeignKey = false
IsRequired = false
AppSpecificInfo = CN=Ship_From_Location::::
 IsRequiredServerBound = false
 [Attribute]
Name = Ship_From_Address1
```

```
Type = String
Cardinality = 1
MaxLength = 240
 IsKey = false
IsForeignKey = false
IsRequired = false
 AppSpecificInfo = CN=Ship From Address1::::
 IsRequiredServerBound = false
 [End]
 [Attribute]
Name = Ship_From_Address2
Type = String
Cardinality = 1
MaxLength = 240
IsKey = false
IsForeignKey = false
 IsRequired = false
 AppSpecificInfo = CN=Ship_From_Address2::::
 IsRequiredServerBound = false
 [End]
 [Attribute]
Name = Ship_From_Address3
Type = String
Cardinality = 1
MaxLength = 240
 IsKey = false
IsForeignKey = false
IsRequired = false
AppSpecificInfo = CN=Ship_From_Address3::::
 IsRequiredServerBound = false
 [End]
 [Attribute]
Name = Ship_To_Location
Type = String
Cardinality = 1
MaxLength = 40
IsKey = false
Iskey - Idise
IsForeignKey = false
IsRequired = false
AppSpecificInfo = CN=Ship_To_Location::::
IsRequiredServerBound = false
 [End]
 [Attribute]
Name = Ship_To_Address1
Type = String
Cardinality = 1
MaxLength = 240
IsKey = false
 IsForeignKey = false
IsRequired = false
 AppSpecificInfo = CN=Ship To Address1::::
 IsRequiredServerBound = \overline{false}
 [End]
 [Attribute]
Type = String
Cardinality = 1
MaxLength = 240
IsKey = false
 IsForeignKey = false
IsRequired = false
 AppSpecificInfo = CN=Ship_To_Address2::::
 IsRequiredServerBound = \overline{false}
 [End]
 [Attribute]
Name = Ship_To_Address3
Type = String
Cardinality = 1
MaxLength = 240
 IsKey = false
IsForeignKey = false
IsRequired = false
AppSpecificInfo = CN=Ship_To_Address3::::
 IsRequiredServerBound = false
 [End]
 [Attribute]
 Name = Invoice To
 Type = String
Cardinality = 1
MaxLength = 40
Iskey = false
IsForeignKey = false
IsRequired = false
AppSpecificInfo = CN=Invoice_To::::
 IsRequiredServerBound = false
 [End]
 [Attribute]
Name = Invoice_To_Location
```

```
Type = String
Cardinality = 1
MaxLength = 40
IsKey = false
IsForeignKey = false
IsRequired = false
AppSpecificInfo = CN=Invoice_To_Location::::
 IsRequiredServerBound = false
 [Attribute]
Name = Invoice_To_Address1
Type = String
Type = String
Cardinality = 1
MaxLength = 240
IsKey = false
IsForeignKey = false
IsRequired = false
 AppSpecificInfo = CN=Invoice_To_Address1::::
 IsRequiredServerBound = false
 [End]
[Attribute]
Name = Invoice_To_Address2
Type = String
Cardinality = 1
MaxLength = 240
IsKey = false
IsForeignKey = false
IsRequired = false
AppSpecificInfo = CN=Invoice_To_Address2::::
IsRequiredServerBound = false
 [End]
 [Attribute]
Name = Invoice_To_Address3
Type = String
Cardinality = 1
MaxLength = 240
IsKey = false
IsForeignKey = false
IsRequired = false
AppSpecificInfo = CN=Invoice_To_Address3::::
IsRequiredServerBound = false
 [End]
 [Attribute]
Name = Sold_To_Contact
Type = String
Cardinality = 1
MaxLength = 333
IsKey = false
IsForeignKey = false
IsRequired = false
AppSpecificInfo = CN=Sold To Contact::::
 IsRequiredServerBound = false
 [End]
 [Attribute]
Name = Ship_To_Contact
Type = String
Cardinality = 1
MaxLength = 333
IsKey = false
IsForeignKey = false
IsRequired = false
 AppSpecificInfo = CN=Ship_To_Contact::::
 IsRequiredServerBound = \overline{false}
 [End]
 [Attribute]
Name = Salesrep_ID
Type = Integer
Cardinality = 1
MaxLength = 1
IsKey = false
IsForeignKey = false
IsRequired = false
AppSpecificInfo = CN=Salesrep_ID::::
IsRequiredServerBound = false
 [End]
 [Attribute]
Name = Order Date Type Code
Type = String
Cardinality = 1
MaxLength = 30
Iskey = false
IsForeignKey = false
IsRequired = false
AppSpecificInfo = CN=Order_Date_Type_Code::::
 IsRequiredServerBound = false
 [End]
 [Attribute]
Name = Payment_Type_Code
```

```
Type = String
Cardinality = 1
MaxLength = 30
IsKey = false
IsForeignKey = false
IsRequired = false
AppSpecificInfo = CN=Payment Type Code::::
IsRequiredServerBound = false
[End]
[Attribute]
Name = Payment_Amount
Type = Integer
Cardinality = 1
MaxLength = 1
IsKey = false
IsForeignKey = false
IsRequired = false
AppSpecificInfo = CN=Payment_Amount::::
IsRequiredServerBound = false
[End]
[Attribute]
Name = Check_Number
Type = String
Cardinality = 1
MaxLength = 50
IsKey = false
IsForeignKey = false
IsRequired = false
AppSpecificInfo = CN=Check_Number::::
IsRequiredServerBound = false
[End]
[Attribute]
Name = Credit_card_Code
Type = String
Cardinality = 1
MaxLength = 80
IsKey = false
IsForeignKey = false
IsRequired = false
AppSpecificInfo = CN=Credit card Code::::
IsRequiredServerBound = false
[End]
[Attribute]
Name = CreditCard_Holder_Name
Type = String
Cardinality = 1
MaxLength = 80
IsKey = false
IsForeignKey = false
IsRequired = false
AppSpecificInfo = CN=CreditCard Holder Name::::
IsRequiredServerBound = false
[End]
[Attribute]
Name = Credit_Card_Number
Type = String
Cardinality = 1
MaxLength = 80
IsKey = false
IsForeignKey = false
IsRequired = false
AppSpecificInfo = CN=Credit_Card_Number::::
IsRequiredServerBound = false
[End]
[Attribute]
Name = Booked_Date
Type = Date
Cardinality = 1
MaxLength = 1
IsKey = false
IsForeignKey = false
IsRequired = false
AppSpecificInfo = CN=Booked_Date::::
IsRequiredServerBound = false
[End]
[Attribute]
Name = Shipping_Instructions
Type = String
Cardinality = 1
MaxLength = 2000
MAXLength - 2000
ISKey = false
IsForeignKey = false
IsRequired = false
AppSpecificInfo = CN=Shipping_Instructions::::
IsRequiredServerBound = false
[End]
 [Attribute]
Name = Packing_Instructions
```

```
Type = String
Cardinality = 1
MaxLength = 2000
Iskey = false
IsForeignKey = false
IsRequired = false
AppSpecificInfo = CN=Packing_Instructions::::
 IsRequiredServerBound = false
 [Attribute]
Name = Order_Category_Code
Type = String
Type = String
Cardinality = 1
MaxLength = 30
IsKey = false
IsForeignKey = false
IsRequired = false
 AppSpecificInfo = CN=Order_Category_Code::::
 IsRequiredServerBound = false
 [End]
[Attribute]
Name = Sales_Channel_Code
Type = String
Cardinality = 1
MaxLength = 30
IsKey = false
IsForeignKey = false
IsRequired = false
AppSpecificInfo = CN=Sales_Channel_Code::::
 IsRequiredServerBound = false
 [End]
 [Attribute]
Name = ORACLEAPPS_Order_Line_BO
Type = ORACLEAPPS_Order_Line_BO
ContainedObjectVersion = 1.0.0
Relationship = Containment
Cardinality = n
MaxLength = 1
IsKey = false
IsForeignKey = false
IsRequired = false
 IsRequiredServerBound = false
 [End]
 [Attribute]
Name = ORACLEAPPS_Order_PriceAdj_BO
Type = ORACLEAPPS_Order_PriceAdj_BO
ContainedObjectVersion = 1.0.0
Relationship = Containment
Cardinality = n
MaxLength = 1
IsKey = false
IsForeignKey = false
IsRequired = false
 IsRequiredServerBound = false
 [End]
 [Attribute]
Name = ORACLEAPPS_Order_PriceAtts_B0
Type = ORACLEAPPS_Order_PriceAtts_B0
ContainedObjectVersion = 1.0.0
Relationship = Containment
Cardinality = n
MaxLength = 1
IsKey = false
IsForeignKey = false
IsRequired = false
 IsRequiredServerBound = false
 [End]
 [Attribute]
Name = ORACLEAPPS_Order_SalesCredit_B0
Type = ORACLEAPPS_Order_SalesCredit_B0
ContainedObjectVersion = 1.0.0
Relationship = Containment
Cardinality = n
MaxLength = 1
IsKey = false
IsForeignKey = false
IsRequired = false
 IsRequiredServerBound = false
 [End]
 [Attribute]
Name = ObjectEventId
Type = String
MaxLength = 255
IsKey = false
IsForeignKey = false
IsRequired = false
 IsRequiredServerBound = false
```

```
[Verb]
Name = Create
[End]

[Verb]
Name = Delete
[End]

[Verb]
Name = Retrieve
[End]

[Verb]
Name = Update
[End]
```

### CW\_CUSTOMER\_INTERFACE

Procedure to call an Oracle Application Submit\_Request from a Oracle\_Customer Business Object:

This procedure creates a concurrent request and imports customer information from the interface table. Oracle Application Log and Out files are in their respective directories. The user can view the Log and Out files with the View Request (log/out) option.

```
Create Or Replace Procedure Cw_Customer_Interface(pUserid Number, pResId Number,
pApplication_id Number) Is
v_reqid number;
v_retval boolean;
begin
    v_retval:=FND_REQUEST.SET_MODE(DB_TRIGGER => TRUE);
    v_retval:=FND_REQUEST.SET_OPTIONS(IMPLICIT => 'ERROR');
    fnd_global.APPS_INITIALIZE(pUserid, pResId, PApplication_Id);
    v_reqid := Fnd_Request.Submit_request('AR', 'RACUST', '', sysdate, FALSE);
    if v_reqid=0 then
        raise_application_error(-20160, FND_MESSAGE.GET);
end if;
end:
```

## CW\_ITEM\_INTERFACE

Procedure to call an Oracle Application Submit\_Request from a Oracle\_Customer Business Object:

This procedure creates a concurrent request and imports customer information from the interface table. Oracle Application Log and Out files are in their respective directories. The user can view the Log and Out files with the View Request (log/out) option.

```
Create Or Replace Procedure Cw_Item_Interface(pUserid Number, pResId Number,
pApplication_id Number, pOrgId Number, pAllOrg Number, pCreateUpdate Varchar2, pProcess_Id Number) Is
v_reqid number;
v_retval boolean;
v_Create_Update number;
beain
   v retval:=FND REQUEST.SET MODE(DB TRIGGER => TRUE);
   v_retval:=FND_REQUEST.SET_OPTIONS(IMPLICIT => 'ERROR');
    fnd_global.APPS_INITIALIZE(pUserid, pResId, pApplication_Id);
           Input Parameters
         - Oranization ID
          - All Organization (Yes/No)
         - Validate Items (Yes/No)
            - Process Items (Yes/No)
          - Delete Processed rows (Yes/No)
           - Process Set
          - CREATE/UPDATE Record (1/2)
       If pCreateUpdate = 'CREATE' Then
                 v_Create_Update := 1;
       End If:
```

### CW PUBLIC API PROCESS ORDER

The procedure CW\_PUBLIC\_API\_PROCESS\_ORDER calls the procedure DELETE PROCESSED RECORD:

```
Create Or Replace Procedure Cw_Public_API_Process_Order (pOrder_Number Number)
p api version number
                                       NUMBER;
p init msg list
                                       VARCHAR2 (1000);
l init msg list
                                       VARCHAR2 (1000);
p_return_values
                                       VARCHAR2 (1000);
l_return_values
                                       VARCHAR2 (1000);
p action commit
                                       VARCHAR2 (1000);
1_action_commit
                                       VARCHAR2 (1000);
                                       VARCHAR2 (1000);
1 return status
                                       NUMBER;
1_msg_count
                                       VARCHAR2 (1000);
1 msg data
1 header rec
                                       OE ORDER PUB. Header Rec Type;
l old header rec
                                       OE ORDER_PUB.Header_Rec_Type;
1_header_val_rec
                                       OE_ORDER_PUB.Header_Val_Rec_Type;
1_old_header_val_rec
                                       OE_ORDER_PUB.Header_Val_Rec_Type;
                                       OE_ORDER_PUB.Header_Adj_Tbl_Type;
OE_ORDER_PUB.Header_Adj_Tbl_Type;
1 Header_Adj_tb1
l_old_Header_Adj_tbl
                                       OE_ORDER_PUB.Header_Adj_Val_Tbl_Type;
l Header Adj val tbl
l old Header Adj val tbl
                                       OE ORDER PUB. Header Adj Val Tbl Type;
                                       OE ORDER PUB. Header Price Att Tbl Type;
1 Header price Att tbl
l old Header Price Att tbl
                                       OE ORDER PUB. Header Price Att Tbl Type;
1_Header_Adj_Att_tbl
                                       OE_ORDER_PUB.Header_Adj_Att_Tb1_Type;
1_old_Header_Adj_Att_tbl
                                       OE_ORDER_PUB.Header_Adj_Att_Tbl_Type;
                                       OE_ORDER_PUB.Header_Adj_Assoc_Tb1_Type;
1_Header_Adj_Assoc_tbl
                                      OE_ORDER_PUB.Header_Adj_Assoc_Tbl_Type;
OE_ORDER_PUB.Header_Scredit_Tbl_Type;
OE_ORDER_PUB.Header_Scredit_Tbl_Type;
l old Header Adj Assoc tbl
1 Header Scredit tbl
1_old_Header_Scredit_tbl
1_Header_Scredit_val_tbl
                                       OE_ORDER_PUB.Header_Scredit_Val_Tbl_Type;
                                       OE ORDER PUB.Header Scredit_Val_Tbl_Type;
1_old_Header_Scredit_val_tbl
l line tbl
                                       OE ORDER PUB. Line Tbl Type;
l old line tbl
                                       OE ORDER PUB. Line Tbl Type;
                                       OE_ORDER_PUB.Line_Val_Tbl_Type;
l_line_val_tbl
l_old_line_val_tbl
                                       OE_ORDER_PUB.Line_Val_Tbl_Type;
                                       OE_ORDER_PUB.Line_Adj_Tbl_Type;
OE_ORDER_PUB.Line_Adj_Tbl_Type;
l_Line_Adj_tbl
l old Line Adj tbl
                                       OE ORDER PUB. Line Adj Val Tbl Type;
l Line Adj val tbl
                                       OE_ORDER_PUB.Line_Adj_Val_Tbl_Type;
l_old_Line_Adj_val_tbl
                                       OE ORDER PUB. Line Price Att Tbl Type;
l Line price Att tbl
1 old Line Price Att tbl
                                       OE ORDER PUB.Line Price Att Tbl Type;
                                       OE ORDER_PUB.Line_Adj_Att_Tb1_Type;
l_Line_Adj_Att_tbl
                                       OE ORDER_PUB.Line_Adj_Att_Tb1_Type;
l old Line Adj Att tbl
1_Line_Adj_Assoc_tb1
                                         OE_ORDER_PUB.Line_Adj_Assoc_Tb1_Type;
l_old_Line_Adj_Assoc tbl
                                         OE_ORDER_PUB.Line_Adj_Assoc_Tb1_Type;
l Line Scredit tbl
                                       OE ORDER PUB.Line Scredit Tbl Type;
                                       OE ORDER PUB. Line Scredit Tbl Type;
1 old Line Scredit tbl
1 Line_Scredit_val_tbl
                                       OE_ORDER_PUB.Line_Scredit_Val_Tbl_Type;
l old Line_Scredit_val_tbl
                                       OE ORDER PUB. Line Scredit Val Tbl Type;
1 Lot Serial tbl
                                       OE ORDER PUB.Lot Serial Tbl Type;
                                       OE ORDER_PUB.Lot_Serial_Tbl_Type;
l old Lot Serial tbl
                                       OE_ORDER_PUB.Lot_Serial_Val_Tbl_Type;
l_Lot_Serial_val_tbl
```

```
l old Lot Serial val tbl
                                     OE ORDER PUB.Lot Serial Val Tbl Type;
l action request tbl
                                       OE ORDER PUB. Request Tbl Type;
                                     VARCHAR2 (1000);
x_return_status
x_msg_count
                                     NUMBER;
x msg data
                                     VARCHAR2 (1000);
x header rec
                                     OE ORDER PUB. Header Rec Type;
                                     OE ORDER PUB.Header_Val_Rec_Type;
x header val rec
                                     OE_ORDER_PUB.Header_Adj_Tb1_Type;
x_Header_Adj_tbl
x_Header_Adj_val_tbl
                                     OE_ORDER_PUB.Header_Adj_Val_Tbl_Type;
                                     OE_ORDER_PUB.Header_Price_Att_Tbl_Type;
OE_ORDER_PUB.Header_Adj_Att_Tbl_Type;
x_Header_price_Att_tbl
x Header Adj Att tbl
x Header Adj Assoc tbl
                                       OE_ORDER_PUB.Header_Adj_Assoc_Tb1_Type;
                                     OE_ORDER_PUB.Header_Scredit_Tb1_Type;
x_Header_Scredit_tbl
x Header Scredit val tbl
                                     OE ORDER PUB. Header Scredit Val Tbl Type;
x line tbl
                                     OE ORDER PUB.Line Tbl Type;
                                     OE ORDER_PUB.Line_Val_Tbl_Type;
x_line_val_tbl
                                     OE_ORDER_PUB.Line_Adj_Tb1_Type;
x_Line_Adj_tbl
x_Line_Adj_val_tbl
                                     OE_ORDER_PUB.Line_Adj_Val_Tbl_Type;
                                     OE_ORDER_PUB.Line_Price_Att_Tbl_Type;
x_Line_price_Att_tbl
                                     OE ORDER PUB.Line Adj Att Tbl Type;
x Line Adj Att tbl
                                       OE ORDER PUB. Line Adj Assoc Tbl Type;
x_Line_Adj_Assoc_tbl
x_Line_Scredit_tbl
                                     OE_ORDER_PUB.Line_Scredit_Tbl_Type;
                                     OE ORDER PUB.Line Scredit Val Tbl Type;
x Line Scredit val tbl
x Lot Serial tbl
                                     OE ORDER PUB.Lot Serial Tbl Type;
x Lot Serial val tbl
                                     OE_ORDER_PUB.Lot_Serial_Val_Tbl_Type;
x_action_request_tbl
                                       OE_ORDER_PUB.Request_Tb1_Type;
-- Sales Credit and Price Adjustments can be for Header as Well as Lines,
-- When Line Id is specified along with Header Id
-- the Record is For LINES other wise for HEADER.
-- User ID Is required for giving call to Fnd Global.apps Initialize
-- But CW User for each customer can have different Userid
   So Instead of Defining UserID,
-- Define UserName Varchar2(30)
   and a Select statement such as Select User Id Into pUserId From Fnd User Where
-- Upper(UserName) = User Name
-- Define pUserId aLocal Variable of Type Number and Use it
-- In Fnd Global.apps Initialize Call.
--
Cursor
          w Oe Order Headers All Is
    Select
    From
             OE HEADERS IFACE ALL
    Where
              Orig Sys Document Ref=pOrder Number;
Cursor
          w_Oe_Price_Adjustments Is
    Select
             OE PRICE ADJS IFACE ALL
    From
    Where
              Orig_Sys_Document_Ref=pOrder_Number;
Cursor
          w_Oe_Sales_Credits Is
    Select
    From
             OE CREDITS IFACE ALL
              Orig Sys Document Ref=pOrder Number;
    Where
Cursor
          w Oe Order Lines All Is
    Select
    From
             OE LINES IFACE ALL
    Where
              Orig_Sys_Document_Ref=pOrder_Number;
Cursor
          w_Oe_Lot_Serial_Numbers Is
    Select
             OE_LOTSERIALS_IFACE_ALL
    From
```

```
Where
              Orig Sys Document Ref=pOrder Number;
Cursor
          w Oe Price Adj Attribs Is
    Select
              OE_PRICE_ATTS_IFACE_ALL
    From
    Where
              Orig_Sys_Document_Ref=pOrder_Number;
                                w Oe Order Headers All%ROWTYPE;
Cw Oe Order Headers All Rec
Cw_Oe_Price_Adjustments_Rec
                                w_Oe_Price_Adjustments%ROWTYPE;
Cw_Oe_Sales_Credits_Rec
                            w Oe Sales Credits%ROWTYPE;
                              w Oe Order Lines All%ROWTYPE;
Cw Oe Order Lines All Rec
Cw Oe Lot Serial Numbers Rec
                                w Oe Lot Serial Numbers%ROWTYPE;
Cw Oe Price Adj Attribs Rec
                                w_Oe_Price_Adj_Attribs%ROWTYPE;
     Number;
BEGIN
If w Oe Order Headers All%ISOPEN Then
    CLOSE w_Oe_Order_Headers_All;
        End If;
OPEN w Oe Order Headers All;
L00P
    FETCH w Oe Order Headers All
                                     INTO
                                              Cw Oe Order Headers All Rec;
    EXIT WHEN w Oe Order Headers All%NOTFOUND;
    1_header_rec := OE_ORDER_PUB.G_MISS_HEADER_REC;
    If Cw Oe Order Headers All Rec.Accounting Rule Id Is Not Null Then
          1 header rec.ACCOUNTING RULE ID
                := Cw_Oe_Order_Headers_All_Rec.Accounting_Rule_Id;
    Fnd If:
    If Cw Oe Order Headers All Rec. Agreement Id Is Not Null Then
          1 header rec.AGREEMENT ID
                := Cw Oe Order Headers All Rec.Agreement Id;
    End If;
    If Cw Oe Order Headers All Rec.CONTEXT Is Not Null Then
          1 header rec.CONTEXT := Cw Oe Order Headers All Rec.CONTEXT;
    End If;
    If Cw Oe Order Headers All Rec.ATTRIBUTE1 Is Not Null Then
          1 header rec.ATTRIBUTE1 := Cw Oe Order Headers All Rec.ATTRIBUTE1;
    End If;
    If Cw Oe Order Headers All Rec.ATTRIBUTE2 Is Not Null Then
          1 header rec.ATTRIBUTE2 := Cw Oe Order Headers All Rec.ATTRIBUTE2;
   End If;
    If Cw Oe Order Headers All Rec.ATTRIBUTE3 Is Not Null Then
          1_header_rec.ATTRIBUTE3 := Cw_Oe_Order_Headers_All_Rec.ATTRIBUTE3;
    End If;
    If Cw Oe Order Headers All Rec.ATTRIBUTE4 Is Not Null Then
          1_header_rec.ATTRIBUTE4 := Cw_Oe_Order_Headers_All_Rec.ATTRIBUTE4;
    End If;
    If Cw_Oe_Order_Headers_All_Rec.ATTRIBUTE5 Is Not Null Then
          1_header_rec.ATTRIBUTE5:= Cw_Oe_Order_Headers_All_Rec.ATTRIBUTE5;
   End If;
    If Cw Oe Order Headers All Rec.CANCELLED FLAG Is Not Null Then
             1 header rec.CANCELLED FLAG
                := Cw Oe Order Headers All Rec.CANCELLED FLAG;
    End If;
    If Cw_Oe_Order_Headers_All_Rec.Conversion_Rate Is Not Null Then
          1 header rec.CONVERSION RATE
                := Cw Oe Order Headers All Rec.Conversion Rate;
    End If;
    If Cw_Oe_Order_Headers_All_Rec.Conversion_Type_code Is Not NUll Then
          1_header_rec.CONVERSION_TYPE_CODE
                := Cw Oe Order Headers All Rec.Conversion Type code;
    End If;
    If Cw Oe Order Headers All Rec.Conversion Rate Date Is Not Null Then
```

```
1 header rec.CONVERSION RATE DATE
            := Cw Oe Order Headers All Rec.Conversion Rate Date;
End If;
If Cw_Oe_Order_Headers_All_Rec.CREATION_DATE Is Not Null Then
      1_header_rec.CREATION DATE
            := Cw Oe Order Headers All Rec.CREATION DATE;
End If;
If Cw Oe Order Headers All Rec.CREATED BY Is Not Null Then
    T_header_rec.CREATED_BY := Cw_Oe_Order_Headers_All_Rec.CREATED_BY;
End If;
If Cw Oe Order Headers All Rec.Customer Po Number Is Not Null Then
      1 header rec.CUST PO NUMBER
      := Cw_Oe_Order_Headers_All_Rec.Customer_Po_Number;
End If;
If Cw Oe Order Headers All Rec.DELIVER TO CONTACT ID Is Not Null Then
     1 header rec.DELIVER TO CONTACT ID
     := Cw_Oe_Order_Headers_All_Rec.DELIVER_TO_CONTACT ID;
End If;
If Cw_0e_0rder_Headers_All_Rec.Deliver_To_0rg_Id Is Not Null Then
      1_header_rec.DELIVER_TO_ORG_ID
      := Cw Oe Order Headers All Rec.Deliver To Org Id;
End If:
If Cw_Oe_Order_Headers_All_Rec.Demand_class_code Is Not Null Then
      1 header rec.DEMAND CLASS CODE
      := Cw Oe Order Headers All Rec.Demand class code;
End If;
If Cw_Oe_Order_Headers_All_Rec.earliest_SCHEDULE_LIMIT Is Not Null Then
     1 header rec.earliest SCHEDULE LIMIT
    := Cw_Oe_Order_Headers_All_Rec.earliest_SCHEDULE_LIMIT;
End If;
If Cw Oe Order Headers All Rec.Fob Point Code Is Not Null Then
     1 header rec.FOB POINT CODE
     := Cw_Oe_Order_Headers_All_Rec.Fob_Point_Code;
End If:
If Cw_Oe_Order_Headers_All_Rec.Freight_Terms_Code Is Not Null Then
     1_header_rec.FREIGHT_TERMS_CODE
     := Cw_Oe_Order_Headers_All_Rec.Freight_Terms_Code;
End If;
If Cw Oe Order Headers All Rec.Header Id Is Not Null Then
    l_header_rec.Header_ID := Cw_Oe_Order_Headers_All_Rec.Header_Id;
End If:
If Cw Oe Order Headers All Rec. Invoice To Contact Id Is Not Null Then
     1 header rec.INVOICE TO CONTACT ID
     := Cw Oe Order Headers All Rec.Invoice To Contact Id;
End If;
If Cw_Oe_Order_Headers_All_Rec.Invoice_To_Org_Id Is Not Null Then
    1 header rec.INVOICE TO ORG ID
    := Cw_Oe_Order_Headers_All_Rec.Invoice_To_Org_Id;
    End If;
If Cw_Oe_Order_Headers_All_Rec.Invoicing_Rule_Id Is Not Null Then
    1 header rec.INVOICING RULE ID
        := Cw_Oe_Order_Headers_All_Rec.Invoicing_Rule_Id;
End If;
If Cw Oe Order Headers All Rec.LAST UPDATE DATE Is Not Null Then
      1 header rec.LAST UPDATE DATE
       := Cw Oe Order Headers All Rec.LAST UPDATE DATE;
If Cw_Oe_Order_Headers_All_Rec.LAST_UPDATED_BY Is Not Null Then
      1_header_rec.LAST_UPDATED_BY
      := Cw_Oe_Order_Headers_All_Rec.LAST_UPDATED_BY;
If Cw Oe Order Headers All Rec.LAST UPDATE LOGIN Is Not Null Then
     1_header_rec.LAST_UPDATE_LOGIN
      := Cw_Oe_Order_Headers_All_Rec.LAST_UPDATE_LOGIN;
End If;
If Cw Oe Order Headers All Rec.LATEST SCHEDULE LIMIT Is Not Null Then
      1 header rec.LATEST SCHEDULE LIMIT
```

```
:= Cw Oe Order Headers All Rec.LATEST SCHEDULE LIMIT;
End If;
If Cw Oe Order Headers All Rec.Ordered Date Is Not Null Then
    1_header_rec.ORDERED_DATE := Cw_Oe_Order_Headers_All_Rec.Ordered_Date;
End If;
If Cw Oe Order Headers All Rec.ORDER DATE TYPE CODE Is Not Null Then
    1 header rec.ORDER DATE TYPE CODE
        := Cw Oe Order Headers All Rec.ORDER DATE TYPE CODE;
End If;
If Cw_Oe_Order_Headers_All_Rec.Order_Number Is Not Null Then
    1 header rec.ORDER NUMBER := Cw Oe Order Headers All Rec.Order Number;
End If;
If Cw Oe Order Headers All Rec.Order Type Id Is Not Null Then
    1_header_rec.ORDER_TYPE_ID := Cw_Oe_Order_Headers_All_Rec.Order_Type_Id;
End If;
If Cw Oe Order Headers All Rec.Order Source Id Is Not Null Then
    l_header_rec.ORDER_SOURCE_ID := Cw_Oe_Order_Headers_All_Rec.Order_Source_Id;
End If;
If Cw Oe_Order_Headers_All_Rec.Orig_Sys_Document_Ref Is Not Null Then
    l_header_rec.ORIG_SYS_DOCUMENT_REF
           := Cw Oe Order Headers All Rec.Orig Sys Document Ref;
End If;
If Cw Oe Order Headers All Rec.Payment Term Id Is Not Null Then
    1 header rec.PAYMENT TERM ID := Cw Oe Order Headers All Rec.Payment Term Id;
End If:
If Cw Oe\_Order\_Headers\_All\_Rec.Price\_List\_Id Is Not Null Then
     1_header_rec.PRICE_LIST_ID := Cw_Oe_Order_Headers_All_Rec.Price_List_Id;
End If;
If Cw Oe Order Headers All Rec.Ordered Date Is Not Null Then
    1 header rec.PRICING DATE := Cw Oe Order Headers All Rec.Ordered Date;
End If;
If Cw Oe Order Headers All Rec.PROGRAM APPLICATION ID Is Not Null Then
    l_header_rec.PROGRAM APPLICATION ID
        := Cw Oe Order Headers All Rec.PROGRAM APPLICATION ID;
End If;
If Cw_Oe_Order_Headers_All_Rec.PROGRAM_ID Is Not Null Then
    1_header_rec.PROGRAM_ID := Cw_Oe_Order_Headers_All_Rec.PROGRAM_ID;
End If;
If Cw Oe Order Headers All Rec.PROGRAM UPDATE DATE Is Not Null Then
    1 header rec.PROGRAM UPDATE DATE
        := Cw_Oe_Order_Headers_All_Rec.PROGRAM_UPDATE_DATE;
If Cw Oe Order Headers All Rec.REQUEST ID IS Not Null Then
    1 header rec.REQUEST ID := Cw Oe Order Headers All Rec.REQUEST ID;
End If;
If Cw Oe Order Headers All Rec.REQUEST DATE IS Not Null Then
      1_header_rec.REQUEST_DATE := Cw_0e_Order_Headers_All_Rec.REQUEST_DATE;
End If;
If Cw Oe Order Headers All Rec.SALESREP ID Is Not Null Then
      1_header_rec.SALESREP_ID := Cw_Oe_Order_Headers_All_Rec.SALESREP_ID;
End If;
If Cw Oe Order Headers_All_Rec.SALES_CHANNEL_CODE Is Not Null Then
     1_header_rec.SALES_CHANNEL_CODE
         := Cw Oe Order Headers All Rec.SALES CHANNEL CODE;
End If:
If Cw Oe Order_Headers_All_Rec.Shipment_Priority_Code Is Not Null Then
    1 header rec.SHIPMENT PRIORITY CODE
        := Cw Oe Order Headers All Rec.Shipment Priority Code;
If Cw Oe Order Headers All Rec. Shipping Method Code Is Not Null Then
    1 header rec.SHIPPING METHOD CODE
        := Cw Oe Order Headers All Rec.Shipping Method Code;
End If;
If Cw_Oe_Order_Headers_All_Rec.Sold_To_Org_Id Is Not Null Then
    l_header_rec.SOLD_TO_ORG_ID := Cw_Oe_Order_Headers_All_Rec.Sold_To_Org_Id;
End If;
If Cw Oe Order Headers All Rec.Tax Exempt Flag Is Not Null Then
```

```
1 header rec.TAX EXEMPT FLAG
       := Cw Oe Order Headers All Rec.Tax Exempt Flag;
End If;
If Cw_Oe_Order_Headers_All_Rec.Tax_Exempt_Number Is Not Null Then
    1_header_rec.TAX_EXEMPT NUMBER
           := Cw_Oe_Order_Headers_All_Rec.Tax_Exempt_Number;
End If;
If Cw Oe Order Headers All Rec.Tax Exempt Reason Code Is Not Null Then
    1_header_rec.TAX_EXEMPT_REASON_CODE
       := Cw_0e_Order_Headers_All_Rec.Tax_Exempt_Reason_Code;
If Cw Oe Order Headers All Rec. Transactional Curr Code Is Not Null Then
    1_header_rec.TRANSACTIONAL_CURR_CODE
           := Cw_Oe_Order_Headers_All_Rec.Transactional_Curr_Code;
If Cw_Oe_Order_Headers_All_Rec.Operation_Code Is Not Null Then
      1_header_rec.Operation := Cw_Oe_Order_Headers_All_Rec.Operation_Code;
End If;
If Cw Oe Order Headers All Rec.PAYMENT TYPE CODE Is Not Null Then
    1_header_rec.PAYMENT_TYPE_CODE
          := Cw Oe Order Headers All Rec.PAYMENT TYPE CODE;
End If;
If Cw_Oe_Order_Headers_All_Rec.PAYMENT_AMOUNT Is Not Null Then
      1 header rec.PAYMENT AMOUNT
          := Cw Oe Order Headers All Rec.PAYMENT AMOUNT;
End If;
If Cw_Oe_Order_Headers_All_Rec.CHECK_NUMBER Is Not Null Then
    1_header_rec.CHECK_NUMBER := Cw_Oe_Order_Headers_All_Rec.CHECK_NUMBER;
End If;
If Cw_Oe_Order_Headers_All_Rec.CREDIT_CARD_CODE Is Not Null Then
    1_header_rec.CREDIT_CARD_CODE
           := Cw_Oe_Order_Headers_All_Rec.CREDIT_CARD_CODE;
End If;
If Cw Oe Order Headers All Rec.CREDIT CARD HOLDER NAME Is Not Null Then
    1 header rec.CREDIT CARD HOLDER NAME
        := Cw_Oe_Order_Headers_All_Rec.CREDIT_CARD_HOLDER_NAME;
End If;
If Cw Oe Order Headers All_Rec.CREDIT_CARD_NUMBER Is Not Null Then
     1 header rec.CREDIT CARD NUMBER
         := Cw Oe Order Headers All Rec.CREDIT CARD NUMBER;
End If;
If Cw Oe Order Headers All Rec.CREDIT CARD EXPIRATION DATE Is Not Null Then
    1 header rec.CREDIT CARD EXPIRATION DATE
        := Cw Oe Order Headers All Rec.CREDIT CARD EXPIRATION DATE;
End If:
If Cw Oe Order Headers All Rec.CUSTOMER PAYMENT TERM ID Is Not Null Then
    1 header rec.CUSTOMER PAYMENT TERM ID
         := Cw Oe Order Headers All Rec.CUSTOMER PAYMENT TERM ID;
End If;
If Cw Oe_Order_Headers_All_Rec.SHIPPING_INSTRUCTIONS Is Not Null Then
    1 header rec.SHIPPING INSTRUCTIONS
           := Cw_Oe_Order_Headers_All_Rec.SHIPPING_INSTRUCTIONS;
End If;
If Cw Oe Order Headers All Rec.PACKING INSTRUCTIONS Is Not Null Then
    1 header rec.PACKING INSTRUCTIONS
       := Cw_Oe_Order_Headers_All_Rec.PACKING_INSTRUCTIONS;
If Cw_Oe_Order_Headers_All_Rec.Ship_Tolerance_above Is Not Null Then
    1 header_rec.SHIP_TOLERANCE_ABOVE
        := Cw_Oe_Order_Headers_All_Rec.Ship_Tolerance_above;
If Cw Oe Order Headers All Rec.Ship Tolerance Below Is Not Null Then
    1_header_rec.SHIP_TOLERANCE_BELOW
       := Cw_Oe_Order_Headers_All_Rec.Ship_Tolerance_Below;
End If;
If Cw Oe Order Headers All Rec.Tax Point Code Is Not Null Then
    1 header rec.TAX POINT CODE
```

```
:= Cw Oe Order Headers All Rec.Tax Point Code;
End If;
If Cw Oe Order Headers All Rec.Sold From Org Id Is Not Null Then
    1_header_rec.SOLD_FROM_ORG_ID
        := Cw Oe Order Headers All Rec.Sold From Org Id;
If Cw Oe Order Headers All Rec. Ship From Org Id Is Not Null Then
    1 header rec.SHIP FROM ORG ID
        := Cw_Oe_Order_Headers_All_Rec.Ship_From_Org_Id;
End If;
If Cw Oe Order Headers All Rec.Ship To Org Id Is Not Null Then
    1 header rec.SHIP TO ORG ID
        := Cw_Oe_Order_Headers_All_Rec.Ship_To_Org_Id;
End If;
If Cw_Oe_Order_Headers_All_Rec.Sold_To_Contact_Id Is Not Null Then
     1 header rec.SOLD TO CONTACT ID
        := Cw_Oe_Order_Headers_All_Rec.Sold_To_Contact_Id;
End If;
If Cw_Oe_Order_Headers_All_Rec.Ship_To_Contact_Id Is Not Null Then
    1_header_rec.SHIP_TO_CONTACT_ID
        := Cw Oe Order Headers All Rec.Ship To Contact Id;
End If;
If Cw Oe Order Headers All Rec.RETURN REASON CODE Is Not Null Then
    1 header rec.RETURN REASON CODE
        := Cw Oe Order Headers All Rec.RETURN REASON CODE;
End If;
FND Loop:
CLOSE w Oe Order Headers All;
       Order Header Adjustment
If w Oe Price Adjustments%ISOPEN Then
    CLOSE
              w Oe Price Adjustments;
End if;
    OPEN
             w_Oe_Price_Adjustments;
    i := 1;
    L00P
    FETCH w Oe Price Adjustments
                                    INTO
                                              Cw Oe Price Adjustments Rec;
    EXIT WHEN w Oe Price Adjustments%NOTFOUND;
    If Cw Oe Price Adjustments Rec.Orig Sys Document Ref Is NULL Then
        l_header_adj_tbl(i) := OE_ORDER_PUB.G MISS HEADER ADJ REC;
    If Cw_Oe_Price_Adjustments_Rec.Operation Code = 'UPDATE' or
       Cw Oe Price Adjustments Rec.Operation Code = 'DELETE' Then
            l header adj tbl(i).Price Adjustment ID
              := Cw_Oe_Price_Adjustments_Rec.Orig_Sys_Discount_Ref;
    End If;
    If Cw Oe Price Adjustments Rec.PROGRAM APPLICATION ID Is Not Null Then
        l_header_adj_tbl(i).PROGRAM APPLICATION ID
            := Cw_Oe_Price_Adjustments_Rec.PROGRAM_APPLICATION_ID;
    End If;
    If Cw Oe Price Adjustments Rec. Program Id Is Not Null Then
         1 header adj tbl(i).PROGRAM ID
              := Cw Oe Price Adjustments Rec.Program Id;
            End If;
    If Cw Oe Price Adjustments Rec. Program Update Date Is Not Null Then
          1_header_adj_tbl(i).PROGRAM_UPDATE DATE
              := Cw Oe Price Adjustments Rec.Program Update Date;
    If Cw Oe Price Adjustments Rec.Request Id Is Not Null Then
          l_header_adj_tbl(i).REQUEST_ID
               := Cw Oe Price Adjustments Rec.Request Id;
    End If;
    If Cw Oe Price Adjustments Rec. Automatic Flag Is Not Null Then
          1 header adj tbl(i).AUTOMATIC FLAG
```

```
:= Cw Oe Price Adjustments Rec.Automatic Flag;
End If;
If Cw Oe Price Adjustments Rec.Percent Is Not Null Then
      1_header_adj_tb1(i).PERCENT
             := Cw Oe Price Adjustments Rec.Percent;
End If;
If Cw Oe Price Adjustments Rec. Context Is Not Null Then
      1 header adj tbl(i).CONTEXT
             := Cw_Oe_Price_Adjustments_Rec.Context;
End If;
If Cw_0e_Price_Adjustments_Rec.Attribute1 Is Not Null Then
      1 header adj tbl(i).ATTRIBUTE1
    := Cw_Oe_Price_Adjustments_Rec.Attribute1;
End If;
If Cw_Oe_Price_Adjustments_Rec.Attribute2 Is Not Null Then
     1 header adj tbl(i).ATTRIBUTE2
    := Cw_Oe_Price_Adjustments_Rec.Attribute2;
End If;
If Cw_Oe_Price_Adjustments_Rec.Attribute3 Is Not Null Then
      1_header_adj_tb1(i).ATTRIBUTE3
    := Cw Oe Price Adjustments Rec.Attribute3;
End If;
If Cw_Oe_Price_Adjustments_Rec.Attribute4 Is Not Null Then
      1 header adj tbl(i).ATTRIBUTE4
    := Cw Oe Price Adjustments Rec.Attribute4;
End If;
If Cw_Oe_Price_Adjustments_Rec.Attribute5 Is Not Null Then
     l header adj tbl(i).ATTRIBUTE5
    := Cw_Oe_Price_Adjustments_Rec.Attribute5;
End If;
If Cw Oe Price Adjustments Rec.ORIG SYS DISCOUNT REF Is Not Null Then
      l_header_adj_tbl(i).ORIG_SYS_DISCOUNT_REF
             := Cw_Oe_Price_Adjustments_Rec.ORIG_SYS_DISCOUNT_REF;
If Cw Oe Price Adjustments Rec.LIST HEADER ID Is Not Null Then
      1_header_adj_tb1(i).LIST_HEADER ID
            := Cw_Oe_Price_Adjustments_Rec.LIST_HEADER_ID;
Fnd If:
If Cw Oe Price Adjustments Rec.LIST LINE ID Is Not Null Then
      1_header_adj_tbl(i).LIST_LINE ID
               := Cw Oe Price Adjustments Rec.LIST LINE ID;
If Cw Oe Price Adjustments Rec. CHANGE REASON CODE Is Not Null Then
    1 header adj tbl(i).CHANGE REASON CODE
        := Cw Oe Price Adjustments Rec.CHANGE REASON CODE;
End If;
If Cw Oe Price Adjustments Rec.CHANGE REASON TEXT Is Not Null Then
     1 header adj tbl(i).CHANGE REASON TEXT
          := Cw_Oe_Price_Adjustments_Rec.CHANGE_REASON_TEXT;
End If;
If Cw Oe Price Adjustments Rec. OPERAND Is Not Null Then
      1_header_adj_tbl(i).OPERAND
          := Cw_Oe_Price_Adjustments_Rec.OPERAND;
End If;
If Cw Oe Price Adjustments Rec.CREATION DATE Is Not Null Then
      1_header_adj_tbl(i).CREATION_DATE
            := Cw Oe Price Adjustments Rec.CREATION DATE;
End If;
If Cw_Oe_Price_Adjustments_Rec.CREATED_BY Is Not Null Then
      1 header adj tbl(i).CREATED BY
             := Cw Oe Price Adjustments Rec.CREATED BY;
End If;
If Cw_Oe_Price_Adjustments_Rec.LAST_UPDATE_DATE Is Not Null Then
      1_header_adj_tbl(i).LAST_UPDATE_DATE
            := Cw Oe Price Adjustments Rec.LAST UPDATE DATE;
End If;
If Cw Oe Price Adjustments Rec.LAST UPDATED BY Is not Null Then
```

```
1 header adj tbl(i).LAST UPDATED BY
             := Cw Oe Price Adjustments Rec.LAST UPDATED BY;
End If;
If Cw_Oe_Price_Adjustments_Rec.LAST_UPDATE_LOGIN Is Not Null Then
      l header adj tbl(i).LAST UPDATE LOGIN
            := Cw_Oe_Price_Adjustments_Rec.LAST_UPDATE_LOGIN;
End If;
End If;
   i := i + 1;
End Loop;
CLOSE
          w Oe Price Adjustments;
  Order Header Sales Credits
If w Oe Sales Credits%ISOPEN Then
    CLOSE
              w_Oe_Sales_Credits;
End If;
OPEN
         w Oe Sales Credits;
i := 1;
L00P
FETCH w Oe Sales Credits
                            INTO
                                     Cw Oe Sales Credits Rec;
EXIT WHEN w Oe Sales Credits%NOTFOUND;
If Cw_Oe_Sales_Credits_Rec.Orig_Sys_Line_Ref Is NULL Then
    1_Header_Scredit_tbl(i) := OE_ORDER_PUB.G MISS HEADER SCREDIT REC;
If Cw_Oe_Sales_Credits_Rec.SALESREP_ID Is Not Null Then
      1_Header_Scredit_tbl(i).SALESREP_ID
            := Cw Oe Sales Credits Rec.SALESREP ID;
End If;
If Cw_Oe_Sales_Credits_Rec.PERCENT Is Not Null Then
      l_Header_Scredit_tbl(i).PERCENT
            := Cw_Oe_Sales_Credits_Rec.PERCENT;
End If;
If Cw Oe Sales Credits Rec.Orig Sys Credit Ref Is Not Null and
Cw_Oe_Sales_Credits_Rec.Operation_Code != 'CREATE' Then
      l_Header_Scredit_tbl(i).Sales_Credit_ID
             := Cw_Oe_Sales_Credits_Rec.Orig_Sys_Credit_Ref;
End If;
If Cw Oe Sales Credits Rec.CONTEXT Is Not Null Then
      l Header Scredit tbl(i).CONTEXT
            := Cw Oe Sales Credits Rec.CONTEXT;
If Cw Oe Sales Credits Rec.ATTRIBUTE1 Is Not Null Then
      1 Header Scredit tbl(i).ATTRIBUTE1
            := Cw Oe Sales Credits Rec.ATTRIBUTE1;
End If;
If Cw_Oe_Sales_Credits_Rec.ATTRIBUTE2 Is Not Null Then
      1_Header_Scredit_tbl(i).ATTRIBUTE2
            := Cw_Oe_Sales_Credits_Rec.ATTRIBUTE2;
End If;
If Cw Oe Sales Credits Rec.ATTRIBUTE3 Is Not Null Then
      1 Header Scredit tbl(i).ATTRIBUTE3
            := Cw_Oe_Sales_Credits_Rec.ATTRIBUTE3;
End If;
If Cw Oe Sales Credits Rec.ATTRIBUTE4 Is Not Null Then
      1_Header_Scredit_tbl(i).ATTRIBUTE4
             := Cw Oe Sales Credits Rec.ATTRIBUTE4;
End If;
If Cw_Oe_Sales_Credits_Rec.ATTRIBUTE5 Is Not Null Then
      1 Header Scredit tbl(i).ATTRIBUTE5
            := Cw Oe Sales Credits Rec.ATTRIBUTE5;
End If;
If Cw_Oe_Sales_Credits_Rec.ORIG_SYS_CREDIT_REF Is Not Null Then
      1_Header_Scredit_tb1(i).ORIG_SYS_CREDIT_REF
             := Cw Oe Sales Credits Rec.ORIG SYS CREDIT REF;
End If;
If Cw Oe Sales Credits Rec.SALES CREDIT TYPE ID Is Not Null Then
```

```
1 Header Scredit tbl(i).SALES CREDIT TYPE ID
            := Cw Oe Sales Credits Rec.SALES CREDIT TYPE ID;
End If;
If Cw_Oe_Sales_Credits_Rec.CREATION_DATE Is Not Null Then
      1_Header_Scredit_tb1(i).CREATION_DATE
            := Cw Oe Sales Credits Rec.CREATION DATE;
End If;
If Cw Oe Sales Credits Rec.CREATED BY Is Not Null Then
      1_Header_Scredit_tbl(i).CREATED_BY
             := Cw_Oe_Sales_Credits_Rec.CREATED_BY;
End If;
If Cw Oe Sales Credits Rec.LAST UPDATE DATE Is Not Null Then
      1_Header_Scredit_tb1(i).LAST_UPDATE DATE
             := Cw_Oe_Sales_Credits_Rec.LAST_UPDATE_DATE;
End If;
If Cw_Oe_Sales_Credits_Rec.LAST_UPDATED_BY Is Not Null Then
      1_Header_Scredit_tbl(i).LAST_UPDATED BY
               := Cw Oe Sales Credits Rec.LAST UPDATED BY;
End If;
If Cw_Oe_Sales_Credits_Rec.LAST_UPDATE_LOGIN Is Not Null Then
      1_Header_Scredit_tb1(i).LAST_UPDATE_LOGIN
            := Cw Oe Sales Credits Rec.LAST UPDATE LOGIN;
End If;
End If;
i := i + 1;
End Loop;
          w_Oe_Sales_Credits;
CLOSE
   Order Header Attributes
If w Oe Price Adj Attribs%ISOPEN Then
    CLOSE
              w_Oe_Price_Adj_Attribs;
End If;
         w Oe Price Adj Attribs;
OPEN
i := 1;
L00P
FETCH w_Oe_Price_Adj_Attribs
                                INTO
                                         Cw_Oe_Price_Adj_Attribs_Rec;
EXIT WHEN w_Oe_Price_Adj_Attribs%NOTFOUND;
If Cw_Oe_Price_Adj_Attribs_Rec.Orig_Sys_Line_Ref Is Null Then
    1_Line_Price_Att_tbl(i) := OE_ORDER_PUB.G_MISS_LINE_PRICE_ATT_REC;
If Cw Oe Price Adj Attribs Rec.PRICING CONTEXT Is Not Null Then
        1_Line_Price_Att_tbl(i).PRICING CONTEXT
            := Cw Oe Price Adj Attribs Rec.PRICING CONTEXT;
End if;
If Cw Oe Price Adj Attribs Rec.PRICING ATTRIBUTE1 Is Not Null Then
      1_Line_Price_Att_tbl(i).PRICING_ATTRIBUTE1
            := Cw_Oe_Price_Adj_Attribs_Rec.PRICING_ATTRIBUTE1;
End if;
If Cw_Oe_Price_Adj_Attribs_Rec.PRICING_ATTRIBUTE2 Is Not Null Then
      1_Line_Price_Att_tbl(i).PRICING_ATTRIBUTE2
             := Cw_Oe_Price_Adj_Attribs_Rec.PRICING_ATTRIBUTE2;
End if;
If Cw_Oe_Price_Adj_Attribs_Rec.PRICING_ATTRIBUTE3 Is Not Null Then
      1 Line Price Att tbl(i).PRICING ATTRIBUTE3
            := Cw_Oe_Price_Adj_Attribs_Rec.PRICING_ATTRIBUTE3;
End if;
If Cw Oe Price Adj Attribs Rec.PRICING ATTRIBUTE4 Is Not Null Then
      1_Line_Price_Att_tb1(i).PRICING_ATTRIBUTE4
             := Cw_Oe_Price_Adj_Attribs_Rec.PRICING_ATTRIBUTE4;
End if;
If Cw Oe Price Adj Attribs Rec.PRICING ATTRIBUTE5 Is Not Null Then
      1 Line Price Att tbl(i).PRICING ATTRIBUTE5
              := Cw_Oe_Price_Adj_Attribs_Rec.PRICING_ATTRIBUTE5;
End if;
If Cw Oe Price Adj Attribs Rec.PROGRAM APPLICATION ID Is Not Null Then
      1 Line Price Att tbl(i).PROGRAM APPLICATION ID
            := Cw Oe Price Adj Attribs Rec.PROGRAM APPLICATION ID;
```

```
End if:
If Cw Oe Price Adj Attribs Rec.PROGRAM ID Is Not Null Then
      1 Line Price Att tbl(i).PROGRAM ID
            := Cw_Oe_Price_Adj_Attribs_Rec.PROGRAM_ID;
End if;
If Cw_Oe_Price_Adj_Attribs Rec.PROGRAM UPDATE DATE Is Not Null Then
      1 Line Price Att tbl(i).PROGRAM UPDATE DATE
            := Cw Oe Price Adj Attribs Rec.PROGRAM UPDATE DATE;
End if;
If Cw_Oe_Price_Adj_Attribs_Rec.REQUEST_ID Is Not Null Then
      1_Line_Price_Att_tbl(i).REQUEST ID
            := Cw_Oe_Price_Adj_Attribs_Rec.REQUEST_ID;
End if;
If Cw_Oe_Price_Adj_Attribs_Rec.FLEX_TITLE Is Not Null Then
      1 Line Price Att tbl(i).FLEX TITLE
            := Cw_Oe_Price_Adj_Attribs_Rec.FLEX_TITLE;
End if;
If Cw Oe Price Adj Attribs Rec.CREATION DATE Is Not Null Then
      l Line Price Att tbl(i).CREATION DATE
             := Cw_Oe_Price_Adj_Attribs_Rec.CREATION_DATE;
End if;
If Cw Oe Price Adj Attribs Rec.CREATED BY Is Not Null Then
      1 Line Price Att tbl(i).CREATED BY
             := Cw Oe Price Adj Attribs Rec.CREATED BY;
If Cw_Oe_Price_Adj_Attribs_Rec.LAST_UPDATE_DATE Is Not Null Then
      1_Line_Price_Att_tbl(i).LAST_UPDATE_DATE
            := Cw Oe Price Adj Attribs Rec.LAST UPDATE DATE;
End if;
If Cw_Oe_Price_Adj_Attribs_Rec.LAST_UPDATED_BY Is Not Null Then
      1 Line Price Att tbl(i).LAST UPDATED BY
            := Cw_Oe_Price_Adj_Attribs_Rec.LAST_UPDATED_BY;
End if;
If Cw Oe Price Adj Attribs Rec.LAST UPDATE LOGIN Is Not Null Then
      l Line Price Att tbl(i).LAST UPDATE LOGIN
               := Cw_Oe_Price_Adj_Attribs_Rec.LAST_UPDATE_LOGIN;
End if;
If Cw_Oe_Price_Adj_Attribs_Rec.Operation_Code= 'UPDATE' Or
   Cw Oe Price Adj Attribs Rec.Operation Code= 'DELETE' Then
If Cw Oe_Price_Adj_Attribs_Rec.Orig_Sys_Line_Ref Is Not Null Then
      l Line Price Att tbl(i).Order Price Attrib ID
            := Cw Oe Price Adj Attribs Rec.Orig Sys Line Ref;
End if;
End If;
If Cw_Oe_Price_Adj_Attribs_Rec.Operation_Code= 'CREATE' Then
    If Cw_Oe_Price_Adj_Attribs_Rec.Orig_Sys_Line_Ref Is Not Null Then
          1 Line Price Att tbl(i).Line Index
                 := Cw Oe Price Adj Attribs Rec.Orig Sys Line Ref;
        End if;
    End If;
        End If;
i := i + 1;
End Loop;
CLOSE
          w Oe Price Adj Attribs;
  Order Line Details
If w Oe Order Lines All%ISOPEN Then
   CLOSE
              w Oe Order Lines All;
End If;
OPEN
         w Oe Order Lines All;
i := 1;
L00P
FETCH w_Oe_Order_Lines_All
                              INTO
                                       Cw_Oe_Order_Lines_All_Rec;
EXIT WHEN w_Oe_Order_Lines_All%NOTFOUND;
   1 line tbl(i) := OE ORDER PUB.G MISS LINE REC;
    If Cw Oe Order Lines All Rec.LINE ID Is Not Null Then
```

```
l_line_tbl(i).LINE ID
              := Cw Oe Order Lines All Rec.LINE ID;
End If;
If Cw_Oe_Order_Lines_All_Rec.LINE_TYPE_ID Is Not NUll Then
      l_line_tbl(i).LINE_TYPE_ID
              := Cw_Oe_Order_Lines_All_Rec.LINE_TYPE_ID;
End If;
If Cw Oe Order Lines All Rec.LINE NUMBER Is Not Null Then
      1_line_tbl(i).LINE_NUMBER
            := Cw_Oe_Order_Lines_All_Rec.LINE_NUMBER;
End If;
If Cw Oe Order Lines All Rec.REQUEST DATE Is Not Null Then
      1_line_tbl(i).REQUEST_DATE
            := Cw_Oe_Order_Lines_All_Rec.REQUEST_DATE;
End If;
If Cw_Oe_Order_Lines_All_Rec.PROMISE_DATE Is Not Null Then
      1_line_tbl(i).PROMISE DATE
             := Cw Oe Order Lines All Rec.PROMISE DATE;
End If;
If Cw_Oe_Order_Lines_All_Rec.SCHEDULE_SHIP_DATE Is Not Null Then
      1 line tbl(i).SCHEDULE SHIP DATE
               := Cw Oe Order Lines All Rec.SCHEDULE SHIP DATE;
End If:
If Cw Oe Order Lines All Rec.ORDER QUANTITY UOM Is Not NUll Then
      1 line tbl(i).ORDER QUANTITY UOM
               := Cw_Oe_Order_Lines_All_Rec.ORDER_QUANTITY_UOM;
End If;
If Cw_Oe_Order_Lines_All_Rec.ORDERED_QUANTITY Is Not Null Then
      1 line tbl(i).ORDERED QUANTITY
            := Cw_Oe_Order_Lines_All_Rec.ORDERED_QUANTITY;
End If;
If Cw Oe Order Lines All Rec.DELIVERY LEAD TIME Is Not Null Then
      1_line_tbl(i).DELIVERY_LEAD_TIME
            := Cw Oe Order Lines All Rec.DELIVERY LEAD TIME;
End If;
If Cw_Oe_Order_Lines_All_Rec.TAX_EXEMPT_FLAG Is Not Null Then
      1_line_tbl(i).TAX_EXEMPT_FLAG
          := Cw Oe Order Lines All Rec.TAX EXEMPT FLAG;
End If;
If Cw Oe Order Lines All Rec.TAX EXEMPT NUMBER Is Not Null Then
      1 line tbl(i).TAX EXEMPT NUMBER
              := Cw_Oe_Order_Lines_All_Rec.TAX_EXEMPT_NUMBER;
End If;
If Cw Oe Order Lines All Rec.TAX EXEMPT REASON CODE Is Not Null Then
      1 line tbl(i).TAX EXEMPT REASON CODE
               := Cw_Oe_Order_Lines_All_Rec.TAX_EXEMPT_REASON_CODE;
End If;
If Cw Oe Order Lines All Rec.SHIP FROM ORG ID Is Not Null Then
      l_line_tbl(i).SHIP_FROM_ORG_ID
            := Cw_Oe_Order_Lines_All_Rec.SHIP_FROM_ORG_ID;
End If;
If Cw_Oe_Order_Lines_All_Rec.SHIP_TO_ORG_ID Is Not Null Then
      1_line_tbl(i).SHIP_TO_ORG_ID
            := Cw Oe Order Lines All Rec.SHIP TO ORG ID;
End If:
If Cw Oe Order Lines All Rec.INVOICE TO ORG ID Is Not Null Then
      1 line tbl(i).INVOICE TO ORG ID
            := Cw_Oe_Order_Lines_AT1_Rec.INVOICE_TO_ORG_ID;
End If:
If Cw_Oe_Order_Lines_All_Rec.DELIVER_TO_ORG_ID Is Not Null Then
      1 line tbl(i).DELIVER TO ORG ID
            := Cw Oe Order Lines All Rec.DELIVER TO ORG ID;
End If;
If Cw_Oe_Order_Lines_All_Rec.SHIP_TO_CONTACT_ID Is Not Null Then
      1_line_tbl(i).SHIP_TO_CONTACT_ID
            := Cw Oe Order Lines All Rec.SHIP TO CONTACT ID;
End If;
```

```
If Cw Oe Order Lines All Rec.DELIVER TO CONTACT ID Is Not Null then
      1 line tbl(i).DELIVER TO CONTACT ID
               := Cw Oe Order Lines All Rec.DELIVER TO CONTACT ID;
End If;
If Cw Oe Order Lines All Rec.INVOICE TO CONTACT ID Is Not Null Then
      l line tbl(i).INVOICE TO CONTACT ID
               := Cw Oe Order Lines All Rec.INVOICE TO CONTACT ID;
End If;
If Cw_Oe_Order_Lines_All_Rec.SOLD_FROM_ORG_ID Is Not Null then
      l_line_tbl(i).SOLD_FROM_ORG_ID
            := Cw Oe Order Lines All Rec.SOLD FROM ORG ID;
End If;
If Cw Oe Order Lines All Rec.SOLD TO ORG ID Is Not Null Then
      l_line_tbl(i).SOLD_TO_ORG_ID
            := Cw_Oe_Order_Lines_All_Rec.SOLD_TO_ORG_ID;
End If;
if Cw Oe Order Lines All Rec.CUSTOMER PO NUMBER Is Not Null Then
      1 line tbl(i).CUST PO NUMBER
            := Cw_Oe_Order_Lines_All_Rec.CUSTOMER_PO_NUMBER;
End If;
if Cw Oe Order Lines All Rec.SHIP TOLERANCE ABOVE Is Not Null Then
      l line tbl(i).SHIP TOLERANCE ABOVE
            := Cw_Oe_Order_Lines_All_Rec.SHIP_TOLERANCE_ABOVE;
End If;
If Cw Oe Order Lines All Rec.SHIP TOLERANCE BELOW Is Not Null Then
      1_line_tbl(i).SHIP_TOLERANCE_BELOW
            := Cw_Oe_Order_Lines_All_Rec.SHIP_TOLERANCE_BELOW;
Fnd If:
if Cw Oe Order Lines All Rec.DEMAND BUCKET TYPE CODE Is Not Null Then
      1_line_tbl(i).DEMAND_BUCKET_TYPE_CODE
            := Cw_Oe_Order_Lines_All_Rec.DEMAND_BUCKET_TYPE_CODE;
Fnd If:
if Cw Oe Order Lines All Rec. VEH CUS ITEM CUM KEY ID Is Not Null Then
      1 line tbl(i).VEH CUS ITEM CUM KEY ID
            := Cw Oe Order Lines All Rec.VEH CUS ITEM CUM KEY ID;
    End If;
If Cw_Oe_Order_Lines_All_Rec.CUSTOMER_DOCK_CODE Is Not Null Then
      1 line tbl(i).CUSTOMER DOCK CODE
            := Cw Oe Order Lines All Rec.CUSTOMER DOCK CODE;
End If;
if Cw_Oe_Order_Lines_All_Rec.CUSTOMER JOB Is Not Null Then
      1_line_tbl(i).CUSTOMER JOB
            := Cw Oe Order Lines All Rec.CUSTOMER JOB;
End If;
if Cw Oe Order Lines All Rec.CUSTOMER PRODUCTION LINE Is Not Null Then
      1 line tbl(i).CUSTOMER PRODUCTION LINE
            := Cw_Oe_Order_Lines_All_Rec.CUSTOMER_PRODUCTION_LINE;
End If;
if Cw_Oe_Order_Lines_All_Rec.CUST_MODEL_SERIAL_NUMBER Is Not Null Then
      l_line_tbl(i).CUST_MODEL_SERIAL_NUMBER
            := Cw Oe Order Lines All Rec.CUST MODEL SERIAL NUMBER;
End If;
if Cw Oe Order_Lines_All_Rec.PROJECT_ID Is Not Null Then
      1_line_tbl(i).PROJECT_ID
              := Cw Oe Order Lines All Rec.PROJECT ID;
End If;
if Cw Oe Order Lines All Rec.TASK ID Is Not Null Then
      l_line_tbl(i).TASK_ID
            := Cw_Oe_Order_Lines_All_Rec.TASK_ID;
End If;
if Cw Oe Order Lines All Rec.INVENTORY ITEM ID Is Not Null Then
      1 line tbl(i).INVENTORY ITEM ID
            := Cw_Oe_Order_Lines_All_Rec.INVENTORY_ITEM_ID;
End If;
if Cw Oe Order Lines All Rec.TAX DATE Is Not Null Then
      1 line tbl(i).TAX DATE
               := Cw Oe Order Lines All Rec.TAX DATE;
```

```
End If;
if Cw Oe Order Lines All Rec.TAX CODE Is Not Null Then
      1 line tbl(i).TAX CODE
                := Cw_Oe_Order_Lines_All_Rec.TAX_CODE;
End If;
if Cw_Oe_Order_Lines_All_Rec.DEMAND_CLASS_CODE Is Not Null Then
      1 line tbl(i).DEMAND CLASS CODE
               := Cw Oe Order Lines All Rec.DEMAND CLASS CODE;
End If;
if Cw_Oe_Order_Lines_All_Rec.PRICE_LIST_ID Is Not Null Then
      1 line tbl(i).PRICE LIST ID
            := Cw_Oe_Order_Lines_All_Rec.PRICE_LIST_ID;
End If;
if Cw_Oe_Order_Lines_All_Rec.PRICING_DATE Is Not Null Then
      1_line_tbl(i).PRICING DATE
            := Cw_Oe_Order_Lines_All_Rec.PRICING_DATE;
End If;
if Cw Oe Order Lines All Rec.AGREEMENT ID Is Not Null Then
      l_line_tbl(i).AGREEMENT ID
            := Cw_Oe_Order_Lines_All_Rec.AGREEMENT_ID;
End If:
if Cw Oe Order Lines All Rec.SHIPMENT PRIORITY CODE Is Not Null Then
      1_line_tbl(i).SHIPMENT_PRIORITY_CODE
            := Cw Oe Order Lines All Rec.SHIPMENT PRIORITY CODE;
End If:
if Cw_Oe_Order_Lines_All_Rec.SHIPPING_METHOD_CODE Is Not Null Then
      1_line_tbl(i).SHIPPING_METHOD_CODE
            := Cw_Oe_Order_Lines_All_Rec.SHIPPING_METHOD_CODE;
End If;
if Cw_Oe_Order_Lines_All_Rec.FREIGHT_TERMS_CODE Is Not Null Then
      1_line_tbl(i).FREIGHT_TERMS_CODE
            := Cw_Oe_Order_Lines_All_Rec.FREIGHT_TERMS_CODE;
End If;
if Cw Oe Order Lines All Rec.FOB POINT CODE Is Not Null Then
      1 line tbl(i).FOB POINT CODE
            := Cw_Oe_Order_Lines_All_Rec.FOB_POINT_CODE;
End If;
If Cw Oe Order Lines All Rec.TAX POINT CODE Is Not Null Then
      1 line tbl(i).TAX POINT CODE
            := Cw_Oe_Order_Lines_All_Rec.TAX_POINT_CODE;
End If;
if Cw_Oe_Order_Lines_All_Rec.PAYMENT_TERM_ID Is Not Null Then
      1 line tbl(i).PAYMENT TERM ID
            := Cw Oe Order Lines All Rec.PAYMENT TERM ID;
End If;
if Cw 0e\_Order\_Lines\_All\_Rec.INVOICING\_RULE\_ID Is Not Null Then
      1_line_tbl(i).INVOICING_RULE_ID
            := Cw_Oe_Order_Lines_All_Rec.INVOICING_RULE_ID;
End If;
if Cw\ Oe\_Order\_Lines\_All\_Rec.ACCOUNTING\_RULE\_ID Is Not Null Then
      1 line tbl(i).ACCOUNTING RULE ID
             := Cw_Oe_Order_Lines_All_Rec.ACCOUNTING_RULE_ID;
End If;
if Cw Oe Order Lines All Rec.ORIG SYS DOCUMENT REF Is Not Null Then
      1 line tbl(i).ORIG SYS DOCUMENT REF
            := Cw Oe Order Lines All Rec.ORIG SYS DOCUMENT REF;
if Cw_Oe_Order_Lines_All_Rec.ORIG_SYS_LINE_REF Is Not Null Then
      l_line_tbl(i).Header_ID
            := Cw_Oe_Order_Lines_All_Rec.ORIG_SYS_LINE_REF;
End If:
if Cw Oe Order Lines All Rec.ITEM REVISION Is Not Null Then
      l_line_tbl(i).ITEM_REVISION
              := Cw_Oe_Order_Lines_All_Rec.ITEM_REVISION;
End If;
if Cw Oe Order Lines All Rec.UNIT SELLING PRICE Is Not Null Then
      1 line tbl(i).UNIT SELLING PRICE
```

```
:= Cw Oe Order Lines All Rec.UNIT SELLING PRICE;
End If;
if Cw Oe Order Lines All Rec.UNIT LIST PRICE Is Not Null Then
      l_line_tbl(i).UNIT_LIST_PRICE
            := Cw Oe Order Lines All Rec.UNIT LIST PRICE;
End If;
if Cw Oe Order Lines All Rec.LINE PO CONTEXT Is Not Null Then
      1 line tbl(i).CONTEXT
             := Cw_Oe_Order_Lines_All_Rec.LINE_PO_CONTEXT;
End If;
if Cw Oe Order Lines All Rec.ATTRIBUTE1 Is Not Null Then
      l line tbl(i).ATTRIBUTE1
             := Cw_0e_Order_Lines_All_Rec.ATTRIBUTE1;
End If;
if Cw Oe Order Lines All Rec.ATTRIBUTE2 Is Not Null Then
      1_line_tbl(i).ATTRIBUTE2
            := Cw_0e_Order_Lines_All_Rec.ATTRIBUTE2;
End If;
if Cw Oe Order Lines All Rec.ATTRIBUTE3 Is Not Null Then
      1_line_tbl(i).ATTRIBUTE3
            := Cw Oe Order Lines All Rec.ATTRIBUTE3;
End If;
if Cw Oe Order Lines All Rec.ATTRIBUTE4 Is Not Null Then
      1 line tbl(i).ATTRIBUTE4
            := Cw Oe Order Lines All Rec.ATTRIBUTE4;
End If;
if Cw_Oe_Order_Lines_All_Rec.ATTRIBUTE5 Is Not Null Then
      1 line tbl(i).ATTRIBUTE5
            := Cw_0e_Order_Lines_All_Rec.ATTRIBUTE5;
End If;
if Cw Oe Order Lines All Rec.PROGRAM APPLICATION ID Is Not Null Then
      l line tbl(i).PROGRAM APPLICATION ID
           := Cw_Oe_Order_Lines_All_Rec.PROGRAM_APPLICATION ID;
if Cw Oe Order Lines All Rec.PROGRAM ID Is Not Null Then
      l_line_tbl(i).PROGRAM_ID
               := Cw_Oe_Order_Lines_All_Rec.PROGRAM_ID;
End If;
if Cw Oe Order Lines All Rec.PROGRAM UPDATE DATE Is Not Null Then
      l line tbl(i).PROGRAM UPDATE DATE
            := Cw Oe Order Lines All Rec.PROGRAM UPDATE DATE;
End If;
if Cw Oe Order Lines All Rec.REQUEST ID Is Not Null Then
      l line tbl(i).REQUEST ID
            := Cw Oe Order Lines All Rec.REQUEST ID;
End If;
if Cw Oe Order Lines All Rec.COMPONENT CODE Is Not Null Then
      1 line tbl(i).COMPONENT CODE
            := Cw_Oe_Order_Lines_All_Rec.COMPONENT_CODE;
End If;
if Cw Oe Order Lines All Rec.RETURN ATTRIBUTE1 Is Not Null Then
      l_line_tbl(i).RETURN_ATTRIBUTE1
            := Cw_Oe_Order_Lines_All_Rec.RETURN_ATTRIBUTE1;
End If;
if Cw Oe Order Lines All Rec.RETURN ATTRIBUTE2 Is Not Null Then
      1_line_tbl(i).RETURN ATTRIBUTE2
            := Cw Oe Order Lines All Rec.RETURN ATTRIBUTE2;
End If;
if Cw_Oe_Order_Lines_All_Rec.RETURN_ATTRIBUTE3 Is Not Null Then
      1_Tine_tbl(i).RETURN ATTRIBUTE3
            := Cw Oe Order Lines All Rec.RETURN ATTRIBUTE3;
End If;
if Cw_Oe_Order_Lines_All_Rec.RETURN_ATTRIBUTE4 Is Not Null Then
      1_line_tbl(i).RETURN ATTRIBUTE4
            := Cw_Oe_Order_Lines_All_Rec.RETURN_ATTRIBUTE4;
if Cw Oe Order Lines All Rec.RETURN ATTRIBUTE5 Is Not Null Then
```

```
1 line tbl(i).RETURN ATTRIBUTE5
              := Cw Oe Order Lines All Rec.RETURN ATTRIBUTE5;
End If;
if Cw_Oe_Order_Lines_All_Rec.SCHEDULE_ARRIVAL_DATE Is Not Null Then
      1_line_tbl(i).SCHEDULE_ARRIVAL_DATE
             := Cw_Oe_Order_Lines_All_Rec.SCHEDULE_ARRIVAL_DATE;
End If;
if Cw Oe Order Lines All Rec.SOURCE TYPE CODE Is Not Null Then
      1_line_tbl(i).SOURCE_TYPE_CODE
               := Cw_Oe_Order_Lines_All_Rec.SOURCE_TYPE_CODE;
End If;
if Cw Oe Order Lines All Rec.SALESREP ID Is Not Null Then
      1_line_tbl(i).SALESREP_ID
            := Cw_Oe_Order_Lines_All_Rec.SALESREP_ID;
if Cw_Oe_Order_Lines_All_Rec.RETURN_REASON_CODE Is Not Null Then
      1_line_tbl(i).RETURN_REASON_CODE
            := Cw Oe Order Lines All Rec.RETURN REASON CODE;
End If;
if Cw\ Oe\_Order\_Lines\_All\_Rec.ARRIVAL\_SET\_ID Is Not Null Then
      1 line tbl(i).ARRIVAL SET ID
            := Cw Oe Order Lines All Rec.ARRIVAL SET ID;
End If;
if Cw Oe Order Lines All Rec.SHIP SET ID Is Not Null Then
      1 line tbl(i).SHIP SET ID
            := Cw_0e_Order_Lines_All_Rec.SHIP_SET_ID;
End If;
if Cw_Oe_Order_Lines_All_Rec.SPLIT_FROM_LINE_ID Is Not Null Then
      1_line_tbl(i).SPLIT_FROM_LINE_ID
            := Cw Oe Order Lines All Rec.SPLIT FROM LINE ID;
End If;
if Cw Oe Order Lines All Rec.CUST PRODUCTION SEQ NUM Is Not Null Then
      1_line_tbl(i).CUST_PRODUCTION SEQ NUM
              := Cw_Oe_Order_Lines_All_Rec.CUST_PRODUCTION_SEQ_NUM;
End If;
if Cw_Oe_Order_Lines_All_Rec.AUTHORIZED_TO_SHIP_FLAG Is Not Null Then
      1_line_tbl(i).AUTHORIZED_TO_SHIP_FLAG
               := Cw_Oe_Order_Lines_All_Rec.AUTHORIZED_TO_SHIP_FLAG;
End If;
if Cw Oe Order Lines All Rec.OVER SHIP RESOLVED FLAG Is Not Null Then
      1 line tbl(i).OVER SHIP RESOLVED FLAG
            := Cw_Oe_Order_Lines_All_Rec.OVER_SHIP_RESOLVED_FLAG;
End If;
if Cw Oe Order Lines All Rec.CREDIT INVOICE LINE ID Is Not Null Then
      1 line tbl(i).CREDIT INVOICE LINE ID
             := Cw_Oe_Order_Lines_All_Rec.CREDIT_INVOICE_LINE_ID;
End If;
if Cw Oe Order Lines All Rec.ORDER SOURCE ID Is Not Null Then
      1_line_tbl(i).ORDER_SOURCE ID
            := Cw_Oe_Order_Lines_All_Rec.ORDER_SOURCE_ID;
End If;
if Cw_Oe_Order_Lines_All_Rec.ORIG_SYS_SHIPMENT_REF Is Not Null Then
      1_line_tbl(i).ORIG_SYS_SHIPMENT_REF
            := Cw_Oe_Order_Lines_All_Rec.ORIG_SYS_SHIPMENT_REF;
End If:
if Cw_Oe_Order_Lines_All_Rec.CHANGE_SEQUENCE Is Not Null Then
      1 line tbl(i).CHANGE SEQUENCE
            := Cw_Oe_Order_Lines_All_Rec.CHANGE_SEQUENCE;
if Cw Oe Order Lines All Rec. CUSTOMER LINE NUMBER Is Not Null Then
      1 line tbl(i).CUSTOMER LINE NUMBER
             := Cw Oe Order Lines All Rec.CUSTOMER LINE NUMBER;
End If;
    \hbox{if $Cw\_0e\_0rder\_Lines\_All\_Rec.CUSTOMER\_SHIPMENT\_NUMBER Is Not Null Then}\\
      1 line tbl(i).CUSTOMER SHIPMENT NUMBER
            := Cw Oe Order Lines All Rec.CUSTOMER SHIPMENT NUMBER;
End If;
```

```
if Cw Oe Order Lines All Rec.CUSTOMER ITEM NET PRICE Is Not Null Then
      1 line tbl(i).CUSTOMER ITEM NET PRICE
            := Cw Oe Order Lines All Rec.CUSTOMER ITEM NET PRICE;
End If;
if Cw Oe Order Lines All Rec.CUSTOMER PAYMENT TERM ID Is Not Null Then
      1 line tbl(i).CUSTOMER PAYMENT TERM ID
            := Cw Oe Order Lines All Rec.CUSTOMER PAYMENT TERM ID;
End If;
if Cw_Oe_Order_Lines_All_Rec.END_ITEM_UNIT_NUMBER Is Not Null Then
      l_line_tbl(i).END_ITEM_UNIT_NUMBER
            := Cw Oe Order Lines All Rec.END ITEM UNIT NUMBER;
End If;
if Cw Oe Order Lines All Rec.SHIPPING INSTRUCTIONS Is Not Null Then
      1_Tine_tb1(i).SHIPPING_INSTRUCTIONS
            := Cw_Oe_Order_Lines_All_Rec.SHIPPING_INSTRUCTIONS;
End If;
if Cw Oe Order Lines All Rec.PACKING INSTRUCTIONS Is Not Null Then
      1 line tbl(i).PACKING INSTRUCTIONS
            := Cw_Oe_Order_Lines_All_Rec.PACKING_INSTRUCTIONS;
End If;
if Cw Oe Order Lines All Rec.SERVICE TXN REASON CODE Is Not Null Then
      l line tbl(i).SERVICE TXN REASON CODE
             := Cw_Oe_Order_Lines_All_Rec.SERVICE_TXN_REASON_CODE;
End If;
if Cw Oe Order Lines All Rec.SERVICE TXN COMMENTS Is Not Null Then
      1_line_tbl(i).SERVICE_TXN_COMMENTS
            := Cw_Oe_Order_Lines_All_Rec.SERVICE_TXN_COMMENTS;
Fnd If:
if Cw Oe Order Lines All Rec.SERVICE DURATION Is Not Null Then
      l line tbl(i).SERVICE DURATION
             := Cw_Oe_Order_Lines_All_Rec.SERVICE_DURATION;
Fnd If:
if Cw Oe Order Lines All Rec.SERVICE START DATE Is Not Null Then
      l line tbl(i).SERVICE START DATE
             := Cw Oe Order Lines All Rec.SERVICE START DATE;
End If;
if Cw_Oe_Order_Lines_All_Rec.SERVICE_END_DATE Is Not Null Then
      1 line tbl(i).SERVICE END DATE
            := Cw Oe Order Lines All Rec.SERVICE END DATE;
End If;
if Cw Oe Order Lines All Rec.SERVICE COTERMINATE FLAG Is Not Null Then
      1 line tbl(i).SERVICE COTERMINATE FLAG
               := Cw Oe Order Lines All Rec.SERVICE COTERMINATE FLAG;
End If;
if Cw Oe Order Lines All Rec.UNIT LIST PERCENT Is Not Null Then
      1_line_tbl(i).UNIT_LIST_PERCENT
               := Cw_Oe_Order_Lines_All_Rec.UNIT_LIST_PERCENT;
End If;
if Cw_Oe_Order_Lines_All_Rec.UNIT_SELLING_PERCENT Is Not Null Then
      l_line_tbl(i).UNIT_SELLING_PERCENT
            := Cw_Oe_Order_Lines_All_Rec.UNIT_SELLING_PERCENT;
End If;
if Cw Oe_Order_Lines_All_Rec.SERVICE_PERIOD Is Not Null Then
      1_line_tbl(i).SERVICE_PERIOD
            := Cw Oe Order Lines All Rec.SERVICE PERIOD;
End If;
if Cw Oe Order Lines All Rec.TP CONTEXT Is Not Null Then
      l line tbl(i).TP CONTEXT
             := Cw_Oe_Order_Lines_All_Rec.TP_CONTEXT;
End If;
if Cw Oe Order Lines All Rec.TP ATTRIBUTE1 Is Not Null Then
      l line tbl(i).TP ATTRIBUTE1
             := Cw_Oe_Order_Lines_All_Rec.TP_ATTRIBUTE1;
End If;
if Cw Oe Order Lines All Rec.TP ATTRIBUTE2 Is Not Null Then
      1 line tbl(i).TP ATTRIBUTE2
            := Cw_Oe_Order_Lines_All_Rec.TP_ATTRIBUTE2;
```

```
End If:
if Cw Oe Order Lines All Rec.TP ATTRIBUTE3 Is Not Null Then
      1 line tbl(i).TP ATTRIBUTE3
            := Cw_Oe_Order_Lines_All_Rec.TP_ATTRIBUTE3;
End If;
if Cw Oe Order Lines All Rec.TP ATTRIBUTE4 Is Not Null Then
      1 line tbl(i).TP ATTRIBUTE4
               := Cw Oe Order Lines All Rec.TP ATTRIBUTE4;
End If;
if Cw_Oe_Order_Lines_All_Rec.TP_ATTRIBUTE5 Is Not Null Then
      1 line tbl(i).TP ATTRIBUTE5
              := Cw_0e_Order_Lines_All_Rec.TP_ATTRIBUTE5;
End If;
if Cw_Oe_Order_Lines_All_Rec.SERVICE_REFERENCE_TYPE_CODE Is Not Null Then
      1_line_tbl(i).SERVICE_REFERENCE TYPE CODE
               := Cw_Oe_Order_Lines_All_Rec.SERVICE_REFERENCE_TYPE_CODE;
End If;
if Cw_Oe_Order_Lines_All_Rec.CALCULATE_PRICE_FLAG Is Not Null Then
      1_line_tbl(i).CALCULATE_PRICE_FLAG
               := Cw_Oe_Order_Lines_All_Rec.CALCULATE_PRICE_FLAG;
if Cw Oe Order Lines All Rec.PREFERRED GRADE Is Not Null Then
      1_line_tbl(i).PREFERRED GRADE
            := Cw Oe Order Lines All Rec.PREFERRED GRADE;
End If;
if Cw_Oe_Order_Lines_All_Rec.ORDERED_QUANTITY2 Is Not Null Then
      1_line_tbl(i).ORDERED_QUANTITY2
            := Cw Oe Order Lines All Rec.ORDERED QUANTITY2;
End If;
if Cw Oe Order Lines All Rec.CREATION DATE Is Not Null Then
      1_line_tbl(i).CREATION_DATE
            := Cw_Oe_Order_Lines_All_Rec.CREATION_DATE;
End If;
if Cw Oe Order Lines All Rec.CREATED BY Is Not Null Then
      1 line tbl(i).CREATED BY
            := Cw_Oe_Order_Lines_All_Rec.CREATED_BY;
End If;
if Cw Oe Order Lines All Rec.LAST UPDATE DATE Is Not Null Then
      1 line tbl(i).LAST UPDATE DATE
            := Cw_Oe_Order_Lines_All_Rec.LAST_UPDATE_DATE;
End If;
if Cw Oe Order Lines All Rec.LAST UPDATED BY Is Not Null Then
      1 line tbl(i).LAST UPDATED BY
            := Cw Oe Order Lines All Rec.LAST UPDATED BY;
End If;
if Cw_Oe_Order_Lines_All_Rec.LAST_UPDATE_LOGIN Is Not Null Then
      1 line tbl(i).LAST UPDATE LOGIN
               := Cw Oe Order Lines All Rec.LAST UPDATE LOGIN;
End If;
if Cw_Oe_Order_Lines_All_Rec.Operation_Code Is Not Null Then
      1 line tbl(i).Operation
            := Cw_Oe_Order_Lines_All_Rec.Operation_Code;
End If;
i := i + 1;
End Loop;
CLOSE
         w Oe Order Lines All;
   Order Line Adjustment
If w Oe Price Adjustments%ISOPEN Then
    CLOSE
              w Oe Price Adjustments;
End If;
OPEN
         w Oe Price Adjustments;
i := 1;
L00P
FETCH w Oe Price Adjustments
                                INTO
                                         Cw Oe Price Adjustments Rec;
```

```
EXIT WHEN w Oe Price Adjustments%NOTFOUND;
If Cw Oe Price Adjustments Rec.Orig Sys Line Ref Is not Null Then
    1 Line Adj tb1(i) := OE ORDER PUB.G MISS LINE ADJ REC;
If Cw Oe Price Adjustments Rec.Operation Code = 'UPDATE' or
   Cw_Oe_Price_Adjustments_Rec.Operation_Code = 'DELETE' Then
           l Line adj tbl(i).Line ID
             := Cw_Oe_Price_Adjustments_Rec.Orig_Sys_Line_Ref;
End If;
If Cw Oe Price Adjustments Rec.PROGRAM APPLICATION ID Is Not Null Then
     l Line Adj Tbl(i).PROGRAM APPLICATION ID
               := Cw_Oe_Price_Adjustments_Rec.PROGRAM_APPLICATION_ID;
If Cw_Oe_Price_Adjustments_Rec.Program_Id Is Not Null Then
     l_Line_Adj_Tbl(i).PROGRAM_ID
             := Cw Oe Price Adjustments Rec.Program Id;
End If;
If Cw_Oe_Price_Adjustments_Rec.Program_Update_Date Is Not Null Then
      1_Line_Adj_Tb1(i).PROGRAM UPDATE DATE
            := Cw Oe Price Adjustments Rec.Program Update Date;
End If;
If Cw Oe Price Adjustments Rec. Request Id Is Not Null Then
     l Line Adj Tbl(i).REQUEST ID
             := Cw_Oe_Price_Adjustments_Rec.Request_Id;
End If;
If Cw Oe Price Adjustments Rec. Automatic Flag Is Not Null Then
     l_Line_Adj_Tbl(i).AUTOMATIC_FLAG
            := Cw_Oe_Price_Adjustments_Rec.Automatic_Flag;
End If;
If Cw Oe Price Adjustments Rec.Percent Is Not Null Then
     l_Line_Adj_Tbl(i).PERCENT
            := Cw Oe Price Adjustments Rec.Percent;
End If;
If Cw Oe Price Adjustments_Rec.Orig_Sys_Line_Ref Is Not Null Then
      l_Line_Adj_Tbl(i).LINE_ID
            := Cw Oe Price Adjustments Rec.Orig Sys Line Ref;
End If;
If Cw Oe Price Adjustments Rec.Context Is Not Null Then
      1 Line Adj Tb1(i).CONTEXT
            := Cw Oe Price Adjustments Rec.Context;
End If;
If Cw_Oe_Price_Adjustments_Rec.Attribute1 Is Not Null Then
     l Line Adj Tbl(i).ATTRIBUTE1
                                := Cw Oe Price Adjustments Rec.Attribute1;
End If;
If Cw Oe Price Adjustments Rec.Attribute2 Is Not Null Then
     l_Line_Adj_Tbl(i).ATTRIBUTE2
             := Cw_Oe_Price_Adjustments_Rec.Attribute2;
If Cw Oe Price Adjustments Rec.Attribute3 Is Not Null Then
     l_Line_Adj_Tbl(i).ATTRIBUTE3
             := Cw Oe Price Adjustments Rec.Attribute3;
End If:
If Cw Oe Price Adjustments Rec.Attribute4 Is Not Null Then
      1 Line Adj Tbl(i).ATTRIBUTE4
            := Cw Oe Price Adjustments Rec.Attribute4;
If Cw Oe Price Adjustments Rec.Attribute5 Is Not Null Then
     l Line Adj Tbl(i).ATTRIBUTE5
            := Cw Oe Price Adjustments Rec.Attribute5;
End If;
If Cw_Oe_Price_Adjustments_Rec.ORIG_SYS_DISCOUNT_REF Is Not Null Then
     1 Line Adj Tb1(i).ORIG SYS DISCOUNT REF
             := Cw Oe Price Adjustments Rec.ORIG SYS DISCOUNT REF;
End If;
```

```
If Cw Oe Price Adjustments Rec.LIST HEADER ID Is Not Null Then
      1 Line Adj Tbl(i).LIST HEADER ID
            := Cw Oe Price Adjustments Rec.LIST HEADER ID;
End If;
If Cw Oe Price Adjustments Rec.LIST LINE ID Is Not Null Then
      1_Line_Adj_Tb1(i).LIST_LINE ID
             := Cw Oe Price Adjustments Rec.LIST LINE ID;
End If;
If Cw_Oe_Price_Adjustments_Rec.CHANGE_REASON_CODE Is Not Null Then
      1_Line_Adj_Tb1(i).CHANGE_REASON_CODE
             := Cw Oe Price Adjustments Rec.CHANGE REASON CODE;
End If;
If Cw Oe Price Adjustments Rec. CHANGE REASON TEXT Is Not Null Then
      l_Line_Adj_Tbl(i).CHANGE_REASON_TEXT
            := Cw_Oe_Price_Adjustments_Rec.CHANGE_REASON_TEXT;
End If;
If Cw Oe Price Adjustments Rec.OPERAND Is Not Null Then
      1_Line_Adj_Tbl(i).OPERAND
               := Cw Oe Price Adjustments Rec.OPERAND;
End If;
If Cw Oe Price Adjustments Rec.CREATION DATE Is Not Null Then
      1 Line Adj Tb1(i).CREATION DATE
              := Cw_Oe_Price_Adjustments_Rec.CREATION_DATE;
End If;
If Cw Oe Price Adjustments Rec.CREATED BY Is Not Null Then
      1_Line_Adj_Tb1(i).CREATED_BY
               := Cw_Oe_Price_Adjustments_Rec.CREATED_BY;
Fnd If:
If Cw Oe Price Adjustments Rec.LAST UPDATE DATE Is Not Null Then
      1 Line Adj Tbl(i).LAST UPDATE DATE
            := Cw_Oe_Price_Adjustments_Rec.LAST_UPDATE_DATE;
Fnd If:
If Cw Oe Price Adjustments Rec.LAST UPDATED BY Is not Null Then
      1 Line Adj Tb1(i).LAST UPDATED BY
             := Cw Oe Price Adjustments Rec.LAST UPDATED BY;
End If;
If Cw_Oe_Price_Adjustments_Rec.LAST_UPDATE_LOGIN Is Not Null Then
      1 Line Adj Tbl(i).LAST UPDATE LOGIN
            := Cw Oe Price Adjustments Rec.LAST UPDATE LOGIN;
End If;
If Cw Oe Price Adjustments Rec.Operation Code = 'CREATE' Then
If Cw Oe Price Adjustments_Rec.Orig_Sys_Line_Ref Is Not Null Then
    1 Line Adj Tbl(i).line index
             := Cw Oe Price Adjustments Rec.Orig Sys Line Ref;
        End If;
    End If;
    End If;
i := i + 1;
End Loop;
CLOSE
          w_Oe_Price_Adjustments;
   Order Line Attributes
If w_Oe_Price_Adj_Attribs%ISOPEN Then
    CLOSE
              w Oe Price Adj Attribs;
End If;
OPEN
         w Oe Price Adj Attribs;
i := 1;
L00P
FETCH w Oe Price Adj Attribs
                                INTO
                                         Cw Oe Price Adj Attribs Rec;
EXIT WHEN w Oe Price Adj Attribs%NOTFOUND;
If Cw Oe Price Adj Attribs Rec.Orig Sys Line Ref Is Not Null Then
    1_Line_Price_Att_tb1(i) := OE_ORDER_PUB.G_MISS_LINE_PRICE_ATT_REC;
If Cw_Oe_Price_Adj_Attribs_Rec.PRICING_CONTEXT Is Not Null Then
      1_Line_Price_Att_tbl(i).PRICING_CONTEXT
            := Cw Oe Price Adj Attribs Rec.PRICING CONTEXT;
End if;
```

```
If Cw_Oe_Price_Adj_Attribs_Rec.PRICING_ATTRIBUTE1 Is Not Null Then
      1 Line Price Att tbl(i).PRICING ATTRIBUTE1
             := Cw Oe Price Adj Attribs Rec.PRICING ATTRIBUTE1;
End if;
If Cw_Oe_Price_Adj_Attribs_Rec.PRICING_ATTRIBUTE2 Is Not Null Then
      1 Line Price Att tbl(i).PRICING ATTRIBUTE2
             := Cw Oe Price Adj Attribs Rec.PRICING ATTRIBUTE2;
End if;
If Cw_Oe_Price_Adj_Attribs_Rec.PRICING_ATTRIBUTE3 Is Not Null Then
     l_Line_Price_Att_tbl(i).PRICING_ATTRIBUTE3
            := Cw_Oe_Price_Adj_Attribs_Rec.PRICING_ATTRIBUTE3;
End if;
If Cw Oe Price Adj Attribs Rec.PRICING ATTRIBUTE4 Is Not Null Then
      1_Line_Price_Att_tbl(i).PRICING_ATTRIBUTE4
            := Cw_Oe_Price_Adj_Attribs_Rec.PRICING_ATTRIBUTE4;
End if;
If Cw_Oe_Price_Adj_Attribs_Rec.PRICING_ATTRIBUTE5 Is Not Null Then
      1 Line Price Att tb1(i).PRICING ATTRIBUTE5
           := Cw_Oe_Price_Adj_Attribs_Rec.PRICING_ATTRIBUTE5;
End if;
If Cw Oe Price Adj Attribs Rec.PROGRAM APPLICATION ID Is Not Null Then
      l Line Price Att tbl(i).PROGRAM APPLICATION ID
             := Cw_Oe_Price_Adj_Attribs_Rec.PROGRAM_APPLICATION_ID;
End if;
If Cw Oe Price Adj Attribs Rec.PROGRAM ID Is Not Null Then
     l_Line_Price_Att_tbl(i).PROGRAM_ID
               := Cw_Oe_Price_Adj_Attribs_Rec.PROGRAM_ID;
Fnd if:
If Cw Oe Price Adj Attribs Rec.PROGRAM UPDATE DATE Is Not Null Then
      1_Line_Price_Att_tbl(i).PROGRAM_UPDATE_DATE
            := Cw_Oe_Price_Adj_Attribs_Rec.PROGRAM_UPDATE_DATE;
Fnd if:
If Cw Oe Price Adj Attribs Rec.REQUEST ID Is Not Null Then
      1 Line Price Att tbl(i).REQUEST ID
             := Cw Oe Price Adj Attribs Rec.REQUEST ID;
End if;
If Cw_0e_Price_Adj_Attribs_Rec.FLEX_TITLE Is Not Null Then
      1 Line Price Att tbl(i).FLEX TITLE
            := Cw Oe Price Adj Attribs Rec.FLEX TITLE;
End if;
If Cw_Oe_Price_Adj_Attribs_Rec.CREATION_DATE Is Not Null Then
      l Line Price Att tbl(i).CREATION DATE
             := Cw Oe Price Adj Attribs Rec.CREATION DATE;
End if;
If Cw_Oe_Price_Adj_Attribs_Rec.CREATED_BY Is Not Null Then
     1_Line_Price_Att_tbl(i).CREATED_BY
            := Cw_Oe_Price_Adj_Attribs_Rec.CREATED_BY;
End if;
If Cw_Oe_Price_Adj_Attribs_Rec.LAST_UPDATE_DATE Is Not Null Then
     1_Line_Price_Att_tbl(i).LAST_UPDATE_DATE
             := Cw Oe Price Adj Attribs Rec.LAST UPDATE DATE;
End if;
If Cw_Oe_Price_Adj_Attribs_Rec.LAST_UPDATED_BY Is Not Null Then
     1 Line Price Att tbl(i).LAST UPDATED BY
             := Cw Oe Price Adj Attribs Rec.LAST UPDATED BY;
End if;
If Cw Oe Price Adj Attribs Rec.LAST UPDATE LOGIN Is Not Null Then
      1_Line_Price_Att_tbl(i).LAST_UPDATE_LOGIN
            := Cw_Oe_Price_Adj_Attribs_Rec.LAST_UPDATE_LOGIN;
End if;
If Cw Oe Price Adj Attribs Rec.Operation Code= 'UPDATE' Or
  Cw_Oe_Price_Adj_Attribs_Rec.Operation_Code= 'DELETE' Then
If Cw_Oe_Price_Adj_Attribs_Rec.Orig_Sys_Line_Ref Is Not Null Then
      1_Line_Price_Att_tbl(i).Line_ID
            := Cw_Oe_Price_Adj_Attribs_Rec.Orig_Sys_Line_Ref;
End if;
End If;
```

```
If Cw_Oe_Price_Adj_Attribs_Rec.Operation_Code= 'CREATE' Then
If Cw Oe Price Adj Attribs Rec.Orig Sys Line Ref Is Not Null Then
      l Line Price Att tbl(i).Line Index
            := Cw_Oe_Price_Adj_Attribs_Rec.Orig_Sys_Line_Ref;
            End if;
        End If;
                  End If;
    i := i + 1;
End Loop;
CLOSE
          w_Oe_Price_Adj_Attribs;
  Order Line Sales Credits
If w_Oe_Sales_Credits%ISOPEN Then
    CLOSE
              w_Oe_Sales_Credits;
End If;
OPEN
         w_0e_Sales_Credits;
i := 1;
L00P
FETCH w_Oe_Sales_Credits
                            INTO
                                     Cw_Oe_Sales_Credits_Rec;
EXIT WHEN w Oe Sales Credits%NOTFOUND;
If Cw Oe Sales Credits Rec.Orig Sys Line Ref Is Not Null Then
    1_Line_Scredit_tb1(i) := OE_ORDER_PUB.G_MISS_LINE_SCREDIT_REC;
If Cw Oe Sales Credits Rec.Operation Code = 'CREATE' Then
If Cw_Oe_Sales_Credits_Rec.Orig_Sys_Line_Ref Is Not Null Then
      1_Line_Scredit_tbl(i).Line_Index
            := Cw_Oe_Sales_Credits_Rec.Orig_Sys_Line_Ref;
End If;
End If;
If Cw Oe Sales Credits Rec.SALESREP ID Is Not Null Then
      l_Line_Scredit_tbl(i).SALESREP_ID
            := Cw_Oe_Sales_Credits_Rec.SALESREP_ID;
If Cw Oe Sales Credits Rec.PERCENT Is Not Null Then
      1_Line_Scredit_tbl(i).PERCENT
               := Cw_Oe_Sales_Credits_Rec.PERCENT;
End If;
If Cw Oe Sales Credits Rec.Operation Code != 'CREATE' Then
If Cw Oe_Sales_Credits_Rec.Orig_Sys_Line_Ref Is Not Null Then
      l Line Scredit tbl(i).LINE ID
            := Cw_Oe_Sales_Credits_Rec.Orig_Sys_Line_Ref;
End If;
End If;
If Cw Oe Sales Credits Rec.CONTEXT Is Not Null Then
      1_Line_Scredit_tbl(i).CONTEXT
            := Cw_Oe_Sales_Credits_Rec.CONTEXT;
End If;
If Cw_Oe_Sales_Credits_Rec.ATTRIBUTE1 Is Not Null Then
      1_Line_Scredit_tbl(i).ATTRIBUTE1
        := Cw_Oe_Sales_Credits_Rec.ATTRIBUTE1;
End If;
If Cw_Oe_Sales_Credits_Rec.ATTRIBUTE2 Is Not Null Then
      1 Line Scredit tbl(i).ATTRIBUTE2
            := Cw_Oe_Sales_Credits_Rec.ATTRIBUTE2;
End If;
If Cw Oe Sales Credits Rec.ATTRIBUTE3 Is Not Null Then
      1_Line_Scredit_tbl(i).ATTRIBUTE3
            := Cw_Oe_Sales_Credits_Rec.ATTRIBUTE3;
End If;
If Cw Oe Sales Credits Rec.ATTRIBUTE4 Is Not Null Then
      1 Line Scredit tbl(i).ATTRIBUTE4
             := Cw_Oe_Sales_Credits_Rec.ATTRIBUTE4;
End If;
If Cw Oe Sales Credits Rec.ATTRIBUTE5 Is Not Null Then
      l Line Scredit tbl(i).ATTRIBUTE5
            := Cw Oe Sales Credits Rec.ATTRIBUTE5;
```

```
End If:
If Cw Oe Sales Credits Rec.ORIG SYS CREDIT REF Is Not Null Then
      1 Line Scredit tb1(i).ORIG SYS CREDIT REF
            := Cw_Oe_Sales_Credits_Rec.ORIG_SYS_CREDIT_REF;
End If;
If Cw_Oe_Sales_Credits_Rec.SALES CREDIT TYPE ID Is Not Null Then
      1 Line Scredit tbl(i).SALES CREDIT TYPE ID
               := Cw Oe Sales Credits Rec.SALES CREDIT TYPE ID;
End If;
If Cw_Oe_Sales_Credits_Rec.CREATION_DATE Is Not Null Then
      1 Line Scredit tbl(i).CREATION DATE
            := Cw_Oe_Sales_Credits_Rec.CREATION_DATE;
End If;
If Cw_Oe_Sales_Credits_Rec.CREATED_BY Is Not Null Then
      1_Line_Scredit_tbl(i).CREATED BY
             := Cw_Oe_Sales_Credits_Rec.CREATED_BY;
End If;
If Cw Oe Sales Credits Rec.LAST UPDATE DATE Is Not Null Then
      1_Line_Scredit_tb1(i).LAST_UPDATE_DATE
            := Cw_Oe_Sales_Credits_Rec.LAST_UPDATE_DATE;
End If;
If Cw Oe Sales Credits Rec.LAST UPDATED BY Is Not Null Then
      1_Line_Scredit_tbl(i).LAST_UPDATED BY
               := Cw Oe Sales Credits Rec.LAST UPDATED BY;
If Cw_Oe_Sales_Credits_Rec.LAST_UPDATE_LOGIN Is Not Null Then
      l_Line_Scredit_tbl(i).LAST_UPDATE_LOGIN
            := Cw Oe Sales Credits Rec.LAST UPDATE LOGIN;
End If;
End If;
i := i + 1;
End Loop;
CLOSE
          w Oe Sales Credits;
  Order Line Lot Serial Number
If w_Oe_Lot_Serial_Numbers%ISOPEN Then
    CLOSE
              w Oe Lot Serial Numbers;
End If;
OPEN
         w Oe Lot Serial Numbers;
i := 1;
L00P
FETCH w Oe Lot Serial Numbers
                                          Cw Oe Lot Serial Numbers Rec;
EXIT WHEN w Oe Lot Serial Numbers%NOTFOUND;
If Cw Oe Lot Serial Numbers Rec.Orig Sys Line Ref Is Not Null Then
    1_Lot_Serial_tbl(i) := OE_ORDER_PUB.G_MISS_LOT_SERIAL_REC;
If Cw Oe_Lot_Serial_Numbers_Rec.Orig_Sys_Line_Ref Is Not Null Then
    1 Lot Serial tbl(i).LINE ID
    := Cw Oe Lot Serial Numbers Rec.Orig Sys Line Ref;
End If;
If Cw Oe Lot Serial Numbers Rec.Orig Sys Line Ref Is Not Null Then
    1 Lot Serial tbl(i).Line Index
            := Cw Oe Lot Serial Numbers Rec.Orig Sys Line Ref;
End If:
If Cw Oe Lot Serial Numbers Rec.LOT NUMBER Is Not Null Then
    1 Lot Serial tbl(i).LOT NUMBER
                   := Cw Oe Lot Serial Numbers Rec.LOT NUMBER;
End If;
If Cw_Oe_Lot_Serial_Numbers_Rec.FROM_SERIAL_NUMBER Is Not Null Then
    1 Lot Serial tbl(i).FROM SERIAL NUMBER
             := Cw Oe Lot Serial Numbers Rec.FROM SERIAL NUMBER;
End If;
```

```
If Cw Oe Lot Serial Numbers Rec.TO SERIAL NUMBER Is Not Null Then
    1 Lot Serial tbl(i).TO SERIAL NUMBER
           := Cw Oe Lot Serial Numbers Rec.TO SERIAL NUMBER;
End If;
If Cw Oe Lot Serial Numbers Rec.QUANTITY Is Not Null Then
    1_Lot_Serial tbl(i).QUANTITY
            := Cw Oe Lot Serial Numbers Rec.QUANTITY;
End If;
If Cw_Oe_Lot_Serial_Numbers_Rec.CONTEXT Is Not Null Then
    1_Lot_Serial_tbl(i).CONTEXT
            := Cw_Oe_Lot_Serial_Numbers Rec.CONTEXT;
End If;
If Cw Oe Lot Serial Numbers Rec.ATTRIBUTE1 Is Not Null Then
    l_Lot_Serial_tbl(i).ATTRIBUTE1
            := Cw_Oe_Lot_Serial_Numbers_Rec.ATTRIBUTE1;
End If;
If Cw Oe Lot Serial Numbers Rec.ATTRIBUTE2 Is Not Null Then
    1 Lot Serial tbl(i).ATTRIBUTE2
            := Cw_Oe_Lot_Serial_Numbers_Rec.ATTRIBUTE2;
End If;
If Cw Oe Lot Serial Numbers Rec.ATTRIBUTE3 Is Not Null Then
    1 Lot Serial tbl(i).ATTRIBUTE3
            := Cw_Oe_Lot_Serial_Numbers_Rec.ATTRIBUTE3;
End If;
If Cw Oe Lot Serial Numbers Rec.ATTRIBUTE4 Is Not Null Then
    l_Lot_Serial_tbl(i).ATTRIBUTE4
            := Cw_Oe_Lot_Serial_Numbers_Rec.ATTRIBUTE4;
End If:
If Cw_Oe_Lot_Serial_Numbers Rec.ATTRIBUTE5 Is Not Null Then
    l_Lot_Serial_tbl(i).ATTRIBUTE5
            := Cw_Oe_Lot_Serial_Numbers_Rec.ATTRIBUTE5;
Fnd If:
If Cw Oe Lot Serial Numbers_Rec.ORIG_SYS_LOTSERIAL_REF
    Is Not Null Then
    1_Lot_Serial_tbl(i).ORIG_SYS_LOTSERIAL_REF
            := Cw_Oe_Lot_Serial_Numbers_Rec.ORIG_SYS_LOTSERIAL_REF;
If Cw Oe Lot Serial Numbers Rec.CREATION DATE Is Not Null Then
    1 Lot Serial tbl(i).CREATION DATE
            := Cw_Oe_Lot_Serial_Numbers_Rec.CREATION DATE;
If Cw Oe Lot Serial Numbers Rec.CREATED BY Is Not Null Then
    1 Lot Serial tbl(i).CREATED BY
            := Cw Oe Lot Serial Numbers Rec.CREATED BY;
End If;
If Cw Oe Lot Serial Numbers Rec.LAST UPDATE DATE Is Not Null Then
    1 Lot Serial tbl(i).LAST UPDATE DATE
            := Cw_Oe_Lot_Serial_Numbers_Rec.LAST_UPDATE_DATE;
End If;
If Cw Oe Lot Serial Numbers Rec.LAST UPDATED BY Is Not Null Then
    1_Lot_Serial_tbl(i).LAST_UPDATED_BY
            := Cw_Oe_Lot_Serial_Numbers_Rec.LAST_UPDATED_BY;
End If;
If Cw Oe Lot Serial Numbers Rec.LAST UPDATE LOGIN Is Not Null Then
    1_Lot_Serial_tbl(i).LAST_UPDATE_LOGIN
               := Cw Oe Lot Serial Numbers Rec.LAST UPDATE LOGIN;
End If;
If Cw_Oe_Lot_Serial_Numbers_Rec.OPERATION_CODE Is Not Null Then
    1_Lot_Serial_tbl(i).OPERATION
            := Cw_Oe_Lot_Serial_Numbers_Rec.OPERATION CODE;
        End If;
         End If;
    i := i + 1;
End Loop;
CLOSE
          w Oe Lot Serial Numbers;
```

```
fnd global.apps initialize (0, 21623, NULL);
OE_ORDER_PUB.process_order (
            p api version number => 1.0,
            p init msg list => l init msg list,
            p return values => 1 return values,
            p action commit => l_action_commit,
            x_return_status => 1_return_status,
            p header rec => 1 header rec,
            p old header rec => 1 old header rec,
            p_header_val_rec => l_header_val_rec,
            p_old_header_val_rec => l_old_header_val_rec,
            p Header Adj tbl => l header adj tbl,
            p_old_Header_Adj_tbl => l_old_header_adj tbl,
            p_Header_Adj_val_tbl => l_header_adj_val_tbl,
            p_old_Header_Adj_val_tbl => l_old_header_adj_val_tbl,
            p_Header_price_Att_tbl => l_header_price_att_tbl,
            p_old_Header_Price_Att_tbl => l_old_header_price_att_tbl,
                                   => 1 header adj att tbl,
            p Header Adj Att tbl
            p old Header_Adj_Att_tbl => l_old_header_adj_att_tbl,
            p Header Adj Assoc tbl => 1 header adj assoc tbl,
            p_old_Header_Adj_Assoc_tbl => l_old_header_adj_assoc_tbl,
                                   => l_header_scredit_tbl,
            p Header Scredit tbl
            p_old_Header_Scredit_tbl => l_old_header_scredit_tbl,
            p_Header_Scredit_val_tbl => l_header_scredit_val_tbl,
            p old Header Scredit val tbl => 1 old header scredit val tbl,
                                       => 1_line_tbl,
            p_line_tbl
            p old line tbl
                                      => l old_line_tbl,
            p_line_val_tbl
                                     => 1 line val tbl,
                                   => l old_line_val_tbl,
            p_old_line_val_tbl
                                  => l line_adj_tbl,
            p Line Adj tbl
            p old Line Adj tbl
                                 => l old_line_adj_tbl,
            p_Line_Adj_val_tbl
                                => l_line_adj_val_tbl,
            p_old_Line_Adj_val_tbl => l_old_line_adj_val_tbl,
            p Line price Att tbl => 1 line price att tbl,
            p_old_Line_Price_Att_tbl => l_old_line_price_att_tbl,
                                   \Rightarrow 1 line adj att tbl,
            p Line Adj Att tbl
            p_old_Line_Adj_Att_tbl => l_old line adj att tbl,
            p Line Adj Assoc tbl => 1 line adj assoc tbl,
            p_old_Line_Adj_Assoc_tbl => l_old_line_adj assoc tbl,
                                  => 1 line scredit tbl,
            p Line Scredit tbl
            p_old_Line_Scredit_tbl => l_old_line_scredit_tbl,
            p_Line_Scredit_val_tbl => l_line_scredit_val_tbl,
            p_old_Line_Scredit_val_tbl => l_old_line_scredit_val_tbl,
            p_Lot_Serial_tbl
                                     => 1 lot serial tbl,
            p old Lot Serial tbl
                                   => 1 old lot serial tbl,
            p_Lot_Serial_val_tbl => l_lot_serial_val_tbl,
            p old Lot Serial val tbl => l old lot serial val tbl,
                                        => 1 header rec,
            x header rec
            x_header_val_rec
                                       => 1 header val rec,
                                     => l header_adj_tbl,
            x_Header_Adj_tbl
                                   => l header_adj_val_tbl,
            x_Header_Adj_val_tbl
            x_Header_price_Att_tbl => l_header_price_att tbl,
            x Header Adj Att tbl => l header adj att tbl,
            x Header Adj Assoc tbl => 1 header adj assoc tbl,
            x_Header_Scredit_tbl => l_header_scredit_tbl,
            x Header Scredit val tbl => 1 header scredit val tbl,
                                   => 1 line tbl,
            x line tbl
                                  \Rightarrow 1 line val_tbl,
            x line val tbl
                               => l_line_adj_tbl,
            x_Line_Adj_tbl
            x_Line_Adj_val_tbl => l_line_adj_val_tbl,
            x_Line_price_Att_tbl => l_line_price_att_tbl,
            x_Line_Adj_Att_tbl => l_line_adj_att_tbl ,
x_Line_Adj_Assoc_tbl => l_line_adj_assoc_tbl,
```

```
x_Line_Scredit_tbl => l_line_scredit_tbl,
                    x Line Scredit val tbl => 1 line scredit val tbl,
                    x Lot Serial tbl
                                              => 1 lot serial tbl,
                                            => l_lot_serial_val_tbl,
                    x_Lot_Serial_val_tbl
                    x_action_request_tbl => l_action_request_tbl);
        if 1 msg count > 0 then
        for 1 index in 1..1 msg count loop
        1_msg_data
        := oe_msg_pub.get(p_msg_index => l_index, p_encoded => 'F');
                 insert into CW_Oe Api_Errors values ('Order Number - ' ||
            Cw_Oe_Order_Headers_All_Rec.Order_Number
               || ' - ' || 1_msg_data);
        end loop;
        end if;
             DBMS_OUTPUT.PUT_LINE(1_msg_data);
             DBMS OUTPUT.PUT_LINE(x_msg_data);
        DBMS_OUTPUT.PUT_LINE(x_return_status);
If l_return_status = 'S' Then
        delete from CW Oe Api Errors;
        Commit;
        DBMS OUTPUT.PUT LINE('Delete Processed Record');
        Delete Processed Record(pOrder Number);
        If l_return_status = 'E' Then
            insert into CW_Oe_Api_Errors values (1_msg_data);
            DBMS OUTPUT.PUT LINE('Error');
        End If;
        If 1 return status = 'U' Then
            DBMS OUTPUT.PUT LINE('UnExpected Error');
        End If;
      END Loop;
      CLOSE w_Oe_Order_Headers_All;
Show errors;
```

### CW DEL PROCESSED ORDER

END;

```
Create Or Replace Procedure Delete_Processed_Record (POrder_Number Number)
BEGIN
        Delete
        From Oe_Headers_Iface_All
                      0rig_Sys_Document_Ref=pOrder_Number;
        Where
        Delete
                     Oe_Price_Adjs_Iface_all
        From
        Where
                      Orig_Sys_Document_Ref=pOrder_Number;
        Delete
                     0e_Price_Atts_Iface_All
                      {\tt Orig\_Sys\_Document\_Ref=pOrder\_Number;}
        Where
        Delete
        From
                     0e_Lines_Iface_All
        Where
                      Orig Sys Document Ref=pOrder Number;
        Delete
        From
                     Oe_LotSerials_Iface_All
                      Orig_Sys_Document_Ref=pOrder_Number;
        Where
        Delete
                     Oe Credits Iface All
        From
        Where
                      Orig Sys Document Ref=pOrder Number;
```

Commit; END; / show errors;

# Appendix E. Support for null and blank values

This appendix details different pass and fail scenarios where the key value in a business object is blank or null. This appendix also contains the functional changes required for blank or null business object values.

### Pass and fail scenarios

If a key value in a business object is blank or has a null value in the database, then build the where clause with the " is null" type instead of the "=" operator type.

IBM recommends that business objects have at least one key attribute that does not have a blank value.

The following scenario is a parent object with one key that has a null value. This scenario fails under these conditions.

Table 20. Customer

Attribute	Туре	
cid	Integer (Key)	
name	String	
comments	String	

The following scenario is a parent object with two keys and one key has a null value. This scenario passes under these conditions.

Table 21. Customer

Attribute	Type	
cid	Integer (Key)	
name	String	
comments	String	

In scenario two, build the retrieve query by selecting cid, name, and comments from customer, where cid=1000 and name is set to null.

The following scenario is a parent object with one child object in a container object with a foreign key reference. This scenario fails under these conditions.

Table 22. Customer

Attribute	Type	
cid	Integer (Key)	
name	String (Key)	
comments	String	
Address	Address	
Aid	Integer (Key) ASI:FK=cid	
Acity	String	

© Copyright IBM Corp. 2004 265

Table 22. Customer (continued)

Attribute	Туре
Azip	String

If cid contains a null value, then build the retrieve query by selecting Aid, Acity, and Azip from address. Set the value of Aid to null.

The following scenario is a parent object with one child object in a container object with two key references. This scenario passes under these conditions.

Table 23. Customer

Attribute	Type		
cid	Integer (Key)		
name	String		
comments	String		
Address	Address		
Aid	Integer (Key) ASI:FK=cid		
Acity	String (Key) ASI:FK=name		
Azip	String		

If name has a null value, then build the Retrieve query by selecting Aid, Acity, and Azip from address, where Aid=Cid and Acity has a null value.

### **Functionality**

If the connector encounters a blank value on a key, it then compares that value with the UseNull value in the attribute. If the value is true, then the connector adds null value to the query. This affects the following verb operations:

- Retrieve
- RetrieveBy Content
- Update
- Delete

#### **Notices**

IBM may not offer the products, services, or features discussed in this document in all countries. Consult your local IBM representative for information on the products and services currently available in your area. Any reference to an IBM product, program, or service is not intended to state or imply that only that IBM product, program, or service may be used. Any functionally equivalent product, program, or service that does not infringe any IBM intellectual property right may be used instead. However, it is the user's responsibility to evaluate and verify the operation of any non-IBM product, program, or service.

IBM may have patents or pending patent applications covering subject matter described in this document. The furnishing of this document does not give you any license to these patents. You can send license inquiries, in writing, to:

IBM Director of Licensing IBM Corporation North Castle Drive Armonk, NY 10504-1785 U.S.A.

The following paragraph does not apply to the United Kingdom or any other country where such provisions are inconsistent with local law:

INTERNATIONAL BUSINESS MACHINES CORPORATION PROVIDES THIS PUBLICATION "AS IS" WITHOUT WARRANTY OF ANY KIND, EITHER EXPRESS OR IMPLIED, INCLUDING, BUT NOT LIMITED TO, THE IMPLIED WARRANTIES OF NON-INFRINGEMENT, MERCHANTABILITY OR FITNESS FOR A PARTICULAR PURPOSE. Some states do not allow disclaimer of express or implied warranties in certain transactions, therefore, this statement may not apply to you.

This information could include technical inaccuracies or typographical errors. Changes are periodically made to the information herein; these changes will be incorporated in new editions of the publication. IBM may make improvements and/or changes in the product(s) and/or program(s) described in this publication at any time without notice.

Any references in this information to non-IBM Web sites are provided for convenience only and do not in any manner serve as an endorsement of those Web sites. The materials at those Web sites are not part of the materials for this IBM product and use of those Web sites is at your own risk.

IBM may use or distribute any of the information you supply in any way it believes appropriate without incurring any obligation to you.

Licensees of this program who wish to have information about it for the purpose of enabling: (i) the exchange of information between independently created programs and other programs (including this one) and (ii) the mutual use of the information which has been exchanged, should contact:

IBM Burlingame Laboratory Director IBM Burlingame Laboratory 577 Airport Blvd., Suite 800

© Copyright IBM Corp. 2004 267

Burlingame, CA 94010 U.S.A

Such information may be available, subject to appropriate terms and conditions, including in some cases, payment of a fee.

The licensed program described in this document and all licensed material available for it are provided by IBM under terms of the IBM Customer Agreement, IBM International Program License Agreement, or any equivalent agreement between us.

Any performance data contained herein was determined in a controlled environment. Therefore, the results obtained in other operating environments may vary significantly. Some measurements may have been made on development-level systems and there is no guarantee that these measurements will be the same on generally available systems. Furthermore, some measurement may have been estimated through extrapolation. Actual results may vary. Users of this document should verify the applicable data for their specific environment.

Information concerning non-IBM products was obtained from the suppliers of those products, their published announcements or other publicly available sources. IBM has not necessarily tested those products and cannot confirm the accuracy of performance, compatibility or any other claims related to non-IBM products. Questions on the capabilities of non-IBM products should be addressed to the suppliers of those products.

This information may contain examples of data and reports used in daily business operations. To illustrate them as completely as possible, the examples may include the names of individuals, companies, brands, and products. All of these names are fictitious and any similarity to the names and addresses used by an actual business enterprise is entirely coincidental.

All statements regarding IBM's future direction or intent are subject to change or withdrawal without notice, and represent goals and objectives only.

## **Programming interface information**

Programming interface information, if provided, is intended to help you create application software using this program.

General-use programming interfaces allow you to write application software that obtain the services of this program's tools.

However, this information may also contain diagnosis, modification, and tuning information. Diagnosis, modification and tuning information is provided to help you debug your application software.

**Warning:** Do not use this diagnosis, modification, and tuning information as a programming interface because it is subject to change.

#### Trademarks and service marks

The following terms are trademarks or registered trademarks of International Business Machines Corporation in the United States or other countries, or both: IBM
the IBM logo
AIX
CrossWorlds
DB2
DB2 Universal Database
Domino
Lotus
Lotus Notes
MQIntegrator
MQSeries
Tivoli
WebSphere

Microsoft, Windows, Windows NT, and the Windows logo are trademarks of Microsoft Corporation in the United States, other countries, or both.

MMX, Pentium, and ProShare are trademarks or registered trademarks of Intel Corporation in the United States, other countries, or both.

Java and all Java-based trademarks are trademarks of Sun Microsystems, Inc. in the United States, other countries, or both.

Other company, product or service names may be trademarks or service marks of others.

System Manager includes software developed by the Eclipse Project (http://www.eclipse.org).



IBM WebSphere Business Integration Server Express Plus V4.3.1.

# IBM

Printed in USA